

THE FINAL IDP /BUDGET - 2024/2025

FOR FETAKGOMO TUBATSE LOCAL MUNICIPALITY

VISION: "A DEVELOPED PLATINUM CITY FOR A SUSTAINABLE HUMAN SETTLEMENT"

RESOLUTION: SC 61/2024

30 MAY 2024

TABLE OF CONTENTS

FORE	WOR	D BY THE MAYOR	1
CHAF	PTER 1	: INTRODUCTION AND BACKGROUND	4
1.1.	INTE	RODUCTION	4
1.2.	BAC	KGROUND	4
1.3.	LEGI	SLATIVE CONTEXT	5
1.4.	THE	SCOPE OF THE INTEGRATED DEVELOPMENT PLAN (IDP)	8
1.4	4.1.	Phases And Activities Of The Idp /Budget/Pms Process Plan	9
1.4	4.2.	Municipal Planning and Reporting Cycle	9
1.5.	IDP .	ASSESSMENT BY COGHSTA	13
1.8	5.1.	Performance Management Systems	13
1.5	5.2.	Fetakgomo Tubatse Key Performance Areas	14
	Prima	ary Outcomes:	14
	Key C	Sovernance Priorities	15
CHA	PTER 2	STATE OF THE MUNICIPALITY	21
2.1.	SITU	JATIONAL ANALYSIS	21
2.2.	LOC	ATION	21
2.2	2.1.	National	21
2.2	2.2.	District/Regional	21
2.2	2.3.	Local	21
2.2	2.4.	Vision and Mission:	22
2.3.	POL	ITICAL SEGMENT	23
2.3	3.1.	Administrative Component	24
2.3	3.2.	Municipal Transformation and Organisational Development	24
2.3	3.3.	The Community	25
2.4.	DEN	1OGRAPHICS	27
2.4	4.1.	Gender and Age:	27
2.4	4.2.	Income Distribution	
2.4	4.3.	Education	
2.5.	SPA	TIAL RATIONALE	
2.5	5.1.	Strategic Vision and Objectives	33
	Spatia	al Vision	33

Objec	tives	33
2.5.2.	Growth Points, Settlement Distribution, and Movement Network	34
Move	ment Network	34
Grow	th Points	34
Node	s	34
2.5.3.	Settlement Distribution	38
2.5.4.	Summary of Key Spatial Challenges and Interventions	43
2.5.5.	Land Claims and Land Ownership	44
Land	Claims:	45
Land	Availability	46
Land	Invasions	47
Areas	With Land Invasion In Fetakgomo Tubatse Local Municipality	47
Ratio	nale behind land invasions	48
2.5.6.	Housing Types	49
2.5.7.	Housing Backlogs	50
2.5.8.	Biodiversity	53
Rivers	S	54
Dams	S	55
Wetla	ınds	55
Hydro	ology	55
Clima	te	56
Rainfa	all	57
Air Qu	uality	58
Surfa	ce pollution	58
2.6. ECO	NOMY ANALYSIS (LOCAL ECONOMIC DEVELOPMENT)	61
2.6.1.	Context	61
2.6.2.	Population Profile	61
Popul	ation growth	61
Popul	ation Structure	63
Popul	ation Groups and Language	64
2.6.3.	Households	65
2.6.4.	Education	65
2.6.5.	Poverty and Income	67
Avera	ge household income	67
House	ehold Expenditure	67
2.6.6.	Access to Basic Services	68
Enero	y Access	68

Acce	ss to Water	69
Acce	ss to Sanitation	70
Acce	ss to Refuse Removal	71
2.6.7.	Employment Opportunities	73
Labo	ur Force Participation rate	73
Uner	nployment rate and labour absorption rate	73
2.6.8.	Land Use and Management	74
2.6.9.	Economy	75
Gros	s Domestic Product (GDP)	76
Gros	s value added (GVA)	77
Fixed	d Capital formation	81
Minir	ng	83
	ism	
Herit	age sites in FTLM	87
2.6.10.	Fetakgomo Tubatse Special Economic Zone (SEZ)	94
Prog	ress on FTSEZ	95
2.6.11.	SWOT Analysis	97
SWC	OT Analysis	97
Econ	omic sectors SWOT Analysis	98
Minir	ng sector SWOT Analysis	99
Agric	cultural Sector SWOT Analysis	100
Envii	onmental Sector SWOT Analysis	101
GAP	Analysis of the FTLM Economy	102
2.7. FIN	ANCIAL VIABILITY	103
2.7.1.	Grants received by Fetakgomo Tubatse Local Municipality (FTLM)	105
2.7.2.	Liquidity ratio	108
2.7.3.	Cost Coverage	108
2.7.4.	Current Financial Position and Sustainability	108
2.7.5.	Audit Action Plan and Audit Outcome Verification	109
2.7.6.	Revenue Sources and Management	110
2.8. Bas	ic Service Delivery and Infrastructure	114
2.8.1.	Infrastructure And Services	114
2.8.2.	Power and Electricity	114
2.8.3.	Water and Sanitation	122
2.8.4.	Water Challenges or Backlog	124
2.8.5.	Roads and Storm Water	129
29 (0)	MMUNITY DEVELOPMENT	142

2.9.1.	Waste and Environmental Management Services	142
Wast	e Management	142
2.9.2.	Environmental Management	147
Clima	te Change and Adaptation	147
Biodiv	ersity	148
Disas	ter and Risk management	148
2.9.3.	Social Facilities	150
Educa	ation	150
Libraı	y Services	152
Healt	h	154
Socia	l Grants beneficiaries 2023	158
Safet	y and security	159
Comr	nunity Halls	160
Sport	s Facilities	162
Traffi	c Law Enforcement and Licensing Services	163
Recre	eational Parks, Cemeteries and Crematoria	165
2.10. M	unicipal Transformation and Organisation Development	167
2.10.1.	Organizational Structure, Job descriptions and Job Evaluation	168
2.10.2.	Institutional Analysis	186
Fetak	gomo Tubatse Local Municipality (Ftlm) Powers and Functions:	186
Skills	Profile and Needs for Both Councillors And Officials	187
2.11. G	ood Governance and Public Participation	192
2.11.1.	Stakeholder Relation Analysis	192
2.11.2.	Customer Care	194
2.11.3.	Public Participation	194
2.11.4.	Fraud and Corruption	194
2.11.5.	Internal Audit	195
Types	s of audits	195
Ad ho	oc Assignments	196
2.11.6.	Audit and Performance Committee	198
2.11.7.	Audit Opinions	200
2.11.8.	Material irregularities Committee	201
2.11.9.	Financial Misconduct board	202
2.11.10	Skills Development	203
2.11.11	Labour Relations	204
2.11.12	Occupational Health and Safety and Employee Assistance Programmes	204
2 11 13	Performance Management System	204

2.11.14.	Employment Equity	204
2.11.15.	Corporate Administration	205
2.11.16.	Facilities Management	205
2.11.17.	Fleet Management	205
2.11.18.	Legal Services	206
2.11.19.	Information and Communication Technology	206
2.11.20.	Communication	208
2.12. KP	PA SYNTHESIS:	209
2.13. CC	DMMUNITY NEED ANALYSIS	236
CHAPTER 3	: STRATEGIC INTENT	267
3.1. Intro	oduction	267
3.2 The Stra	ategic Approach	267
3.2.1.	The Vision	268
3.2.2.	The Mission	268
3.2.3.	The Values	268
3.2.4.	The Strategy	269
3.2.5.	Municipal Swot Analysis	272
CHAPTER 4	: PROJECT PHASE	293
KPA1. Spat	ial Rationale	294
PA2: Munio	cipal Transformation And Institutional Development:	304
KPA3: Infra	structure Development and Basic Services Delivery	314
4.1. Proj	ects By Sector Departments	321
4.1.	Priority Electrification Projects For Fund Raising	322
4.2.	Mobilisation and Raising of Additional Funds for Stalled Projects	323
4.2.2.	Catalytic projects for BFI fundraising	324
4 LOCAL EC	ONOMIC DEVELOPMENT & TOURISM OBJECTIVES:	325
KPA 5 :Fina	ncial Viability	334
KPA6 Good	Governance and Public Participation:	340
SLP PROJEC	CTS BY MINING HOUSES	371
SEKHU	KHUNE DISTRICT MUNICIPALITY PROJECTS	387
	C SERVICE DELIVERY AND INFRASTRUCTURE DEVELOPMENT	

FOREWORD BY THE MAYOR

The Fetakgomo Tubatse Local Municipality has adopted Vision 2043 City development strategy with an objective of transforming the municipality into a City. Besides transforming the area into a city, the underlying objectives are to fight the triple challenges of unemployment, poverty and social inequality. The vision of developing a city must find an expression in the Municipal planning through Integrated Development Plans.

The Municipal Council has adopted the 2024/2025 IDP and budget with much emphasis on infrastructure development.



The vision of becoming a city cannot be realised if we do not invest much in infrastructural development. We are proud to report that the Municipality has started in putting much emphasis on the development of infrastructure. We would like to thank SANRAL, RAL and our social partners for implementing infrastructural projects that have changed the complex of our Municipality.

We have seen the upgrading of R37 from Burgersfort to Ga Mathipa into four lanes. The upgraded road has reduced the travel time from the affected villages and the number of accidents that were experienced before. We are waiting in anticipation further upgrading of the road towards Polokwane which will stimulate the local economy. SANRAL has also upgraded R555 towards De Hoop dam. On the same breath much progress has been registered on the construction of new Steelpoort river bridge which is joint venture between Road Agency Limpopo and the Mines. The old bridge has been a nightmare to motorists because of the traffic jam at the junction during peak hours.

In the 2023/2024 financial year, the Municipality made a commitment to construct the following roads especially in rural areas. The objective of investing in rural roads is to improve mobility and grow the local economy.

- ✓ Magakala internal roads
- ✓ Mashung access roads
- √ Ga -Manoke internal roads
- ✓ Completion of Debeila to Mohlaletsi road

After the completion of these roads, a wider network of improved roads will connect to the main Provincial and National roads in our Municipality. We are hopeful that the construction of the roads will be completed before the end of 2023/2024 financial year.

Fetakgomo Tubatse Municipality is having a huge backlog in the provision of electricity. The Municipality is still confronted with challenges relating to capacity constrains which is making it challenging to connect many households. In the 2023/24 financial year, the following areas were prioritised for the electrification of more than 5000 households.

- ✓ Leboeng
- ✓ Phiring
- √ Ga Selepe
- ✓ Magaba park
- ✓ Mandela East and West
- ✓ Taung
- ✓ Burgersfort extension 54, 58, 71 and 78

We have engaged the Department of Minerals and energy resources and Eskom to intervene in energising some of the areas completed. The energisation of these areas will see a huge reduction in the number of households without electricity.

We are proud that the Municipal Council has approved a record-breaking budget of R1,2 billion for the 2024/2025 financial year. This is a significant growth from the previous financial year. The approved budget is fully funded and will be utilised to expedite the provision of basic services to our communities. The Municipality will continue to improve rural accessibility and mobility by focusing on rural roads especially roads leading to Meshate. We want to bring respect and dignity to our Magoshi as they are playing a pivotal role in our community development.

We want to take this opportunity to thank our rate payers for ensuring that the Municipality remain afloat in meeting their commitment. We are still appealing for those with outstanding debts to make arrangements with our Revenue section to settle the accounts. We extend our gratitude to the Mining houses who are continuously paying their accounts and that has assisted the Municipality to increase our revenue collection to an average of 80% on quarterly basis.

In the 2023/2024 State of the Local Municipal Address, we announced a poverty relief programme called Setshaba se tla buna where 500 opportunities were to be made available to young people. We can report that 150 of the cohorts have started with the in-service training and the rest of the 350 intakes will start work in no time. The objective of the programme is to give experiential learning to the graduates and to reduce unemployment amongst the youth.

We welcome the partnership that the Municipality has entered into with the Department of Environment, Forestry and Fisheries where 700 young people have been recruited into an 18-month programme. This programme is assisting the Municipality to mitigate the effects of climate change in the environment. The recruits have been deployed in all the 39 wards and are busy cleaning our streets and fighting illegal dumping. The Municipality will engage other sectors to implement such programme to reduce the effects of unemployment and poverty.

Our vision of building a city has begun where the Municipality acquired land parcels for development purposes. The laying out of infrastructure for water and sewer has begun at Mashifane park extension 1 and 2 and will be followed by the selling of sites for business and residential purposes.

Fetakgomo Tubatse Municipality `A city in motion`.

I THANK YOU.

CLLR. MAILA E E

Acronyms/Abbreviations

Acronyms/Abbr Abbreviations	Explanation
AIDS	Acquired Immune Deficiency Syndrome
ANC	Antenatal Care
B2B	Back to Basics
CDWs	Community Development Workers
	·
DBSA	Development Bank of Southern Africa
DDPF	District Development Planning Forum
COGHSTA	Department of Co-operative Governance, Human Settlement and Traditional Affairs (COGHSTA)(Limpopo)
DoA	Department of Agriculture
DMRE	Department of Mineral and Energy
DRM	Disaster Risk Management
DWS	Department of Water and Sanitation
FBE	Free Basic Electricity
FBW	Free Basic Water
FTLM	Fetakgomo Tubatse Local Municipality
GIS	Geographic Information System
GGP	Gross Geographical Product
HIV	Human Immunodeficiency Virus
ICT	Information and Communication Technology
IDP	Integrated Development Plan
IDT	Independent Development Trust
IGR	Intergovernmental Relation
KPA	Key Performance Area
LEDT	Local Economic Development and Tourism
LFPR	Labour Force Participation Rate
LGDP	Limpopo Growth and Development Plan
LUMS	Land Use Management Scheme
MFMA	Municipal Finance Management Act
MSA	Municipal Systems Act
Mscoa	Municipal Regulations on Standard Chart of Accounts
LDP	Limpopo Development Plan
OTP	Office of the Premier
PDPF	Provincial Development Planning Forum
PHC	Primary Health Care
PMS	Performance Management System
QLFS	Quarterly Labour Force Survey
RAL	Roads Agency Limpopo
SAPS	South African Police Services
SDF	Spatial Development Framework
SDM	Sekhukhune District Municipality
SMME	Small, Micro and Medium Enterprise
SPLUMA	Spatial Planning and Land Use Management Act, 2013
LGNCC	Local Geographic Names Change Committee
HAD	Housing Development Agency
L	

CHAPTER 1: INTRODUCTION AND BACKGROUND

1.1. INTRODUCTION

This document represents the second revision of the 2021 to 2026 integrated development planning cycle for the Fetakgomo Tubatse Municipality. This document does not replace the 2021 to 2026 five (5) year Integrated Development Plan (IDP).

The revision process as required by legislation, and it is aimed to take into account experience gained thus far and performance trends as set out against respective five-year targets. The ultimate objective within each cycle, of course, always remains the improved implementation of the said dispensation's five-year strategy, as well as ensuring that the level of responsiveness towards community needs is improved over time.

The second Revised IDP and Budget is based on lessons learned from the previous revision and planning cycle and changing environments and focuses on the following:

- Alignment with national and provincial issues of importance.
- Strengthening the analysis principles of strategic planning processes.
- Initiating a community-based planning process that starts to involve the communities in the analysis and planning processes.
- Ensure better coordination through a programmatic approach and focused budgeting process; and
- Strengthening performance management and monitoring systems.

It is important that the IDP developed by the Fetakgomo Tubatse correlate with national and provincial intent. The aim of this revision is to develop and coordinate a coherent plan to improve the quality of life for all the people living in the area – reflecting also issues of national and provincial importance.

One of the key objectives is therefore to ensure that there exists alignment between national and provincial priorities, policies and strategies and the Fetakgomo Tubatse LM's response to these requirements.

1.2. BACKGROUND

The Constitution of the Republic of South Africa, 1996 stipulates that the local sphere of government consists of municipalities which were established for the whole of the territory of South Africa – the so-called wall-to-wall municipalities. The Constitution and the Local Government: Municipal Structures Act, 1998 established a system of categories and types of municipalities. Accordingly, three categories of municipalities were identified. Category A municipality is metropolitan municipalities that have exclusive municipal executive and legislative authority in its area. Category B municipality is local municipalities which share

municipal executive and legislative authority in its area with a Category C municipality within whose area it falls.

The objects of local government are set out in Section 152 of the Constitution. Accordingly, the objects are –

- a) to provide democratic and accountable government for local communities.
- b) to ensure the provision of services to communities in a sustainable manner.
- c) to promote social and economic development.
- d) to promote a safe and healthy environment; and
- e) to encourage the involvement of communities and community organisations in the matters of local government.

These objectives have been in practice for ten years, every part of the country now falls under the jurisdiction of a municipality, with many communities experiencing local and democratic government for the first time within the last decade.

Section 154(1) of the Constitution requires both the National and the Provincial Governments by legislation or other means to support and strengthen the capacity of municipalities to manage their own affairs, to exercise their powers and to perform their functions. Provincial supervision, monitoring and support of local government is a Constitutional obligation in terms of sections 154(1) and Section 155(6) and (7) of the Constitution.

The Fetakgomo Tubatse local municipality came into existence after the amalgamation of the Greater Tubatse Local Municipality and the Fetakgomo Local municipality in 2016 Fetakgomo Tubatse LM is a category C municipality.

1.3. <u>LEGISLATIVE CONTEXT</u>

Chapter 5 of the Municipal Systems Act (MSA), Act no 32 of 2000, states that a municipality must undertake developmentally oriented planning to ensure that it achieves the objects of local government as set out in Section 152 of the Constitution. It must further give effect to its developmental duties as required by Section 153 of the Constitution. Together with other organs of state, it must contribute to the progressive realisation of the fundamental rights contained in Sections 24, 25, 27 and 29 of the Constitution.

Integrated development planning and the product of this process, the Integrated Development Plan (IDP) is a constitutional and legal process required of municipalities. Planning in general and the IDP, is a critically important management tool to help transformation, growth, and development at local government level. It is an approach to planning that involves the entire municipality and its citizens in finding the best solutions to achieve good long-term development.

According to Section 25 of the Local Government: Municipal Systems Act, 2000 (Act 32 of 2000)(MSA), each municipal council must, after the start of its elected term, adopt a single, inclusive and strategic plan the IDP for the development of the municipality which links,

integrates and co-ordinates plans and takes into account proposals for the development of the municipality and which aligns the resources and capacity of the municipality with the implementation of the said plan. The IDP should form the policy framework and general basis on which annual budgets be based and should be compatible with national and provincial development plans and planning requirements.

The IDP of a Municipality may be amended if and when circumstances require the amendment but must be reviewed annually regardless if there is changing circumstances or not (Section 34 of the MSA). Both amendment or review of the document must be in accordance with a prescribed process which process is described in the Process Plan (attached in Annexure C).

The Municipal Systems Act of 32, of 2000 as amended stipulates the core components of integrated development plan must reflect the following:

- a) the municipal council's vision for the long-term development of the municipality with special emphasis on the municipality's most critical development and internal transformation needs:
- an assessment of the existing level of development in the municipality, which must include and identification of communities which must include an identification of communities which do not have access to basic municipal services.
- c) the council's development priorities and objectives for its elected term, including its elected term, including its local economic development aims and its internal transformation needs:
- d) the council's development strategies which must be aligned with any national or provincial sectoral plans and planning requirements binding on the municipality in terms of legislation:
- e) a spatial development framework which must include the provision of basic guidelines for a land use management system for the municipality;
- f) the council's operational strategies;
- g) applicable disaster management plans;
- h) a financial plan which must include a budget projection for a least the next three years; and
- i) the key performance indicators and performance targets determined in terms of section 41.

Local Government: Municipal Structures Act, 1998, MSA, the Local Government: Municipal Finance Management Act, 2003 (MFMA) and the Local Government: Municipal Systems Amendment Act, 2003. These Acts form the cornerstones for municipal operations, planning, governance, and accountability. More specifically, the regulations of these Acts promote effective planning, budgeting, revenue and expenditure management, reporting, oversight, social and economic upliftment, universal access to essential services and effective performance management.

Several policies, strategies and development indicators have been developed to ensure that all other government activities are aimed at meeting the developmental needs expressed at the local government level. In terms of Section 153(b) of the Constitution, municipalities must

participate in national and provincial development programmes and if they are required to comply with these programs they must align to these programmes.

The following table depicts the summary of the legislation and policies implications:

Sector / Department	ummary of the legislation and policies implications: Legislation*	
Municipal Governance and	Constitution of the Republic of South Africa (Act 108 of 1996),	
strategic planning	The Municipal Structures Act (Act 117 of 1998	
	Chapter 5, Section 26 of the Municipal Systems Act,	
	Municipal Finance Management Act no 56 of 2003	
	National Development Plan 2030	
	Sustainable Development Goals	
	·	
	Africa's Agenda 2063	
	MFMA Circular No. 88	
	Limpopo Development Plan (LDP),	
Spatial Planning	National Spatial Development Framework (NDSF)	
	Limpopo Spatial Development Framework (LSDF)	
	RSA Constitution— Section 25 & 26	
	Spatial Planning and Land Use Management Act (SPLUMA)	
	PIE Act	
	Deeds Registries Act	
	NEMA	
	Municipal Systems Act (MSA)	
	Fetakgomo Tubatse Land Disposal Policy	
	Spatial Development Framework	
	Land Use Management Bill	
	National Housing Act	
	National Building Regulations and Building Standards Act 103	
	of 1977	
	Social Housing Act	
	Property Management Act	
	Rental Housing Act	
	Town Planning and Townships ordinance	
	Upgrading of Land Tenure Rights	
	Land Survey Act	
	Training manual for Municipal officials on Rental Housing	
	Amended Act, 2014.	
	Housing Consumers Protection Measures Amendment Act.	
	Sectional Titles Schemes Management Act.	
	Community Scheme Ombud Service Act.	
Environment	National Environmental Management Act, 107 of 1998	
	National Environmental Management Act, (Act No.107 of 1998	
	as Amended)	
	National Environment Management: Air Quality Act, 39 of	
	2004	
	Latest development: Amended Draft EIA Regulations (14 Jan	
	2005)	
	National health Act No. 61 of 2003	
	National Environmental Management: Waste Act No. 59 of	
	2008	
	National Environmental Management Air Quality Act No.39 of	
	2005	

Sector / Department	Legislation*		
Water	Water Services Act, 108 of 1997		
	National water Act No. 36 of 1998		
Transport	National Land Transport Transition Act, 22 of 2000.		
Housing (Breaking New	The Housing Act, 107 of 1997		
Ground)			
Disaster Management Plan	Local Government: Municipal Systems Act, 32 of 2000		
	Disaster Management Act No. 57 of 2002		
Municipal Transformation	Intergovernmental Relations Framework Act, 13 of 2005		
	(DPLG)		
	Annual Division of Revenue Act (DoRA)		
	Local Government: Municipal Finance Management Act		
	(MFMA)		
	Municipal Property Rates Act, 2004		
	Remuneration of Public Office-Bearers Act, 1998		
	Compensation for Occupational Injuries and Diseases Act,		
	1993		
	Municipal Demarcation Act, 1998		

1.4. THE SCOPE OF THE INTEGRATED DEVELOPMENT PLAN (IDP)

The scope of Integrated Development Plan (IDP) in terms of the Department of Co-operative Governance Human Settlements & Traditional Affairs (COGHSTA) Limpopo Credible assessment IDP framework.

The IDP chapters must demonstrate the preparatory phase which must provide how the municipal planning process will unfold, clarifies the roles and responsibilities and alignment of planning processes e.g., powers and functions of the municipality, IDP structures and responsibilities, municipal priorities, IDP process plans adopted to develop the current IDP of the 2023/24 and lastly the public participation.

The development of 2023/24 Integrated Development Plan (IDP) will provide the overview of the IDP, and the process followed or unfold in all five phases, namely preparation, analysis, strategies, projects, integration, and the final approval phase of the IDP per Key Performance Areas.

1.4.1. Phases And Activities Of The Idp /Budget/Pms Process Plan

The table below shows the phases of the IDP Process and Activities entailed of IDP and Budget.

PHASES OF THE IDP PROCESS			
IDP PHASES	ACTIVITIES		
Preparatory	Identification and establishment of stakeholders.		
Phase	Structures and sources of information.		
	Development of the IDP Process Plan.		
Analysis Phase	Compilation of levels of development and backlogs that suggest		
	areas of intervention.		
Strategies Phase Reviewing the Vision, Mission, Strategies, Objectives			
	Linkages of problem statements, development of strategies and		
outcome.			
Projects Phase	Identification of possible projects and their funding sources.		
Integration Phase	Sector plans, policies, by-laws summary inclusion and programmes		
of action.			
Approval Phase Submission of Draft IDP to Council			
Public Participation and publication			
Review, Amendments of the Draft IDP according to comments			
	Submission of final IDP to council for approval and adoption		

The Constitution of South Africa requires the municipalities to fulfil their required mandate to be developmental, therefore the Fetakgomo Tubatse Local Municipality prepared their third (3rd) review of 2024/2025.

1.4.2. <u>Municipal Planning and Reporting Cycle</u>

Section 21(1)(b) of the Local Government: Municipal Finance Management Act 56 of 2003 (MFMA) has general similarities and/or generally echoes Section 28(1) of the Local Government: Municipal Systems Act 32 of 2000 (MSA) thereby prescribing that the Mayor of the Municipality must at least 10 months before the commencement of the financial year, table in the Council a time schedule outlining key deadlines for the preparations, tabling and approval of the annual budget and also the review of the Integrated Development Plan. The 2024/25 IDP/BUDGET AND PMS processes plan adopted by council on the 31st of August 2023 Council resolution number: SC 23/2023 below is the process plan:

MONTH	ACTIVITY	TARGET DATE
	PREPARATORY PHASE	
July 2023	Review of previous year's IDP/Budget	July 2023
	process plan, MTEF included.	
	EXCO provides political guidance over the	
	budget process and priorities that must inform	
	preparations of the budget.	
IDP/Budget Steering Committee meeting.		
	Consultations with established Committees	

MONTH	ACTIVITY	TARGET DATE
	and forums (2024/25 IDP/Budget process plan) IDP/Budget Exco meeting for 2024/25 IDP /Budget process Plan Signing of 2023/24 performance agreements 4 th Quarter Performance Lekgotla (2022/23)	
3 August 2023	Ward-to-Ward based data collection/ priority needs. Collate information from ward-based data. Submit AFS (Annual Financial Statements) for 2022/23 to AG. Submit 2022/23 Annual Performance Report to AG & Council Structures	August 2023
September 2023	ANALYSIS PHASE	September 2023
	Council determines strategic objectives for service delivery through IDP review processes and the development of the next 3-year budget (including review of sector departments plans). Determine revenue projections and propose tariffs and draft initial allocations per function and department for 2024/2025 financial year. Consult with provincial and national sector departments on sector specific programs for alignment (schools, libraries, clinics, water, electricity, roads, etc.). Finalize ward-based data compilation for verification in December 2023. Appraise Council structures on updated data.	
October 2023	STRATEGIES PHASE	October 2023
	Quarterly (2 nd) review of 2023/24 budget, related policies, amendments (if necessary), any related consultative process. Begin preliminary preparations on proposed budget reviews for 2023/24 financial year with consideration being given to partial performance of 2022/23 1 st quarter EXCO Lekgotla for 2023/24	

MONTH	ACTIVITY	TARGET DATE
	financial year Submission of 2023/24 1st Quarter performance report to council Development of strategies links to council priorities and community challenges	
November 2023	PROJECTS PHASE Confirm IDP projects with district and sector departments. Engage with sector departments' strategic sessions to test feasibility of attendance to planned sessions. Review and effect changes on initial IDP draft. Outline priorities and developmental projects Identify and design projects and programmes Set project target and indicators	November 2023
December 2023	INTEGRATION PHASE Review budget performance and prepare for adjustment of the 2023/24 Budget Submit Consolidated Status Quo report to council for approval. Integrate sector plans and departmental projects. IDP/Budget Steering Committee meeting Present the status quo report to the IDP Rep Forum	December 2023
January 2024	Table Draft 2022/23 Annual Report to Council. Submit Draft Annual Report to AG, Provincial Treasury (PT)and COGHSTA Publish Draft Annual Report in the municipal jurisdiction (website etc.). Prepare Oversight Report for the 2022/23 financial year. Mid-Year Performance Lekgotla/Review/Strategic Submission of 2nd quarter report to council Submission of Mid – Year report to Mayor, COGHSTA, National and Provincial treasury. Table Mid – year Report to council Planning Session, (review of IDP/Budget, related policies, and consultative process).	January 2024

February 2024 Table Budget 2023/24 Adjustment (if February 2024)	
	uary 2024
necessary).	
Submission of Draft IDP/Budget for	
2024/2025 to Management, relevant	
stakeholders & structures.	
Table adjusted SDBIP.	
Conduct individual performance assessments	
March 2024 Council considers the 2024/2025 Draft March	า 2024
IDP/Budget/SDBIP.	
Publish the 2024/2025 Draft IDP/Budget for	
public comments.	
Adoption of Oversight Report for 2023/23.	
April 2024 APPROVAL PHASE April 2	2024
Submit 2024/2025 Draft IDP/Budget to the	
National Treasury, Provincial Treasury and	
COGHSTA in both printed & electronic	
formats.	
Draft IDP/Budget Community Consultation	
and with key stakeholders.	
3rd Quarter Exco – Lekgotla.	
Submission of 3rd quarter performance report	
to council	
May 2024 IDP/Budget Steering and EXCO Committee May 2	2024
meeting.	
Submit Final Draft IDP/Budget for 2024/2025	
with incorporated comments from	
stakeholders' consultation to Council for	
approval.	
Prepare SDBIP for 2024/2025 financial year	
Submission of the performance management	
framework to council	
June 2024 Submission of the 2024/25 SDBIP to the June 2	2024
Mayor.	
Prepare 2024/2025 Performance Agreements	
of MM, Senior Managers, Middle Managers,	
and all staff members.	
Submit 2024/2025 Approved IDP/Budget to	
the National Treasury, Provincial Treasury	
and COGHSTA in both printed & electronic	
formats	

1.5. IDP ASSESSMENT BY COGHSTA

The Limpopo provincial department annually conduct IDP assessments in terms of section 32 of Municipal Systems Act No. 32 of 2000. The table below shows the Fetakgomo Tubatse Local Municipality rating of the previous five years and the alignment as sustained in the part years. the assessment criteria all key performance areas are assessed and MEC made general findings for all the municipalities in Limpopo Province.

2020/21	2021/22	2022/23	2023/24
High	High	High	High

1.5.1. Performance Management Systems

Performance Management system is a process which monitors the implementation of the organisation's strategy to ensure that targets set for the organisation and employees are met. It is therefore a management tool to plan, monitor, measure, and review performance to improve the efficiency, effectiveness of service delivery by the municipality.

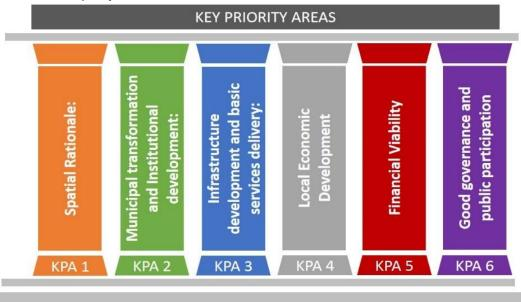
Municipalities are required according to Section 38 of local government: Municipal system act, 32 of 2000 to establish municipal performance management system that is commensurate with its resources; best suited to its circumstances; and in line with the priorities, objectives, indicators, and targets contained in its integrated development plan.

The development thereof of the performance management system must be managed by the executive committee or executive mayor of a municipality or, if the municipality does not have an executive committee or executive mayor, a committee of councillors appointed by the municipal council; assign responsibilities to the municipal manager, and system must be adopted council. The system must be devised in such a way that it may serve as an early warning indicator of under-performance. Below is the PMS cycle:



1.5.2. Fetakgomo Tubatse Key Performance Areas

The Fetakgomo Tubatse Local Municipality's IDP identified 6 pillars of key priority areas within the municipality.



Primary Outcomes:

Outcome 1:	Quality Basic Education	Outcome 8:	Human Settlement Development
Outcome 2:	Long and Healthy Life	Outcome 9:	Developmental Local Government
Outcome 3:	All People are Safe	Outcome 10:	Environmental Protection
Outcome 4:	Decent Employment through Inclusive	Outcome 11:	Regional Integration
Outcome 5:	Skilled and Capable Workforce	Outcome 12:	Developmental Public Service
Outcome 6:	Competitive Economic Infrastructure	Outcome 13: System	Inclusive Social Protection
Outcome 7:	Comprehensive Rural Development	Outcome 14:	Social Cohesion

Key Governance Priorities



SUSTAINABLE DEVELOPMENT GOALS (SDGS) 2016



Source: http://www.za.undp.org/content/south_africa/en/home/post-2015/sdg-overview/

The Integrated Development Plan (IDP) and Budget involves municipal officials, Councillors, as well as municipal key stakeholders both internal and external to the municipality. Below is the structure and responsibility identified institutionally.

STRUCTURE	RESPONSIBILITIES		
Municipal	consider and adopt the IDP Process Plan & time schedule for the		
council	preparation, tabling & approval of the annual budget		
	consider and adopt the IDP and annual Budget.		
	ensure the municipal budget is coordinated with and based on the IDP.		
	adopt a Performance Management System (PMS)		
	Monitor progress, IDP implementation		
	Final Decision Making		
Municipal	The Municipal Manager has the responsibility to provide guidance and		
Manager	ensure the administration actively participates and supports the		

STRUCTURE	RESPONSIBILITIES
	development and review of the IDP and Budget and alignment of PMS
	towards its implementation.
Executive committee	The Executive Committee of the Mayor has a responsibility for the preparation and implementation of the IDP, Budget & Performance
chaired by the	Management.
Mayor	Mayor has to be responsible for the overall oversight, development, and monitoring of the following: Decide on the process plan.
	Be responsible for the overall management, co-ordination and monitoring of the process and drafting of the IDP, or to delegate this function to Municipal Manager,
	Approve nominated persons to be in charge of the different roles, activities and responsibilities of the process and drafting.
	ensure that the IDP/ budget and PMS related policies are mutually consistent & credible.
	submit the revised IDP & the Annual Budget to the municipal Council for adoption.
	submit the proposed Performance Management System to the municipal council for adoption.
Ward	Ward Councillors, Ward Committees, CDW's & Traditional Leaders are key
councillors, Ward	stakeholders as major link between the community and municipality.
Committees,	link the planning process to their constituencies and/or wards. ensure communities understand the purpose and the key mechanisms of
Communities	the IDP, Budget process, Performance Management and are motivated to
Development	actively participate.
workers and	provide feedback to their communities on the adopted IDP and Budget
Traditional	Be responsible for organizing public consultation and participation
Leaders	Ensure that the annual plans and municipal budgets are linked to ward
	based needs to the IDP.
IDP Manager	Prepare the process plan
	Undertake the overall management and co-ordination of the planning process
	Ensure that all relevant actors are appropriately involved
	Be responsible for the day-to-day management of the drafting process
	Ensure that the planning process is participatory, strategic and
	implementation orientated and is aligned with and satisfies sector planning
	requirements
	Respond to comments on the draft IDP from the public, horizontal alignment with other spheres of government to the satisfaction of the
	Council Ensure proper documentation of the results on planning of the IDP document, and
	Adjust the IDP in accordance with the MEC for Local Government's proposals

STRUCTURE	RESPONSIBILITIES
	Even if the Municipal Manager delegates some of the functions to the IDP Manager, he or she is still Accountable for the entire process.
IDP/Budget Steering Committee	The IDP/Budget steering committee is responsible for recommending the IDP and budget such as funded projects, prior to approval by council. This committee is chaired by the Mayor or his delegated representative, with chairpersons of the portfolio committees and all section 57 employees serving as members and Manager IDP, Budget and PMS.
IDP Technical Committee	The IDP Technical Committee is chaired by the Municipal Manager and the Heads of Departments, Unit Managers are the members who give the technical support. The committee is responsible to: Provide relevant technical, sector and financial information to be analysed for determining priority issues consider and advise on IDP/ Budget and PMS content and process. ensure inter-directorate co-operation, co-ordination, communication ensure sector and spatial co-ordination and alignment Contribute technical expertise in the consideration and finalization of strategies and identification of projects Provide departmental operational capital, ensure IDP & budget linkage Performance Management Systems is aligned to the IDP Responsible for preparing amendments to the draft IDP and submissions to municipal council for approval Ensure validity of information before the submissions to upper structures or forums Submissions to of Draft IDP /Budget to Audit Committee before
IDP representative forum	The forum is chaired by the Mayor The IDP/ PMS/ Budget Representative Forum constitutes the structure sectoral participation in the IDP Process. The members of the IDP Representative Forum include Business, Government & NGO sectors, ward committees, CDWS, and Councillors Represent the interests of their constituencies in the IDP process Provide an organizational mechanism for discussion, negotiation and decision making between stakeholders and the municipality Ensure communication between all stakeholders' representatives, and Monitor the performance of the planning and implementation process. All the IDP working groups form part of the forum IDP Representative forum code of conduct Meeting schedules must be adhered to Agenda facilitation and documentation of meetings Align their activities with the responsibilities of the forum as outlined in the IDP

STRUCTURE	RESPONSIBILITIES
	Regular reporting to constituencies Require majority for any issue to be resolved
IDP working groups	The IDP working committees/groups established in terms of the municipal Key Performance Areas (KPA's) to align the municipal strategic objectives and implementation of the IDP phases. The working groups are chaired by relevant heads of departments (HODs), responsible for Key performance Areas. The working groups will consist of Municipal Officials, Sector Departments Facilitate discussions and resolution of issues relevant to specific municipal Key Performance Areas and objectives Pertinent issues affecting government and stakeholders assist with the identification of key issues, the development of objectives, strategies, indicators and programmes, projects & budgets Commissioning of research studies where applicable Participation and alignment of information in the IDP/Budget process monitor progress with respect to the implementation of the IDP consider & incorporate the cross-cutting issues — HIV/ AIDS, climate change, poverty, gender, youth, elderly and disabled
Audit and Performance committee	The objectives of the committee is to guide the Audit and Performance Committee with regard to its membership, authority, duties and responsibilities and details the manner in which the Committee shall operate
Risk committee	The main objective of the committee is to oversee institutional wide risk management of the municipality.

ALIGNMEN	ALIGNMENT OF FTLM KEY PRIORITIES AREAS; DEVELOPMENT OBJECTIVES; LIMPOPO DEVELOPMENT PLAN (LDP), NDP, BACK TO BASICS AND mSCOA					
FTLM Key Priority areas	FTLM Key Performance Area	FTLM (IDP) Strategic Objectives	Limpopo Development Plan (LDP) Key Pillars	National Development Plan (NDP) Key Pillars	Back to Basics Strategy Key Performance Areas	Municipal Regulations on Standard Chart of Accounts (mSCOA)
Access to Basic Services	Basic Services Delivery & Infrastructural Development	To facilitate basic services delivery and infrastructural development / investment.	Infrastructure development	Building capabilities of the people and the state;	Basic Service: Creating Conditions for Decent Living	Improve measurement of the impact on service delivery and the community.
Job Creation	Local Economic Development	To promote economic development in the FTLM Municipal Area	Economic development and transformation	A developmental state capable of correcting historical inequalities and creating opportunities for more people while being professional, competent, and responsive to the needs of all citizens;	Basic Service: Creating Conditions for Decent Living	Ensure alignment and implementation of the IDP as all expenditure, both capital and operating will be driven from a project.
Spatial Rationale	Spatial Rationale	To promote integrated human settlements.	Integrated sustainable rural development & sustainable human settlements	South African leaders putting aside narrow sectarian interests in favour of national interest and putting the country first.	Basic Service: Creating Conditions for Decent Living	Improve quality of information for budgeting and management decision making
Organisational Development	Municipal Transformation & Organisational Development	To strengthen institutional efficiency and governance	Building a developmental and Capable State	Have South Africans be active citizens in their community and in the development of the country;	Building Capable Institutions and Administrations	Improve oversight functions by council as the required information will be tabled for policy decisions, tariff modelling and monitoring.
Financial Viability	Financial Viability	To improve overall municipal financial management	Building a developmental and Capable State	A growing and inclusive economy with higher investment, better skills, rising savings	Sound financial management	Accurate recording of transactions therefore reducing material misstatements

ALIGNMEN	ALIGNMENT OF FTLM KEY PRIORITIES AREAS; DEVELOPMENT OBJECTIVES; LIMPOPO DEVELOPMENT PLAN (LDP), NDP, BACK TO BASICS AND mSCOA					
FTLM Key Priority areas	FTLM Key Performance Area	FTLM (IDP) Strategic Objectives	Limpopo Development Plan (LDP) Key Pillars	National Development Plan (NDP) Key Pillars	Back to Basics Strategy Key Performance Areas	Municipal Regulations on Standard Chart of Accounts (mSCOA)
				and greater levels of competitiveness;		
Good Governance	Good Governance & Public Participation	To enhance good governance and public participation	Social cohesion and transformation	Unite all South Africans around a common programme to fight poverty and inequality and promote social cohesion.	Public Participation & Putting people first	Reduce the month/year end reconciliation processes and journals processed

Fetakgomo Tubatse Local Municipality in the Foreseeable Future Fetakgomo Tubatse Local Municipality plans to attain the following:

No.	Priority Area	Key Performance Area	Strategic Objectives
1	Access to Basic Services	Basic Services Delivery & Infrastructural Development	To facilitate basic services delivery and infrastructural development / investment
2	Job Creation	Local Economic Development	To create an environment that promotes growth and development thereby facilitating job creation
3	Spatial Rationale	Spatial Rationale	To promote integrated human settlements and agrarian reform
4	Organisational Development	Municipal Transformation & Organisational Development	To build municipal capacity by way of raising institutional efficiency, effectiveness and competency
5	Financial Viability	Financial Viability	To improve overall municipal financial management
6	Good Governance	Good Governance & Public Participation	To promote a culture of participatory democracy and good governance

CHAPTER 2: STATE OF THE MUNICIPALITY

2.1. SITUATIONAL ANALYSIS

Section 26 of the Municipal Systems Act of 2000 indicates that an IDP must reflect, amongst others, an **assessment of the existing level of development in the municipality**. In answer to Section 26, an analysis of the Fetakgomo Tubatse LM with regards to the availability of infrastructure, the assets of the municipality as well as the provision of services was compiled. The Situational Analysis was compiled after a number of meetings were held with the municipality's Departments from July 2023. The aim of the meetings was to gather all the technical information that could be presented in the Situational Analysis.

2.2. LOCATION

2.2.1. National

Fetakgomo Tubatse is situated within the **Limpopo Province** which directly borders the Northwest, Gauteng, and Mpumalanga provinces and calls Botswana, Zimbabwe, Mozambique, and Eswatini its international neighbours.

2.2.2. District/Regional

Within Limpopo, Fetakgomo Tubatse occupies the north-eastern portion of the **Sekhukhune District Municipality** which is bordered by the Waterberg, Capricorn, and Mopani District Municipalities with the Vhembe District being further north.

2.2.3. Local

On the local level, Fetakgomo Tubatse shares the district with Makhuduthamaga, Ephraim Mogale, and Elias Motsaledi. It also borders the Lepelle-Nkumpi and Maruleng local municipality.







2.2.4. Vision and Mission:

Vision	"A developed platinum city for a sustainable human settlement"
Mission	Mission Statement: Committed to provide efficient integrated services, radical socio-economic transformation, industrialization and enabling environment through partnerships for a sustainable development.
	Accountable through active community participation
	Economic enhancement to fight poverty, inequality and
	unemployment
	Render accessible, sustainable and affordable service
	Municipal transformation and institutional development; and
	Sustainable livelihoods through environmental management

2.3. POLITICAL SEGMENT

The table below shows the number of councillors within the municipality:

MUNICIPAL COUNCILLORS	NUMBERS
Ward Councillors	39
Proportion Representatives Councillors	38
TOTAL	77

The table below shows the representation of different Political parties and Traditional Leaders in the Council:

STAKEHOLDER	NUMBERS
ANC	54
EFF	14
DA	2
SADA	2
PAU	1
VF PLUS	1
BPSA	1
PAC	1
AZAPO	1
Traditional Leaders	0

Illustration of Powers and Functions amenable to Fetakgomo Tubatse Local Municipality:

FUNCTION	PROVIDED BY
Water and sanitation	SDM
Electricity Reticulation	ESKOM
Municipal Roads	FTLM
Other roads (District and Provincial	SDM and Limpopo Department
and National)	Transport
Housing	COGHSTA
Building regulations	FTLM
Local tourism	FTLM
Disaster management	FTLM and SDM
Fire fighting	SDM
Street lighting	FTLM
Traffic and Parking	FTLM
Trading regulations	FTLM
Local sports facilities	FTLM

FUNCTION	PROVIDED BY
Municipal planning	FTLM
Municipal public transport	FTLM
Storm water	SDM
Municipal airport	FTLM
Billboards and advertising	FTLM
Control of liquor and food outlet and street trading	FTLM
Local amenities	FTLM
Waste management	FTLM
Parks and recreations	FTLM
Business registration	FTLM

2.3.1. Administrative Component

The table below shows the overall number of filled/unfilled positions within the municipality:

DESCRIPTION	STATUS	PERCENTAGE		
Total positions on organogram	891	100%		
Filled	307	34.4%		
Vacant	584	65.6%		

The table below shows, of the vacant positions, how many have been funded and how many are unfunded/underfunded:

DESCRIPTION	STATUS	PERCENTAGE
Total Vacant	584	100%
Budgeted/Funded	226	
Unbudgeted/Unfunded	355	

2.3.2. <u>Municipal Transformation and Organisational Development</u>

The table below indicates the composition of the filled position within the Fetakgomo Tubatse Local Municipal Organisation:

DESCRIPTION	STATUS	PERCENTAGE
Total positions on organogram	891	100%
Filled	307	34.4%
Female	131	42.67%
Male	176	57.32%

DESCRIPTION	STATUS	PERCENTAGE	
Total positions on organogram	891	100%	
Filled	307	34.4%	
African	305	99.34%	
Coloured	1	0.32%	
Indian	0	0%	
Whites	1	0.32%	

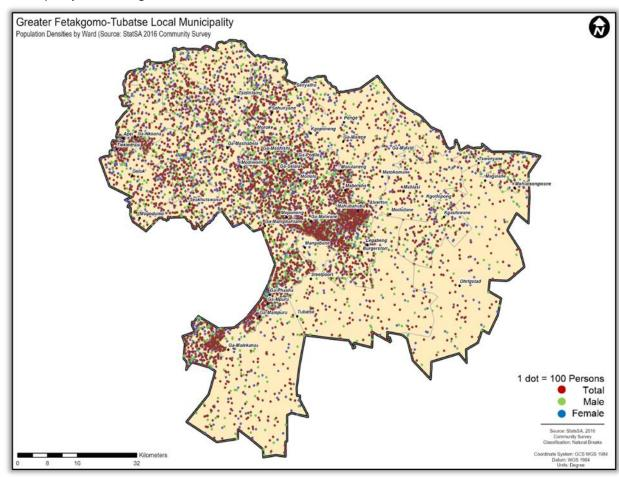
2.3.3. The Community

Ward	Villages
No.	
01	Pure, Plaas, Ohrigstad, Maepa, Mokutung, Mapareng ,Malaeneng,New Stands, GaMabelane, Makgalane, Makopung
02	Mapodile Tukakgomo 1Tukakgomo 2(RDP), Dingindoda, Legabeng, Matimatjatji, Gareagopola, Molawetsi, Mahlakwena, Mshengoville
03	Malekaskraal (Mmakopa and Tswereng), Maebe (Shushumela to Sekateng),Matebeleng (Lekhosheng to Dibolane),Maroteng, Ga-Phasha (Ga Tebeila Ga-Phasha, Mogohlwaneng and Mapulaneng)
04	Madithongoane, Imbita, Legabeng, Matjianeng, Central, East, West, Lekgwareng
05	Madiseng ,Morewane, Stasie, London, Mandela 1,Mandela 2,Mandela Sedibaneng Mandela Lepakeng, Crossong, Pomping & Thabaneng
06	Ga-Phasha, Ga-Mampuru
07	Mooihoek Kampeng Gowe Mashibishane Frans Boitumelo Hollong ,Tsidintsi Legononong, Mogoleng
08	Diphale, Seuwe, Manjakane, Magabaneng, Legabeng MadikaneModimolle Nyakela, Makhwae Tsokung Makete Mashibiring , Kalane Senwamoriri Ditianeng
09	Modubeng ,Ga -Phala village, Malokela, Sehunyane village.Shakung , Thokwane
10	Dithabaneng MaakgakeMadifahlane Makgopa Ga-Mongatane Maelwane Moshate MarapongSwaleSerafaDjate
11	Garagopola LegabengMaroga Phalatseng Morethe Moeng Morokadieta Digabane ,PhogoleMooihoek 01
12	Mamphahlane, Makabing New Stands, Suncity, New stands,Hwashi/Difagate,Swale,Motomelane,Mpuru-Makhwaye,Komana,Sekiti,Crossong,Mahubane,Middleburg New stands, Sehlaku, Molongwane, Balotsaneng
13	Tubatse A, Skiring, Ramaube(Hillside), Ext 02, Ext 03, Ext4, Tswelopele Park, Segorong
14	Habeng, Motloulela, Sekutlong, GaMathule, Seokodibeng, magobading, Moroke, Moshira,
15	Ditwebeleng, Shakung, Kgoete, Mashishi, Morapaneng, Masete, Mphogo.
16	Penge, Ga-Motshana, ga-Mamogolo, maakubu

Ward No.	Villages
	Lefahla, Ga-moraba, Ga-malepe, Ga-Mokgotho, Kgopaneng, maretlwaneng,
17	Mphethi Maapea ,Selala Manxaka ,Mahlokwane
18	Manoke Burgersfort Aapiesdooring Segorong 02
	Mashamothane Zone 01,Tswelopele Park, Bothashoek B1
19	Bakoniphuthi, Moshate, Polaseng, Sekome, New stands, Ga Modupi, Barcelona, Maleleng, Legabeng, Mohlophi, Maditameng, Franspark
20	Pakaneng,Riverside,Santeng,Legabeng,Pologong,Mashemong,Phelindaba,Dithabaneng,Doornkop/Khalanyoni,Sofaya/Naledi
21	Motlolo, Ga-Podile, Sekopung, Ga-Makofane, Pidima
22	Taung, Makotaseng, Matokomane, Ga motodi, Praktiseer ext 11
23	Kgotlopong, Mahlatsi, Mafarafara, Motlailane & Alverton
24	Makgopa, Makgwareng, Legogwaneng, Mogoleng, Matshiretsane, Phadishanong, Maakgongwane, Masakeng, Ga-Molai, Ga-kgwedi, Lebalelo, Paeng, Majaditshakhudi, Dresden
25	Mareseleng, zone 2,3,4,5,6,8, Mashifane, Mashemong, Madiseng zone 1&2
26	Ga-nkoana, Rutseng, Ga-moraba, Banareng, Ga-moraba 2, Lepelle, Tswenyane, Phiring
27	Ga- Malekane Moshate, tsakane, kalkontein, makakatela, Kutullo A&B, shushumela & matepe, Buffelshoek, kutullo C&D, dithamaga & madibele
28	Ga-Rantho and Ga-Masha
29	Ga-Maphopha, Ga-Ntake, Ga-Makua, Ga-Ratau, Ga-Maepa, and Maseven
30	Malaeneng, Thabakhulwane, Magaba park, Mapareng, Mokobola, Morulaneng, Sehloi, Lekgwareng, Mountain square, Mountain view, Dark city, Vodaville, Praktiseer
31	Makgemeng, Mangabane, Kopie, Steelpoort, Burgersfort
32	Shubushubung , Rostock, Mahlabeng, Mooilyk, Tjibeng, Ledingwe, Ga-Phasha, Ga-Mampa and Seokodibeng
33	Mogabane, Selepe, Manotoana, Mosotse Phashaskraal, Seelane
34	Mokgotho, Monametse, Sefateng, Mohlahlaneng, Bogalatladi, Mafeane, Mogolaneng, Mabulela, Maruping, Mogabane, Malomanye, Mphaaneng, Matshelapata &Mashikwe
35	India, Pelangwe, Seteneng, Malogeng, Mahlabaphoko, Makuswaneng, Moshate, tau mankotsane, mapodi, Madithame
36	Strydkraal A, Ga-Nchabeleng, Ga-Nkwana (Mashung), Apel Mashung, Motwaneng, Mabopo, Moedimabele, Mooiplaas, Makurwaneng, Masweneng
37	Strydkraal B, Matlala, thobehlale, thabanaseshu, mashabela, matamong, moshate, sepakapakeng, malaeneng A&B, Magagamatala
38	Seroka, Manoge, Mashilabele, Masehleng, Phageng, Radingwana, Mmela, Phaahlamanoge
39	Maroteng, Ga-matsimela, Magakala, Lerajane, Sekateng, Magotwaneng, Mokhulwane, Ditlokwe, Sekubeng, Mesopotamia

2.4. **DEMOGRAPHICS**

The imperatives to appropriately plan for the development of the Fetakgomo Tubatse Local Municipality (FTLM), it is critical to identify the essentials of FETAKGOMO TUBATSE LOCAL MUNICIPALITY: population, an appropriate demographics as well as the anticipated trends in development after amalgamation. The Fetakgomo Tubatse Local Municipality is a Special Economic Zones programme which must accommodate industrialisation within the municipality as mining town.



According to 2022 Stats SA information, the total population of Fetakgomo Tubatse has increased to **575 960** as compared to Census 2011 (428 948). Thus records an increase of **147 012**. This represents an average annual increase of 13 364 people.

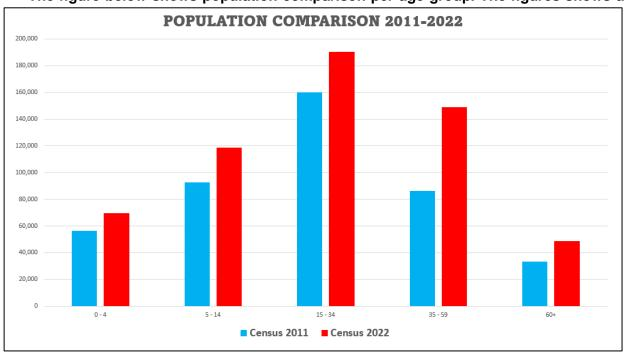
2.4.1. Gender and Age:

The table below indicates the population distribution of Fetakgomo Tubatse by gender.

• •								
	2016 COMMUNITY SURVEY				2022 \$	STATSSA		
Muni	icipality	Male	Female	Total	Male	e Female Total		Average Annual Growth Rate
Sekhi distric	ukhune ct	548 463	621 299	1 169 762	629,558	707,247	1,336,805	2,1

2016 COMMUNITY SURVEY				2022 STATSSA			
Municipality	Male	Female	Total	Male	Female	Total	Average Annual Growth Rate
Ephraim Mogale	59 908	67 260	127 168	62,367	70,101	132,468	0,7
Elias Motsoaledi	125 133	143 123	268 256	135,762	152,287	288,049	1,4
Makhuduthamaga	124 963	158 993	283 956	155,771	184,557	340,328	2,1
Fetakgomo	238	251	490				
Tubatse	458	923	381	275,658	300,302	575,960	2,9

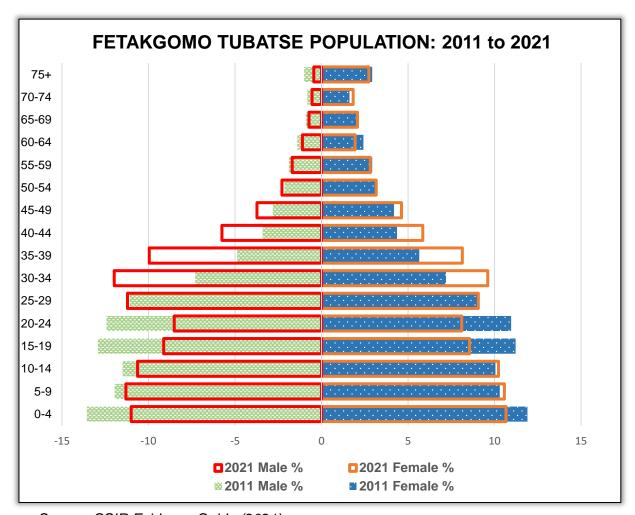
The figure below shows population comparison per age group. The figures shows a



Source: StatsSA Census 2022

steady increase in population per age in all age groups, safe for the age group between 35-59 year olds.

Fetakgomo Tubatse is the most populated local municipality within the Sekhukhune District Municipality and it has a significantly higher population of females than males.



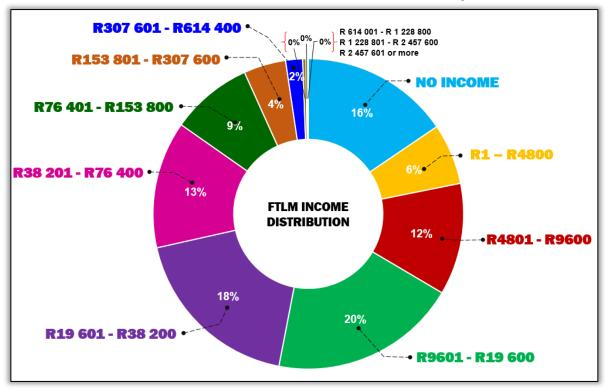
Source: CSIR Evidence Guide (2021)

Regarding the gender distribution discussed above, the male population is lower than the female population.

The population distribution of Fetakgomo Tubatse is largely skewed towards (primarily) the ages 0-39 years (a very young population), and (secondly) 40-54 years.

2.4.2. <u>Income Distribution</u>





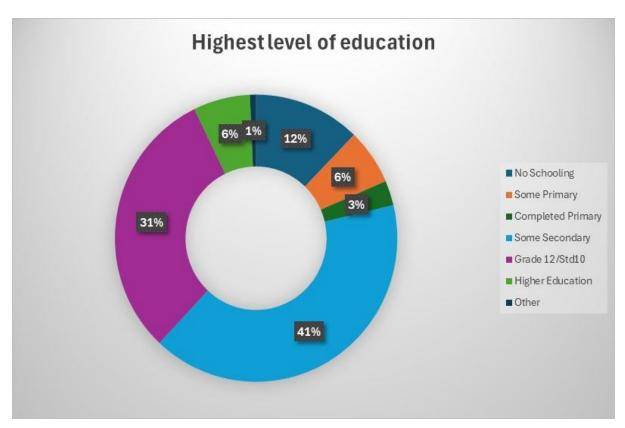
Data Source: StatsSA Census (2011)

Most (72%) of the income distribution of Fetakgomo Tubatse sits beneath R38 200 per annum (R3 183 per month).

This low-income distribution is worsened by the predominant education levels within the municipality. Most of the population does not have a qualification above high school and this significantly **hinders socio-economic mobility and economic diversification** by **limiting the type of investment** that can be funnelled into the areas (e.g. tertiary sector investment).

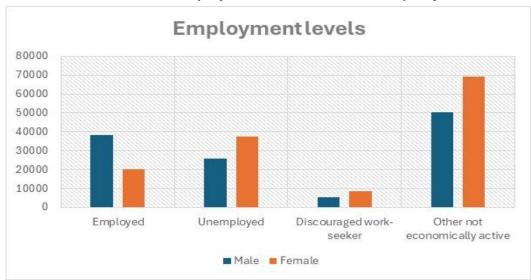
2.4.3. Education

The table below shows that er education majority of people (at 40.7%) have some level of secondary schooling and a big number of people at 12.2% have no schooling. A small number of people (6.5%) had access to higher education. There is big need to encourage the population of Fetakgomo Tubatse to further their studies.



StatsSA (2022) Census

The table below shows the employment levels of the municipality:



StatsSA (2016) Community survey

2.5. SPATIAL RATIONALE

The Municipal Systems Act no. 32 of 2000 (MSA) established a framework for municipal planning and performance management. The Act changed the way in which municipalities develop policies as it seeks to clarify sustainable development within local governance and the role that communities should play in the integrated development planning phase. Section 26 (e) states that the SDF should accompany the municipal IDP and that the SDF should provide guidelines for the compilation of a land use management system within the affected municipality.

According to the MSA, the SDF forms a core component as a sector plan of an Integrated Development Plan (IDP) and should provide basic guidelines for the municipality's land use management system. Therefore, all land development related IDP projects should be informed by the SDF and be spatially referenced in an endeavour to achieve the desired spatial pattern of a municipality.

In terms of Part B of Schedule 4 of the Constitution of the Republic of South Africa,1996 municipal planning is a core function of the local municipalities. To give effect to the constitutional mandate, Section 34 of the MSA and Section 20 of Spatial Planning and Land Use Management Act No. 16 of 2013 respectively, call upon municipalities to formulate the Spatial Development Frameworks.

The spatial patterns that shape the Fetakgomo Tubatse Local municipality are shaped by the following features, which collectively create a distinct spatial character of the municipality; namely: Roads, Topography, Tenure arrangements, Mining Activities, Agriculture, Tourism.

The Spatial Planning and Land Use Management Act, 2013 (Act 16 Of 2013)

Spatial Planning and Land Use Management Act, Act 16 of 2013 is a legal framework that oversees spatial planning and land use management across municipalities in South Africa. The Act intended to repeal the Development Facilitation Act and other respective planning laws that were discovered to be unconstitutional. One of its rationales is the planning of the entire municipalities while making provisions for the wall-to-wall land-use schemes that cover the whole jurisdiction of the municipalities.

It seeks to promote consistency and uniformity in procedures and decision-making. SPLUMA requires national, provincial, and municipal spheres of government to prepare SDFs that establishes a clear vision which must be developed through a thorough inventory and analysis

based on national spatial planning principles and local long-term development goals and plans. SDFs are thus mandatory at all the three spheres of government. Objectives of SPLUMA are:

- Provision for inclusive, developmental, equitable and efficient spatial planning in different spheres of government
- Provision of a framework for the monitoring, coordination and review of spatial planning and land use management systems
- To provide a framework for policies, principles, norms and standards spatial planning and land use management
- To address past spatial and regulatory imbalances, application procedures and decision-making authorities.

2.5.1. Strategic Vision and Objectives

Spatial Vision

"Actualising sustainable human settlements through good governance and local economic development".

Objectives

- To align and complement the Provincial spatial vision.
- To provide the long-term spatial strategy and vision.
- To provide spatial logic to the IDP.
- To guide municipal planning and land use decisions.
- To cross-sectoral focus on housing, ecology, transport, infrastructure etc.

2.5.2. <u>Growth Points, Settlement Distribution, and Movement</u> Network

Movement Network

The movement and settlement distribution within Fetakgomo Tubatse is deeply centred along the R37 and R555 roads with relatively few subsidiary roads conducting intense movement throughout municipality. This raises concerns for movement internal of goods, services, and people, and hinders the development and unlocking of (if any) areas outside the limited network that could hold any promise.

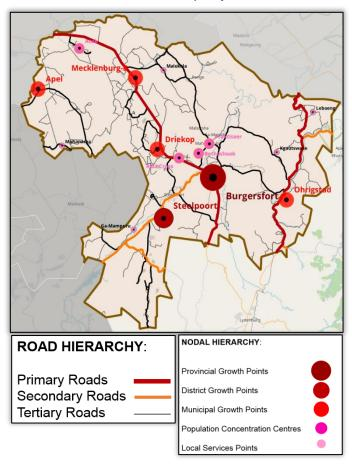
When placed alongside the information about income distribution and illegal settlement, begins to highlight concerns of high commuting costs and difficult access to services which intensify the illegal invasion of land.

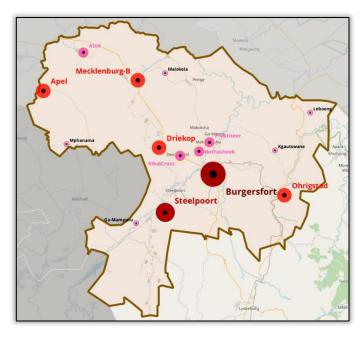
Growth Points

Burgersfort is the provincial growth point within Fetakgomo Tubatse and the largest regional anchor. It is one of the major trading towns in Limpopo and consist of a variety of land uses such as businesses, social facilities, government offices, warehouses, buses and taxi ranks.

Nodes

Based on the development trends in the Fetakgomo Tubatse Local Municipality, the settlement hierarchy was identified as follows: Table: Nodes The maps below indicate the major roads and settlements of the municipality:





ORDER	NODES	SETTLEMENT	
	Provincial Growth Point	Burgersfort	
First Order	District Growth Point	Steelpoort	
	Municipal Growth Point	Ohrigstad, Driekop, Mecklenburg	
	Apel		
	Population Concentration	Riba Cross/ Mashamothane	
Second Order	Points (PCPs)	Bothashoek , Praktiseer ,Atok	
Third Order	Local Service Points (LSPs)	Kgautswana , Mampuru and	
		extension , Malokela A and B	
		Leboeng , Mphanama	
Fourth Order	Village Service Points	Steelpoortdrift,	
		Apiesdoorndraai/Dresden	
		Viljoenshoop	

Provincial Growth Point:

Burgersfort is identified as a provincial growth point and is located where the sections of R555 and R37 are coterminous, virtually at the centres of the Fetakgomo Tubatse. It is one of the major trading towns in Limpopo. It consists of higher order land uses such as retail shops, warehouses, government offices (e.g., Municipal offices), transport interchange facilities, e.g. taxi and bus rank, railway station; social facilities, etc. serving the hinterland of about 50 km. This town is located roughly in the geographic centre of the municipal area, and this makes it accessible to the majority of people. "Burgersfort is also a municipal capital of Fetakgomo Tubatse Local Municipality, which increases its status in the region.

A number of housing developments are planned on the northeast side of Burgersfort. This has also triggered numerous retail and service businesses. The town is also starting to experience problem characteristic of growing urban area, viz, the growth of informal settlements, traffic congestion on certain road section, rising land prices, declining capacity of bulk engineering infrastructure, etc. It also seems that the recent housing development does not match the required social facilities, such as schools and halls. The town is among the fast-growing small towns in and around Limpopo.

District Growth Point:

Steelpoort is identified as the District growth Point. Steelpoort in comparison to Burgersfort, comprised more of manufacturing industries and mining related suppliers whilst the latter is more dominated by the retail and service centre. This growth point mostly serves the mining community. There are about six operating mines around the town. Steelpoort town is

characterized by a mixed used development; including heavy engineering enterprises; suppliers to the mines; transport facilities; building material suppliers; distributors/ wholesale, medium density housing and small retail component. About sixty per cent of industrial township, i.e. Steelpoort Ext 7 is occupied. Some of the service businesses related to mining have even emerged in fringe areas in the former Lebowa i.e. Tukakgomo and Eerste Geluk, Mapodile just south of Steelpoort.

The D4190 (Pelangwe to Mabulela) (15 km) road hugs Burgersfort, Polokwane, and other special places in Limpopo such as Moria, Podingwane et cetera. It is therefore a recognised priority road in this IDP/Budget because of its potential to increase economic fortune and viability of the FTLM. Lead to promotion and optimum exploration of tourism.

Furthermore, the D4200 Mphanama to Jane Furse to Apel (39 km), which links the Mphanama to Jane Furse which is one of the growth points of the district (SDM) in terms of the District's Spatial Development Framework.

Municipal Growth Point:

The municipal growth points are Ohrigstad, Driekop, Apel and Mecklenburg. These settlements except Ohrigstad are expected to grow faster due to mining related development occurring around them. More services need therefore to be rendered in these settlements. Ohrigstad is a small rustic town located along major roads of R36. The town is stagnant with little building activity taking place. There are number of vacant stands and business premises in Ohrigstad.

These properties are also poorly maintained. Mecklenburg is located in the former Lebowa homeland territory along the R37 Dilokong Corridor. The settlement of Mecklenburg is anchored by the police station, Mines and the hospital, and surrounded by the series of hills forming an amphitheatre around an extensive flat land. The settlement is formed along the movement spine road (R37) and a number of roads taking off this main route at almost regular intersection. Generally, the housing densities in these areas are not more than 10 units per ha.

Corridors

The main transport routes within the municipality can be divided into the hierarchy of Primary, Secondary and Tertiary corridors.

ORDER	CORRIDOR	DESCRIPTION
Primary	R37 (Dilokong Corridor)	The Primary Corridor (R37) runs through the municipal area in a North-South direction, connects Burgersfort with Polokwane and Lydenburg.
Secondary	R555 Regional Route R36 Provincial Route	The Secondary Corridors traversing the municipal area is the R555 Regional Route (connecting Steelpoort before crossing the R37 and ends at an intersection with the R36 Route at Ohrigstad.) and the R36 Provincial route (traversing the municipality in a North-South direction to the east of the municipal jurisdiction connecting Ohrigstad).
Tertiary	Ngwaabe Corridor D4190 D4200 D4252 D40454	The Tertiary Corridors consist of the following routes which form part of the central nerve system of the municipality: Ngwaabe Corridor to Jane Furse Pelangwe to Mabulela (D4190) Mphanama to Jane Furse to Apel (D4200) Mphanama to Mashabela (D4252) Road D40454 to Mphanama to Petseng to Ntswaneng to Ga-Kgwete

Clusters

Previously the Municipality did not consist out of any clusters. The clusters should be used for administrative purposes. The primary objective is to ensure an adequate level of service delivery within the communities is reached in each cluster. The spatial form of the Municipal clusters is based on the Municipal ward boundaries. The Municipality is divided into 6 clusters, each representing different wards. The table below depicts the 6 clusters and the municipal wards located in each cluster.

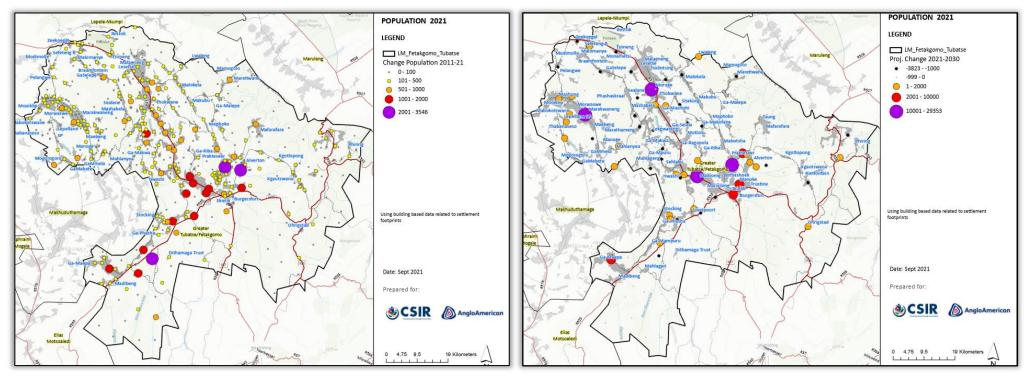
Table: Municipal Clusters

CLUSTERS	WARDS
Cluster A	4, 5, 7, 8, 10, 11, 13, 15, 17, 18, 19, 20, 21, 25, 30
Cluster B	2, 6, 12, 27, 28, 29, 31
Cluster C	1, 24, 26
Cluster D	9, 14, 16, 22, 23
Cluster E	3, 36, 37, 38, 39
Cluster F	32, 33, 34, 35

2.5.3. Settlement Distribution

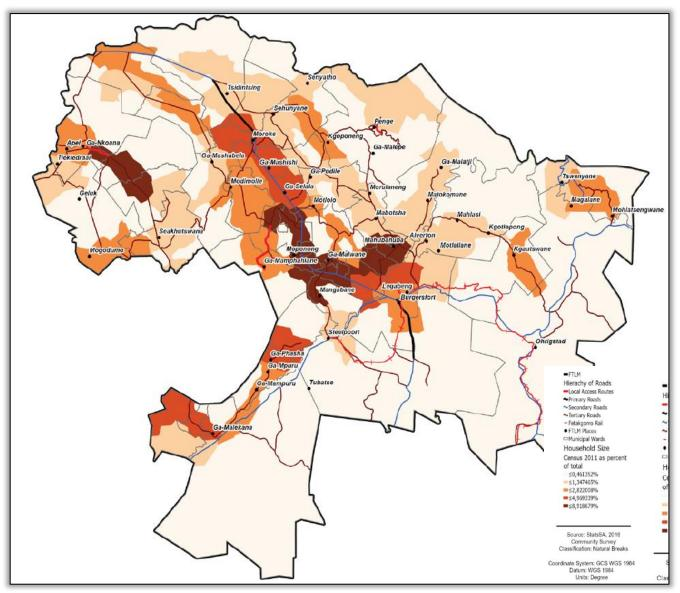
The largest settlements of Fetakgomo are clustered around the R555 and the R37 roads and it is these settlements that have the largest population and have experienced the largest growth.

The maps below indicate (1) areas that have experienced the largest growth in population and (2) the areas projected to have the largest population growth by 2030:



Source: CSIR Evidence Guide (2021)

The map below indicates the wards that have the highest household sizes as a percentage of the total population:



Source: FTLM Integrated Transport Plan (2020)

While there is a clear trend in terms of population concentration, we do see a sprawling effect away from the main movement network. This, again, stresses concerns for the provision of services such as transportation and, likewise, electrification, water, community facilities (and so forth) due to having to spread this infrastructure over greater distances (will be discussed later on). It also strains the income of citizens as they have to spend more capital on commuting to work which acts as a contributor to land invasion and informal settlements (slums and/or back yarding).

2.5.3.1 Public Transport

The Department of Transport and Community Safety (LDoT) is the public transport authority. The Sekhukhune District Municipality helps in respect of transport planning. As a challenge/backlog there is inadequacy of public transport in some areas within Fetakgomo Tubatse Local Municipality (FTLM). According to the norms and standards, public transport access should not be more than 10 minutes' walk. The dominant modes of public transport within Fetakgomo Tubatse Local Municipality (FTLM) are buses and taxi.

The envisaged plan will the modes of transport found in the area, via, railway and road transport. The road transport is the common public transport to provide service to the community in remote areas, i.e. buses (Greater North Transport) and mini-taxis. It also serves as the mode to transport raw materials to and from the mines including agricultural products. The route utilization survey recorded 405 taxi vehicles and 18 Great North Transport buses and a number of other private bus transport companies like, Sekhukhune express, Nnyana shakwane bus services, Mahlangu bus services, Thembalethu bus services, Midbank buses and Vuthimlilo and Segweka bus services are providing service in this municipal area.

Unregulated and influx of mini-taxis operating as metered taxis within the Burgersfort and Steelpoort areas are posing a threat to road users as majority of them are not road-worthy. The survey also showed a high volume of weekend operations to transport shoppers from rural hinterlands to Burgersfort. The taxi route survey showed that there were 71 taxi and bus routes in FTLM but in this survey the outward bound and inward bound route were individually identified.

These routes virtually penetrate all the villages around the urban centres of Burgersfort, Steelpoort and Ohrigstad. The spatial structure particularly the radial nature of public transport into and from Burgersfort town sees this town function as a focal point but there is no real inter-modal system to speak of. The buses and the taxis do not feed each other but generally compete along the same routes.

In terms of destination, Burgersfort functions as fulcrum of the local taxi movement with the rest going to Praktiseer, Polokwane, Gauteng and Ohrigstad or Steelpoort. There are long distance taxis operating from three urban nodes going to areas beyond municipal boundaries such as Polokwane, Witbank, Jane Furse, Middleburg, Marblehall, Tembisa and Johannesburg.

Railway transport of general freight is only rendered in Ohrigstad, Burgersfort and Steelpoort. There is no passenger train service, particular referring to daily commuter service, operating in the area. The department of Transport has since promised with the construction of multimodal transport facility in Burgersfort town but to date nothing is coming forth. The table below indicate the state of our taxi ranks and conditions of the facilities.

The availability of stable public transport and different modes of transport (taxis and buses) is a strength that is acknowledged by the Municipality. However lack of infrastructure has become a challenge. There is lack of public transport facilities and as such the overwhelming

majority of the taxi facilities are informal. The National department of transport, Provincial department of transport together with the municipality is busy with the development of plans for the integrated modal transport facility in the Burgersfort town which will also add value to the transport service after its completion.

The Municipality together with the SANRAL is currently busy with plans of developing a transport facility in the Burgersfort town. Public transport is needed especially from Phageng to Jane Furse, from Jane Furse to Phageng and from Moralele section Ga-radingwana, to Jane Furse, Ga-Mampa, Ga – Selepe, Health Centre and Mphanama to Bopedi Shoping Complex. Taxis operating within the Municipality mainly use the tarred R37 (Burgersfort-Polokwane), D4250 (Apel Cross-Lebowakgomo) and D4190 (Apel-Sekhukhune-Steelpoort) roads.

There are challenges facing transport insufficient taxi rank infrastructure, most of the mini or metered taxis are not road worthy and do not have operating permits, traffic congestion in Burgersfort town, no transport facilities in some parts of the municipality especially in rural areas, mushrooming of pick up points within town by mini taxis, mini taxi operating beyond their boundaries and delays by the department of road and transport to issue permits for taxis.

Transport Challenges:

- Dispersed & unbalanced settlements causing poor accessibility connectivity
- Lack of effective transport planning unit
- High concentration of traffic around town
- Lack of transport facilities

2.5.3.2 Fetakgomo Tubatse Special Economic Zone (SEZ)

The Fetakgomo Tubatse SEZ is located in the Eastern Limb of the Bushveld Igneous Complex in Steelpoort. There is already developed property for the manufacturing of the mining input supplies in Steelpoort which LEDA is in the process of acquiring (LEDA, 2017). The establishment of the Special Economic Zone (SEZ) in Fetakgomo Tubatse is driven by the projected mining and beneficiation outlook of the Platinum Group of Metals (PGM) in South Africa. According to LEDA (2017), the Fetakgomo Tubatse Special Economic Zone will impact positively on more than a million people in the province due to improved economic activities within the Dilokong Spatial Economic Initiative as well as improving economic progress within other districts and municipalities.

The SEZ is established to:

- Support local economic development,
- Create jobs and contribute to the National GDP,
- Facilitate the creation of an industrial complex,
- Develop infrastructure required to support the development of targeted industrial activities.
- Attract foreign and domestic direct investment,
- Provide the location for the establishment of targeted investments.

- Enable the beneficiation of mineral and natural resources:
- Take advantage of existing industrial and technological capacity,
- Promote integration with local industry and increasing value-added production.

Key Challenges:

- Inadequate capacity (Skills and Human Resource) to drive SEZ at District and Local level.
- Inadequate resources from the district to develop Regional Industrial Master plan which will guide the development of infrastructure projects
- No clear governance structures to oversee SEZ process.
- Lack of stakeholders support from both government and private sector.

Possible Interventions:

- There should be establishment of SEZ board in line with tripartite agreement to be signed by 3 spheres of government
- Provide budget and human capacity to drive Regional Industrial Master Plan.

2.5.4. Summary of Key Spatial Challenges and Interventions

SPATIAL CHALLENGES

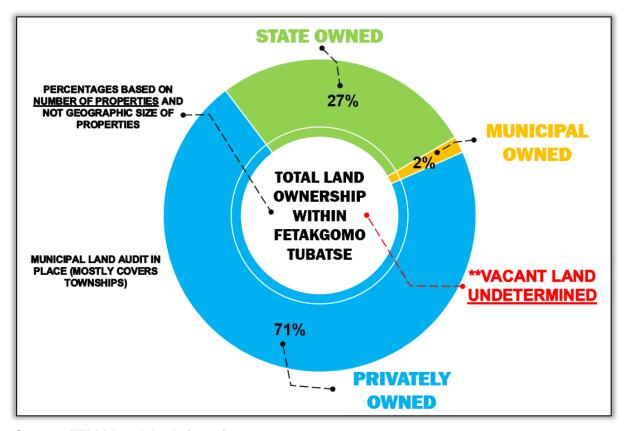
- Over-all challenges affecting the municipality:
- Uncertainty about the status of land ownership especially with reference to state and tribal land prohibits future development and investments.
- Unresolved and competing land claims in the area threaten to destabilize future development.
- Land claims processes take long.
- Dispersed rural settlements making bulk infrastructure provision expensive
- Sprawled development.
- Inadequate land for development.
- Land invasion.
- Unauthorized land use.
- There is an increasing number of informal settlements in areas close to mining and commercial agricultural activity
- Specific challenges affecting the Apel area:
- Dispersed rural settlements making bulk infrastructure provision expensive.
- Majority of land in Apel area is under Traditional authorities
- Land ownership patterns discourage potential investors
- Residential development is uncoordinated, largely due to the inadequate management of land.
- Specific challenges affecting the Burgersfort area:
- Dispersed nature of the Central Business District and inconsistent development- Land invasion.
- Unauthorized land use.
- Increased Commuter and Heavy Vehicle Traffic
- Inadequate road markings and traffic signs
- No or limited on-street parking
- Inconsistent or non-existent pavements, walkways, and other facilities for pedestrians
- No safe street crossings and vehicle/pedestrian conflict
- Unstructured formal and informal trading
- Lack of street furniture
- Uncontrolled informal signage

SUMMARY OF INTERGOVERNMENTAL SPATIAL TRANSFORMATION ACTIONS OR INTERVENTIONS

- The municipality has developed a Spatial Development Frameworks in terms of SPLUMA, which advocate for increased urban densities to reduce sprawl and costs.
- Development and implementation Water Master Plan
- Land acquisition
- The District SDF proposes the establishment of a strong, district driven, Environmental Management Unit / Office that will coordinate all environmental matters within the district in conjunction with the provincial department responsible for environmental affairs and be responsible for the formulation and implementation of the District Environmental Management Plan (EMP).
- Township Establishment and Upgrading of land tenure. Current projects include Tubatse A, Tubatse Extensions, Fetakgomo Extension 2, Mashilabele. Dresden. Portion 6 Hoeraroep.
- About 25 pipeline projects representing 14 100 units have been identified across the district under the Informal Settlements Upgrading (ISU) programme, and a further 17 480 units for the Rural Housing Programme (Sekhukhune SDF, 2018).
- Human settlement Master Plan.
- Enforcement of municipal SPLUM by laws across the district.
- The development and implementation of wall-towall land use scheme will assist with the identified land use challenges affecting communal land.
- Implementation of SPLUMA compliant municipal SDF across the municipality.
- Workshopping of traditional authorities on spatial planning and use management processes, policies, and tools.

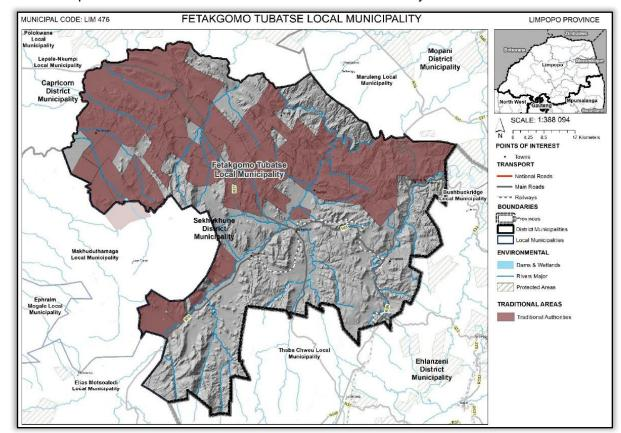
2.5.5. Land Claims and Land Ownership

:



Source: FTLM Land Audit (2018)

The majority of the municipality's settlements are under traditional authorities, who have jurisdiction over about 351 820 ha of land (approximately 62% of the municipality's land area). This shows that municipal authorities need to have continuous communication with traditional authorities to ensure a well-functioning municipality.



The map below indicates the areas under traditional authority:

Source: FTLM Spatial Development Framework (2020)

Land Claims:

The table below indicates the number of land claims as well as the progress in the settlement of said claims (DALRRD, 2024):

LAND CLAIMS	
Number of forms submitted	820
Number of claims submitted	753
Court	6
Deferral	6
Dismissed	77
Financial compensation: Finalized	420
Financial compensation: Not Finalized	27
Land restoration: Finalized	18
Negotiations	180
Phase outstanding	20

Source: DALRRD (2024)

FETAKGOMO TUBATSE LOCAL MUNICIPALITY MUNICIPAL CODE: LIM 476 LIMPOPO PROVINCE Capricom Distric Mopani Municipality Municipality SCALE: 1:388 094 POINTS OF INTEREST TRANSPORT National Roads Main Roads BOUNDARIES District Municipalities Local Municipalities Fetakgomo Tubar Makhudutham Municipality Dams & Wetlands Rivers Major Protected Areas Sekhukhune STATUS OF LAND CLAIM District 00 Gazetted Ehlanzeni Rejected No Clain

The map below indicates the (approximate) distribution/location of land claims as well as the progress in the settlement of said claims:

Source: FTLM Spatial Development Framework (2020)

According to the municipality's SDF, 2020, approximately 60% of the municipal land is under claims. From the data received from DALRRD (2024), we see that claims under negotiation have reduced from (413) in 2017/18 financial year to (180) in the 2023/24 financial year. The reduction means that claims are being concluded which improve investor confidence and the progress of development due to finalisation of land claims. This will improve rural revitalisation which is a big strategic focus). This number is also practically lower since in comparison to claims (20) which are Outstanding and are likely to be pushed to negotiations as well.

Land Availability

Government institutions are at the forefront of large-scale change as they begin to integrate, realign, and improve their efficiencies. These changes are far-reaching and involve the complex areas of financial restructuring, land availability and ownership, operational improvement, organizational development, legal challenges and changes to governance structures. Politicians and administrators also need to interact with the citizenry to gauge the extent of their needs and to ensure efficient and cost-effective service delivery methods. Efficient, effective and well-designed uniform service delivery systems will aid in utilizing the limited resources which is vital in ensuring the future success of the Fetakgomo Tubatse Local Municipality programmes. This is presumably, also part of the long-term intention of

Referral to the Land Claims Court

Fetakgomo Tubatse Local Municipality to introduce and sustain service delivery improvements within its jurisdiction. Interestingly, any Land Audit exercise reveals the relationship of a population to one another through the ownership, management and availability of land as a resource for sustainable development and nation-building.

The municipal land audit report has been prepared and adopted by Council in 2018. However, it is under review in the financial year 2023/24. The land audit covered mainly the townships within the jurisdiction of Fetakgomo Tubatse Local Municipality. The land audit report revealed that, the percentage of land owned by the municipality is only 1.7%, percentage of land owned by the state is 26.92%, percentage of land owned by the private persons is 71.34%, while the percentage for vacant land remains undetermined. The aforementioned percentages are the percentage of the number of properties and not the geographic size of properties. The table below shows the land ownership status as presented above.

Table: Summary of land ownership in terms of the Land Audit Report

CATEGORY	STATUS	
Municipal land audit report	In place, it covered mainly the townships	
**Percentage of land owned by the municipality	1.7%	
**Percentage of land owned by the Private	71.34%	
**Percentage of land owned by the State	26.92%	
**Percentage of Vacant Land	Undetermined	
** This is the percentage of the number of properties and not the geographic size of		
properties.		

Land Invasions

"Land invasion" refers to the illegal occupation of land, with the intention of establishing dwellings/settlement upon it. Land invasions have become an overarching challenge in the municipality. Currently, private/State land is being invaded by communities at an alarming rate. The Municipality is currently gearing to fight against land invasion by appointing a Panel of service providers to assist in Land Invasion mitigation. The rationale behind is to ensure consistent monitoring of municipal land as well as conduct evictions as and when the need arises through the implementation of a court order.

Areas With Land Invasion In Fetakgomo Tubatse Local Municipality

The Municipality owns 1.7% of land as per the 2018 Land Audit Report. These areas are Mecklenburg A and B, Ga-Mapodile, Origstad, Fetakgomo Extension 1, Burgersfort Extension 10, Burgersfort Extension 5, Portion 8, 9, 10, 11 and 12 of the farm Aapiesdoorndraai 298 KT, Tubatse A and Praktiseer Extensions, Portion 2, 3, 4, 5, 6, and 7 Hoeraroep 515 KS. On a daily, the municipality fights against land invasion. In addition to the list in Land Invasion Prevention Strategy 2018, the identified municipal owned land with land invasions within the Fetakgomo Tubatse Local Municipality are as follows:

- Burgersfort Ext 10: Erf 474, 475, 479 and 480
- Mecklenburg A
- Mecklenburg B: Portion 5 of the farm Mecklenburg 112 KT
- Ga-Mapodile: Erf 587, 213, 390 and Erf 603
- Erf 1157 Tubatse A
- Aapiesdoorndraai: Portion 8,9,10,11,12 of the farm Aapiesdoorndraai 298 KT
- Fetakgomo extension 1(Portion 2 Hoeraroep 515 KS)
- Recently, the Municipality has seen new invasions on Portion 5, 6 and 7 Hoeraroep 515 KS, Portion 44 Aapiesdoorndraai 298 KT, Remainder of Aapiesdoorndraai 298 KT.

The Land Invasion Prevention Strategy 2018 is currently under review in the financial year 2023/24. The Municipality currently mitigates land invasion using the PIE Act which requires the court to make a ruling on the eviction of unlawful occupiers and through the appointment of an Anti-Land invasion task team to monitor and prevent land invasion on Municipal land. In addition, the Municipality is on a drive to make awareness on land invasion through publication of notices in the local newspapers, placing notice board on the land prone to land invasion and engagement with Magoshi. Land invasions are highly discouraged and prohibited within the municipal jurisdiction.

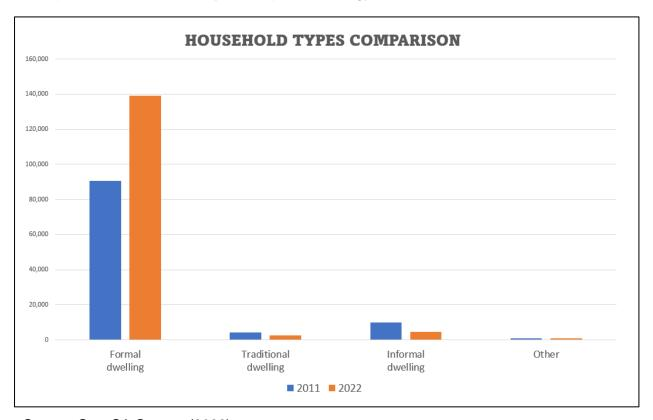
Rationale behind land invasions

Land is a scarce resource that is in high demand with limited supply. The rapid economic growth in Fetakgomo Tubatse Local Municipality due to mining, agriculture, retail, trade and hospitality attracts migration of people from all over South Africa in search of employment opportunities. As a result, economic centres within the municipal jurisdiction increase in population on a daily. Consequently, an increase in population results in a high demand for housing and retail. When the demand is higher than the supply in the housing sector, a gap is identified, and opportunities emerge. Unfortunately, the opportunities that arise from this phenomenon results in land invasion. The following causes have been identified in the Land Invasion Prevention Strategy, 2018 as the leading causes of land invasion within the Municipality:

- Municipal land is not protected or demarcated
- Available land on the market is too expensive for majority of the population
- Unavailability of land within strategic locations
- High property services charges and rates
- Housing backlog
- Municipal townships with no infrastructure cannot be alienated to reduce housing backlog
- Citizens see land occupation as a quick and cheap way to jump the queue or housing waiting list
- Land politicization

2.5.6. Housing Types

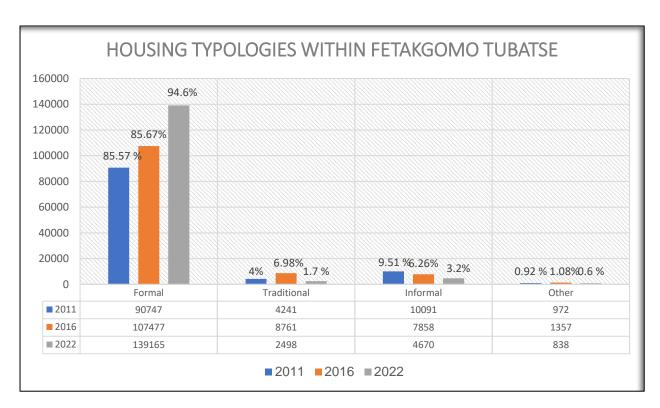
The Municipality has signed a MOU with The Housing Development Agency for development of Townships and RDP housing. HDA is a housing development authority in FTLM. It is worth noting that the Municipality is faced with the highest amounts of backlogs in almost all areas of development and strategic measures are being put in place to fight this pandemic. In the financial year 2023/24 the Municipality has acquired various properties namely Mashifane Extension 2 and 3; Erf 8361 Burgersfort Extension 57; Portion 93 (a portion of Portion 22) Mooifontein 313 KT and Remaining Extent of Portion 11 of the Farm Mooifontein 313 KT. The Municipality plans to acquire more land from the state and private owners for sustainable development to achieve the City Development Strategy.



Source: StatsSA Census (2022)

The housing typology for the municipality consists mostly of formal housing (94,6%). This proportion changed from 2016 to 2022. A small decrease in the proportion of informal settlements has been recorded from 6,26% in 2016 to 3,2% in 2022. This shows progress in addressing the housing backlog). However, the has been a decline in the traditional settlements from 6,98% in 2016 to 1,7% in 2022. This represents a progression in the provision of formal housing through implementation of Rural Densification Programme . The Rural Densification Programme seek to advance spatial transformation and the overall housing trajectory since traditional (often rural) settlements are generally rather isolated and removed from the main urban network (the effects of this discussed in the sections above).

Additionally, the existing housing seems to skew away from higher density types (cluster, flats/blocks of flats, semi-detached) and more towards the lower density typologies which ties back to the sprawl of settlements away from the main urban network which (again) increases the costs of service provision (undermining the quality of said housing) and motivates illegal occupation of land and stresses.



Source: StatsSA Census (2011); Community Survey (2016) and StatsSA Census (2022)

2.5.7. Housing Backlogs

The need for housing within the Municipality is increasing on alarming rate due to the influx of people into town for employment opportunity. The alarming urbanisation is triggered by the thriving of mines around Burgersfort and Steelpoort. The housing backlog in a statistical perspective that there are 16755 (8%) within the municipality. Although all most wards have previously benefited from the RDP housing implementation, about 16755 (8%) households still in need of RDP houses.

The table below shows the housing needs per ward:

WARD NO	PRIORITIES	VILLAGES
01	Housing	Need RDP Houses at Mapareng ,Makgalane
03	Housing	Ward 03
04	Housing	Legabeng Section,-Matxianeng Section,-Malaineng Sections

05	Housing	Mandela	
		1,2,Stasie,Lepakeng,Sedibaneng,London,Madiseng,Thabaneng	
		and Morewane	
06	Housing	Ga-Phasha and Mampuru	
07	Housing	Mashibishane 26, Tsidintsi 35, Mooihoek 95, Kampeng 30, Hollong 40	
		Gowe 28,Frans 53,Legononong 24,Mogoleng 10,Boitumelo 10	
08	Housing	Madikane,Legabeng,Seuwe,Tsokung,Makhwae,Modimolle,Kalane	
		Magabaneng, Nyakela, Mashibiring Makete, Manjekane	
09	Housing	Modubeng village(Sehweting, Makgwahla and Senyatho)	
		Ga-Phala village(Semaneng, Molalaneng, Mafokubje and	
		Matshelapata)	
		Malokela village(Ga-Mampa, Molapong, Phukubjeng, Sekwakwaile	
		and Matshelapata)	
		Sehunyane village(Ka morago Ga-Thaba, Super castle and new	
		stands)	
		Shakung village(Ga-Letolwane Thokwane village	
12	Housing	RDP Houses needed for 2024/25 Mamphahlane 130,Hwashi 60,	
12	riousing	Swale 90, Komana 46, Mpuru 90, Sekiti 50, Mahubane 60, Sehlaku 42	
		Balotsaneng 20, Molongwane 20	
		RDP Houses needed for 2025/26 Mamphahlane 70, Hwashi 30, Swale	
		90,Komana 23,Mpuru 590, Sekiti 30, Mahubane 30, Sehlaku 42,	
		Balotsaneng 16, Molongwane 16	
		RDP Houses needed for 2025/26 Mamphahlane 65, Hwashi 30, Swale	
		45, Komana 23, Mpuru 45, Sekiti 25, Mahubane 30, Balotsaneng 15,	
		Molongwane 15	
14	Housing	Need RDP to all villages	
15	Housing	Molapaneng 400,Ditwebeleng 600,Masete and Mphogo	
		400,Shakung 700,Kgoete 250	
16	Housing	Ga-Mokgotho 100, Maretlwaneng 65, Mamogogolo 126, Lefahla 35	
47	<u> </u>	Ga-Malepe,Penge,Kgopaneng,Maakubu,Ga-Motshana,Moraba,	
17	Housing	Mahlokwane 200 units,	
		Mappea 200 units	
		Manyaka 200units Selala 200 units	
		Mpheti 200 units	
19	Housing	·	
20	Housing	Backlog of RDP Houses 350 RDP backlog	
21	Housing	1190 RDP Houses needed	
25	Housing	Need for RDP Houses at Mareseleng (206), Mashifane (25),	
20	riousing	Mashamothane zone 2 to 8 (366), Mashemong (29), Madiseng zone	
		1 &2 (94),	
26	Housing	Rutseng,Ga-Nkwana,Phiring,Moraba,Tswenyane,Banareng,Lepelle	
27	Housing	The whole ward needs RDP houses	
28	Housing	Ga-Rantho, Ga-Rantho Ntswaneng, Ga-masha, Ga masha matikiring	
30	Housing	900 RDP allocation	
	1	1	

31	Housing	Mangabane & Makgemeng	
32	Housing	Rostock,Mahlabeng,Mooihyk,Ledingwe,Shubushubung,Seokodibeng ,Ga-Phasha37	
34	Housing	Sefateng,Monametse,Ga-Mokgotho,Bogalatladi	
36	Housing	Ga-Nkwana ,Apel,Mooiplaas,Nchabeleng and Strykraal	
38	Housing	800 households needs RDPs and 16 incomplete houses since 2016	
39	Housing	Dibilwaneng,Maroteng, sedulamarabe, Ditlokwe & Sehweleshane/Masehlaneng	

Informal settlements profile (FTLM SDF 2020):

CATEGORY	STATUS
NUMBER OF INFORMAL SETTLEMENTS	10
STATUS OF UPGRADING	Formalization on two informal settlements (Tubatse A, Tubatse B Ext 1, 2, 3,4,5,6,7,8)
PROPERTY DESCRIPTION PER INFORMAL SETTLEMENT	Erf 479 Burgersfort Ext 10
SETTLEWENT	Remaining Extent of Portion 8 of the Farm Steelpoordrift 296 KT (Mashifane).
	Remainder of the farm Eerstegeluk 327 KT (Ga Mapodile).
	Portion 18 and 22 of the farm Aapiesdoorndraai 298 KT.
	Tubatse-A EXT 11: Portion 22 of the Farm Praktiseer 275 KT (the municipality is formalizing this area).
PROPERTY DESCRIPTION PER INFORMAL SETTLEMENT	Tubatse-A Ext 3: Remainder of the farm Praktiseer 275 KT (the municipality is formalizing this area).
	Portion 2 and 13 of the farm Forest Hill 117 KT (Ga Mashishi).
	Portion 5 of the farm Mecklenburg 112 KT (Mecklenburg B)
	Remainder of the farm Hoeraroep 515 KT (Ga Nkoana).
	Portion 2 of the Remainder of the farm Doornveld 781 KS (Mphanama).

2.5.8. Biodiversity

Critical Biodiversity Areas (CBA & ESA) is the collection of sites that are required to meet the region's biodiversity targets, it is thus important that they are maintained in the appropriate condition for their category. Critical biodiversity areas are areas of the landscape that need to be maintained in a natural or near-natural state in order to ensure the continued existence and functioning of species and ecosystems. In other words, if these areas are not maintained in a natural or near-natural state then biodiversity targets cannot be met. Maintaining an area in a natural or near-natural state can include a variety of biodiversity-compatible land uses and resource uses.

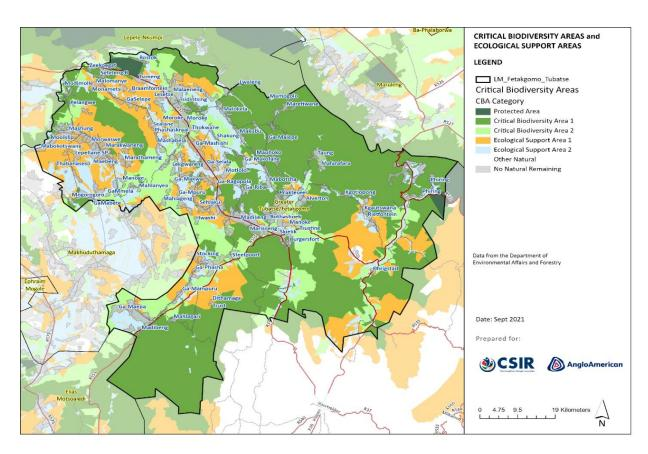
The following table shows the CBA categories in the municipality and the amount of land they cover. CBA 1 covers the largest area in the municipality as it covers 50% of the municipal area. CBA 2 and ESA 2 cover 15% of the municipal area. ESA 1 covers 19% of the municipal area.

Table: Biodiversity areas and land cover

ENVIRONMENTAL CATEGORIES	HECTARES	PERCENTAGE
Critical Biodiversity Area 1	286 331	50.3%
Critical Biodiversity Area 2	83 974	14.7%
Ecological Support Area 1	108 583	19.1%
Ecological Support Area 2	82 792	14.5%
No Natural Remaining	1 671	0.3%
Other Natural Area	1 614	0.3%
Protected Area	4 480	0.8%
Total	569 445	100.0%

The below map indicates the critical Biodiversity Areas and Ecological support Areas by CSIR (2021).

According to the FTLM SDF (2020), "one of the key supporting strategies for growth management is to achieve more efficient utilisation of public transport and to prevent low-density outward expansion and development on valuable environmental areas such as, high potential agricultural land and other important ecological areas. This can be achieved through densification. It is recommended that all vacant stands within the urban and rural edges must first be developed before any outward development are considered. The urban/rural edge "settlement boundary" will be used as a tool to control development within the municipality". Therefore, there is need to densify in line with the FTLM densification policy and spatial development framework to ensure optimum land utilization given that 50.3 % of our land is listed as Critical Biodiversity Areas.



Folder: D:\MCDP_Anglo\Evidence_MCDP\ArcHapPro_Projects\Fetakgomo Tubatse project

Rivers

The area is covered by a number of rivers and streams, providing habitable areas along it and its branches. The municipality's current Integrated Development Plan (IDP) seeks the conservation of its natural environment, and one of the objectives identified for the achievement of this goal is the protection of groundwater quality and river systems for water supply to communities. This is because the rivers are the key source of drinking water for the many communities that do not have access to piped water. The following are the rivers within the municipality: Groot-Dwarfs; Klein-Dwars; Steelpoort; Tubatsane; Moopetsi; Spekboom; Mabitsana; Tshwetlane; Hodupong; Matadi; Mabogwane; Olifants; Motse; Monametsi; Pelangwe; Mohlaletsi; Ohrigstad; Vyehoek; Mantshibi; Waterval; and Eloffspruit.

The rivers and watercourses within the municipality flow into various dams within and around the Fetakgomo Tubatse Local Municipal boundary, stretching into dams in other municipalities. This shows that the water system within the municipality is not isolated, it is a system that functions together with the watercourses in its neighboring municipalities. Implications for land use management:

No agricultural activity should take place closer than 32 meters from any riverbank. Developments below a dam wall, must take cognizance of the dam failure flood line.

No development within the specified flood line and where the integrity of a riverbank may be compromised.

Dams

Dams within the municipal area are the following:

Tubatse Dam; Tweefontein Mine Return Water Dam; Richmond Dam; Lepellane Dam; and Vlakfontein Dam. Implications for land use management:

- Existing settlements should be encouraged to relocate outside of these flood lines.
- No future settlements within the 1:100-year flood line and dam failure flood lines.
- No development should be closer than 32m from the high-water mark of any unprotected dam, until such time as the Disaster Management Plan identifies settlements that are at risk of being flooded.

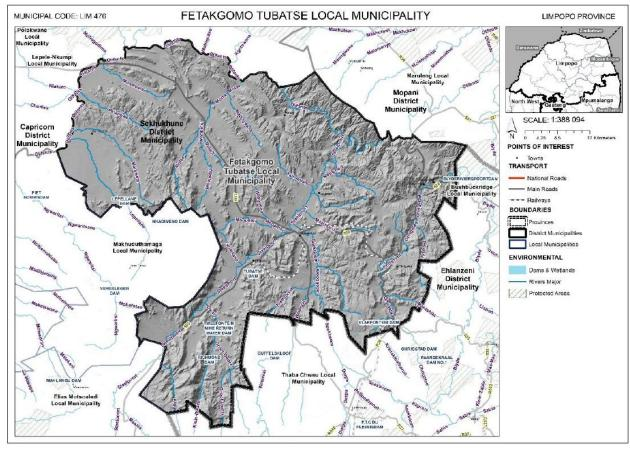
Wetlands

Wetlands occur as individual endorheic pans, linear riverine systems, slope depression, flat and fringe wetlands. All wetlands are temporary – i.e., filling up briefly after summer rains. Pans are of ecological importance in arid regions for their ability to hold water and often unique associated biota. A large amount of mining activities within the municipal area may pose a threat to natural wetlands and should be very carefully managed.

Hydrology

To sustain the growth of specific riverine ecosystems adequate water flow and good quality water are required. The integrity of aquatic habitat and water quality are major determinants of the biological communities in a system. The biological integrity of the system will be adversely affected if for a number of reasons habitat is lost or degraded. Thus, habitat availability and diversity are important in supporting diverse biological communities and provides an indication of the current ecological integrity of an ecosystem.

Map 4-11: Hydrology

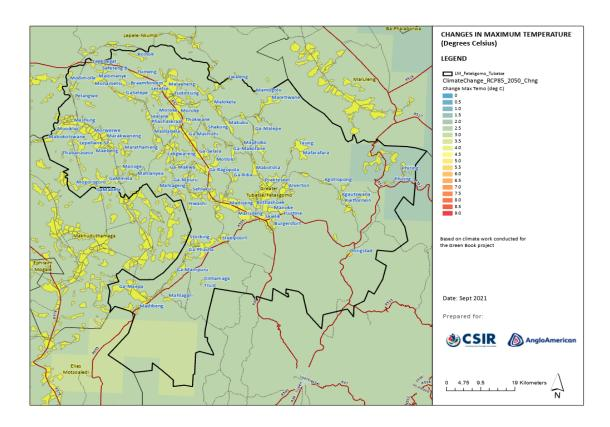


Source: (DWS, 2007)

Climate

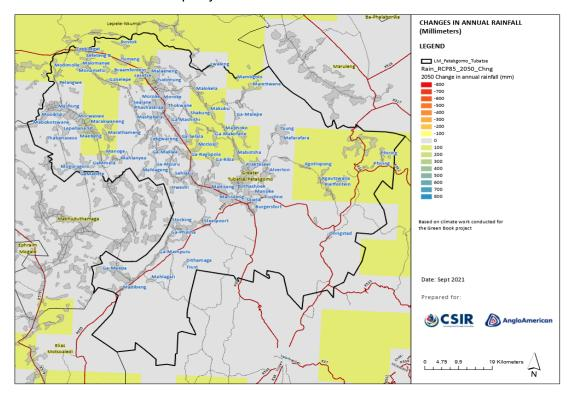
Temperature

The minimum annual temperature in Fetakgomo Tubatse Local Municipality varies largely between 4.1°C - 8 °C, whereas the maximum annual temperature varies largely between 25.1°C - 31°C. The following maps show the changes in weather temperatures in the municipality. The change in the number of considering the RPC 8.5 low mitigation scenario reflects for 2050 the expected increase in maximum temperatures over the region.



Rainfall

Rainfall occurs mainly during late summer (February) and can be highly unpredictable, with rainfall patterns within the municipality being highly variable. 63% of the Limpopo Province is occupied by the rainfall class of 401-600 (mm a^{-1}) (ARC-ISCW, 2005) which is the range in which most of the local municipality falls.



Air Quality

The Air Quality Act is there to protect the environment by providing reasonable measures for the protection and enhancement of the quality of air in the Republic. The Act aims to prevent air pollution and ecological degradation as well as securing ecologically sustainable development while promoting justifiable economic and social development. Air pollutants are defined as substances which, when present at high enough concentrations, produce significant negative impacts on people and/or the environment. The main or key pollutants that are likely to be detected in the district include SO2, NOX, CO, PM and VOCs. The origin and health impacts associated with these pollutants will be discussed in a later chapter.

The Tubatse Local Municipality is found in the Northern eastern part of the district. The main towns in the area are Burgersfort and Steelpoort. The main activity in this area is the mining of chrome and platinum. There are also three chrome smelters in the area. This then means that the area is likely to have air pollutants like sulphur dioxide, nitrous oxides, chromium (VI) and particulate matter. There is also significant traffic in the area due to the transportation of minerals which introduces a substantial pollution from the vehicles. Other pollutants like pesticides can also emanate from the farms around Ohrigstad towards Burgersfort, of which the extent has not yet been determined.

One key element, which is of paramount importance for the Fetakgomo Tubatse Local Municipality is to put real time air pollution monitoring measures in place as soon as is practically feasible, so as to determine the extent of the problem and/or the concentrations of air pollutants in the area of jurisdiction, since air pollution has economic and social implications. This will also allow for accurate dispersion modelling. Currently, the district has three passive air quality monitoring stations which are being monitored by an independent company. The pollutants being monitored include SO2, NOX and Fallout dust. The results that are being obtained indicate the following:

Surface pollution

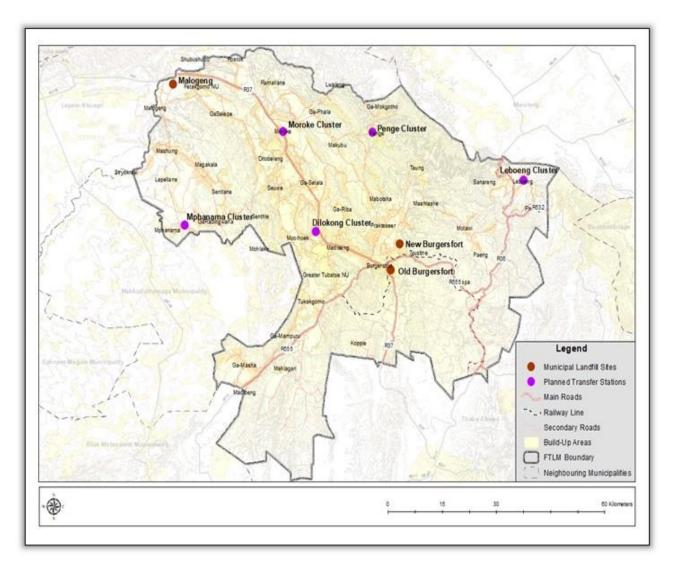
FTLM is conducting waste management awareness and cleanup campaigns within its jurisdiction, and in a process to develop the new Burgersfort Waste Disposal Site in the Burgersfort Area to accommodate disposers to minimize traveling costs. The figure below shows municipal landfill sites (old and new) in Burgersfort and the other one in Malogeng. The planned transfer stations are located in Leboeng, Mphanama and Dilokong cluster.

Waste management services within Fetakgomo Tubatse Local Municipality (FTLM) involve waste management awareness and education, recycling initiatives, waste collection, clearing of illegal dumps, storage, transportation, disposal of general waste as well as monitoring, enforcement of by-laws and relevant legislations. The services are intended to eradicate illegal disposal of waste, the deleterious effects of waste on human health and the natural environment. However, the municipality still experiences unauthorized disposal of waste, especially in areas that are not receiving the waste collection, along main roads, and informal business outlets.

Refuse collections are done in the following areas:

NO	AREA	WARD NO
1	Burgersfort	Ward 18 & 31
2	Bothashoek	Ward 20
3	Gowe and Mooihoek	Ward 7
4	Praktiseer Ext 2, 3 and 4	Ward 13 & 30
5	Riba Cross	Ward 4
6	Steelpoort	Ward 31
7	Mapodile	Ward 2
8	Mohlaletse	Ward 3
9	Strydkraal A	Ward 36
10	Strydkraal B	Ward 37
11	Ga-Nkoana	Ward 36
12	Mabopo	Ward 36
13	Ga-Nchabeleng	Ward 36
14	Apel	Ward 35
15	Mashilabele	Ward 38
16	Driekop Post Office- Maditameng	Ward 7 &19
17	Ga-Mashishi	Ward 15
18	Mashifane Park	Ward25
19	Mashung, Mabopo,	Ward 36,
20	Alverton	Ward 23
21	Dreseden	Ward 24
22	Lerajane	Ward 39
23	Appiesdoringdraai Motaganeng	Ward 18
24	Ohrigstad	Ward 01
25	Mpahanama	Ward 37
26	Atok	Ward 34

Old mining areas such as Penge, Taung, and Krommelenboog etc are regarded as the most hazardous areas due to the asbestos remains exposed either by rain or life stock. Emphasis must also be made on the mines and agricultural activities that are currently taking place in the area in making sure that they are restricted from using hazardous chemicals that might result as a threat to the environment. There is a need for the Municipality to develop Environmental management policy and strategy in making sure that the environment is managed properly.



Source: FTLM, 2024

2.6. ECONOMY ANALYSIS (LOCAL ECONOMIC DEVELOPMENT)

2.6.1. **Context**

The Constitution of the Republic of South Africa, 1996 (Act 108 of 1996) mandates that municipalities must structure and manage its administration, budgeting and planning processes to give priority to the basic needs of the community, and to promote the social and economic development of the community.

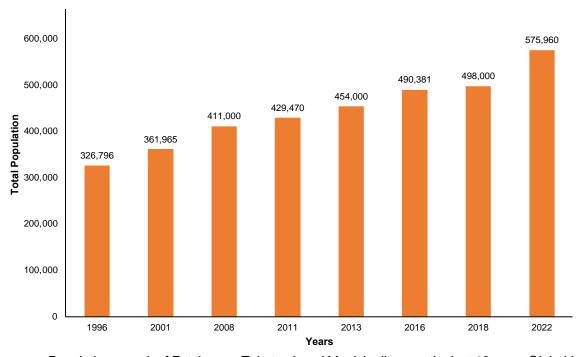
This section provides a synopsis of the municipal economy assessment and highlights its competitive and comparative advantage. Although Fetakgomo economy remains predominantly rural, the current key economic drivers present a great potential for the improvement in the economic conditions of the general community of the Fetakgomo Tubatse Local Municipality

The municipality's economic activity centres on the main movement and settlement clusters identified in the previous sections (most intensely along the R555 and R37 close to Burgersfort and Steelpoort).

2.6.2. **Population Profile**

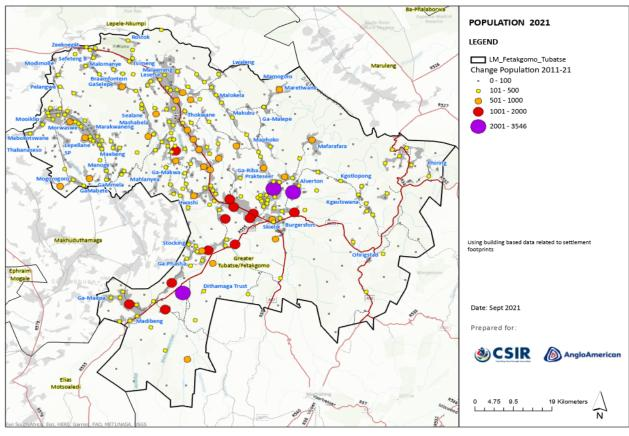
Population growth

Since the establishment of the FLTM in 2016 there has been an increase in population of 14.9 percent from 490,381 in 2016 to 575,960 in 2022. Over the intercensal period, 2011 to 2022, South Africa has observed an increase in population by 16.6 percent , however FLTM population increased by 25.4 percent. The high increase could be attributed to exclusion of other municipalities before the 2016 amalgamation of Fetakgomo and Greater Tubatse local municipalities. The high population growth implies that there are more births or more migration into FTLM. Consequently, the municipality needs to plan adequately for services provision so that both the quality and the quantity of services matches the increasing population. There should also be deliberate efforts to accelerate job creation opportunities and other youth empowerment programmes in FTLM.



Population growth of Fetakgomo Tubatse Local Municipality over the last 16 years Global Insight, (2023)

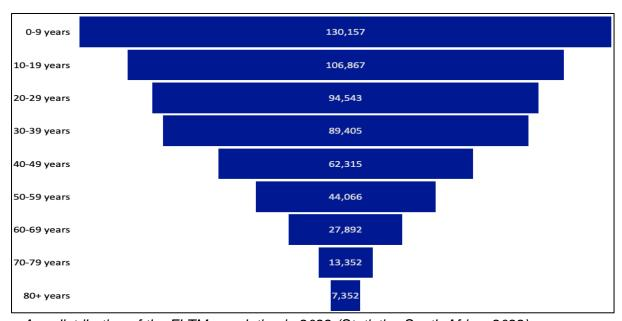
The figure above indicates that the areas of largest population growth for example at Praktiseer and Alverton area has experienced some large increase in population change.



FTLM Population Changes from 2011 to 2021 (CSIR Evidence Document)

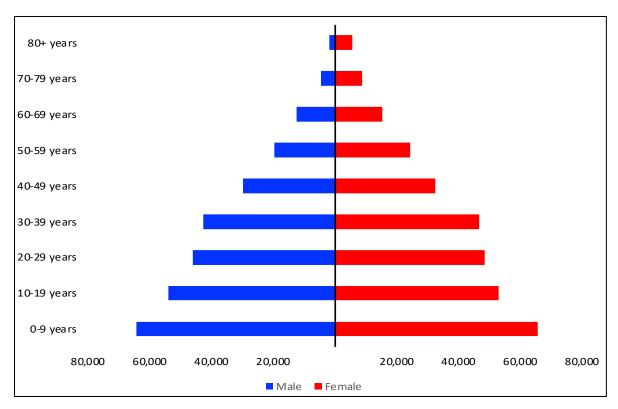
Population Structure

FTLM population structure is dominated by youth as it is more imbalanced towards the youth population (<35 years of age). The highest population concentration is on the years below 9 years, for both males and females. The total population contribution of the below 19 years' age group is about 237,047 people which is approximately 41.1 percent of the entire FTLM population (Fig. 2-3). This indicates that the composition of the population is growing especially among infants, teenagers and youth. Demand for expenditure on schooling as percentage of total budget will therefore be high. This requires that the municipality in collaboration with other stakeholders be able to provide support mechanisms towards basic education as per the norms and standards of education. This includes adequate schools to avoid overcrowding and to also provide transport in areas that fall outside the acceptable norm of 5km radius to public schools. Proper school facilities and improved equipment to enhance sound and effective learning should also be provided e.g., Computers and Tablets. The learners should have access to minimum sets of textbooks and should also have access to learner ratio 1:40 and 1:35 in Primary and secondary schools respectively.



Age distribution of the FLTM population in 2022 (Statistics South Africa, 2022)

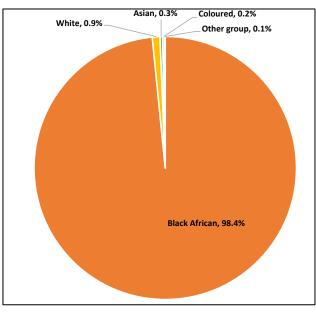
Based on the 2022 census data, 52.1 per cent of the population in FTLM are female, while 47.9 per cent are male. There is no great disparity in the male and female population based on age, however female population exceed male population in all the categorised age groups, except for 10-19 years (Figure 2-4). The imbalance can be attributed to large numbers of males who migrate to other provinces to look for work opportunities. As a result of the rural nature of FTLM, there are still persons who work in other provinces such as Gauteng and only come back home monthly or bi-monthly to see their families. In addition, this scenario depicts that there might high presence of female headed households in the municipality. Thus, there is a need to develop programmes that target women to create self-employment and educational opportunities where possible.



Gender profile of FTLM in 2022 (Statistics South Africa, 2022)

Population Groups and Language

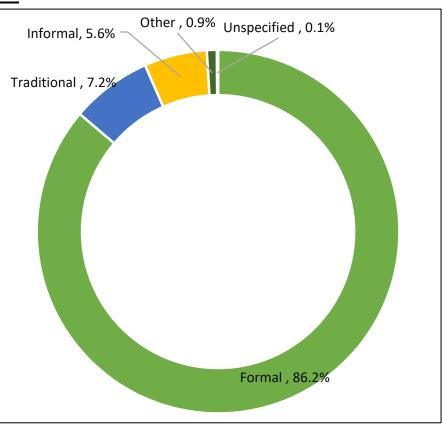
Majority of the population in FTLM are black Africans (98.4 per cent) and Sepedi speaking (92 percent). The remainder 1.6 percent comprises Whites (0.9 percent), Asian (0.3 percent), Coloureds (0.2 percent) and other groups (0.1 percent). This could be attributed FTLM villages being under tribal authorities (Figure 2-5). The 1% of the Whites, Indians and Coloureds are confined to the main towns in the municipality and mining areas.



Population group of the FLTM population (South Africa Census, 2022)

2.6.3. Households

According 2016 to community survey, FTLM comprise of 387 villages with 125,361 households. The average household size was estimated to be 3.9 with 44.9 percent female headed. Approximately 86.2 percent of households in FLTM dwell in formal dwellings made up of either brick, concrete or block, some are townhouses, or a flat. About 7.2 percent live in traditional dwelling compared to 5.6 percent who live in informal dwellings such as shacks, while

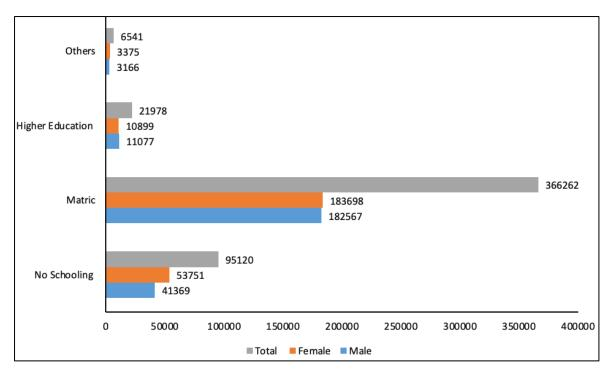


Main dwelling of households (Statistics South Africa Community Survey, 2016)

0.9 percent lived in other kinds of housings and 0.1% never specified. Further, 82.4% of the inhabitants of FLTM live in their own dwellings.

2.6.4. Education

Based on the 2016 census data, 19.4% of the population in FTLM have no schooling, while 74.8% are in school pursuing matric education while 4.5% were in higher education. This could be attributed to the high percentage of individuals who are aged below 19 years and below.



Education status of FLTM population

Further, the education status of the FTLM population adults aged above 20 years was determined in 2016, and 16.2 Percent had no schooling, 24.4 percent had attained the Matric while 6.2 percent had a higher education qualification¹.

According to the Fetakgomo Tubatse LM IDP (2019/20), there are 247 schools (primary and secondary) situated in the LM. Steelpoort, Ohrigstad and Burgersfort each have one government primary school. The IDP indicates that it is the norm for rural or semi-rural areas to have a high prevalence of primary schools since many pupils leave school at an early age to find employment to assist and support the family. The privileged scholars, who can afford to further their education, either attend the secondary schools in the area or secondary schools located in larger towns outside the region.

Although there appear to be a significant amount of school infrastructure, supported by reasonable scholar transport, sizeable learners do not complete secondary education. The mean years of schooling in FTLM was only 7.91 years in 2019. Although this has improved in recent years, and though it is better than its competitors, the reality is that it shows that a significant amount of people drops out before completing schools, in most cases in Grade 7 or 8 contributing to the low literacy rate of 72.5% in 2019. According to SDM, one of the factors that contribute to low quality of education in the district is the learner/teacher ratio and class size, where smaller classes are considered beneficial as they allow teachers to pay attention and meet the needs of individual learners. There are 4575 teachers within the 375 schools with a total of 14,521 learners at a student-teacher ratio of 32:1, which is considered high and had been increasing between 2016 and 2018. It had further been reported that public schools,

-

 $^{^1\} https://municipalities.co.za/demographic/1243/fetakgomo-tubatse-local-municipality$

particularly the ones in rural areas, lack educators. The table below gives a picture of the findings for 2016 community survey.

2.6.5. **Poverty and Income**

Average household income

The annual household income in FLTM is R14 600, which is similar to the Limpopo provincial average. This average household income is half the national average of R29 400. Annual individual income is, however, higher, averaging R57 500. This is double the district, provincial and national average of R30 000².

National poverty headcount ratio is the percentage of the population living below the national poverty line(s). The table below indicates comparison of poverty in the Sekhukhune District and Fetakgomo Tubatse is the highest.

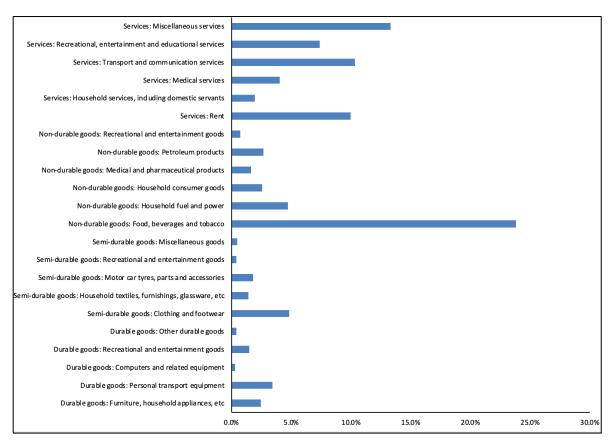
Poverty Headcounts:

MUNICIPALITIES	2011 CENSUS		2016 COMMUNITY SURV	
	Poverty	Poverty intensity	Poverty	Poverty intensity
	headcount		headcount	
Sekhukhune	11.3	41.6	13.6	42.4
Ephraim Mogale	10.3	41	13.1	41.5
Elias	8.5	41.3	10.9	42.3
Motsoaledi				111
Makhuduthamaga	12.2	41.4	15.3	42.5
Fetakgomo	9.6	41.3	14.7	41.5
Tubatse	13.5	42.2	14.2	42.9

Household Expenditure

-

² Chrichton 2021 (An Interactive Community Profile Fetakgomo Tubatse Local Municipality Limpopo Province. Part A: General Profile)

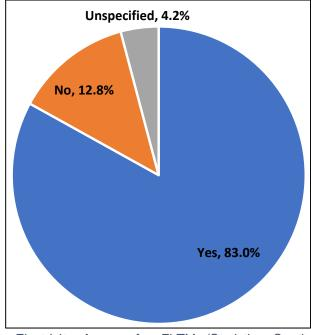


FTLM Household Expenditure Categories

2.6.6. Access to Basic Services

Energy Access

Fetakgomo Tubatse Local Municipality FTLM is not the electricity Authority nor Provider; this is the sole competency of ESKOM. The municipality is responsible for the coordination of the service by making sure that communities are consulted and by compiling a priority list. The only provider of electricity in the region is ESKOM, which has installed basic infrastructure to provide electricity to the communities. For most part, the rural population has no electricity. Lack of access to electricity to some villages poses a problem to the municipality as it impacts negatively on local economic development and community projects. Plans underway for the municipality to start positioning itself and applying for electricity authority during the financial year under



Electricity Access for FLTM (Statistics South Africa Community survey, 2016)

review. DMRE has developed a District Wide Energy Master Plan which will also assist in fast

tracking electrification of villages within the Municipality. The Municipality partially meet the millennium development goals on 90 villages and new settlement. The municipality is having a major challenge of old villages without electrification of 28117 need to be electrified, 13811 are households needing post connections.

Approximately 83% of the residents (107,770 Households) of FTLM have access to electricity while 12.8 percent have no access.

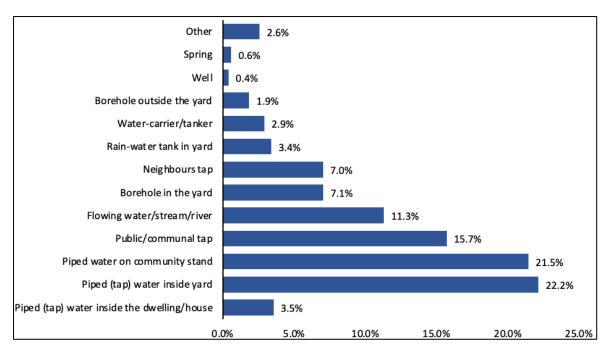
The main sources of fuel used for cooking by the Households in FTLM are electricity from the mains (66.4%), wood (23.3%) and paraffin (8.4%). The remaining population utilise gas, solar and other sources of electricity.

The Municipality introduced operation mabone program with an aim to accelerate household connections and to eradicate the backlog. The Following villages are benefiting from the Operation Mabone program as phase one: Sekopung; Makofane; Pidima; Makgalane; Banareng; Makopung; Taung; Matokomane; Marketizing; Dithamaga; Leboeng; Buffelshoek; Koppie; Mokutung; France; Mandela Park; Kampeng; Maputle; Dibakwane; Barcelona. Phase two of the program includes the following villages: Mashamuthane south; Mashamuthane west; Vodaville; Mountain view; Praktiseer extension 3; Praktiseer ext 11; Khalanyoni; Dithabaneng; Phelindaba; Riverside; Tswelopele park and Pakaneng.

Access to Water

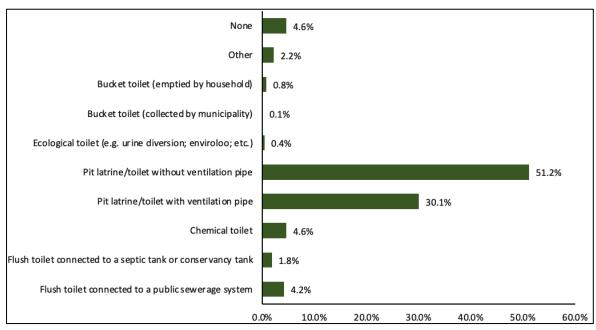
About 63% have access to water provided by a regional or local service provider. Given this situation, 39% of households obtain their water from rivers and other sources. Seen in totality, these figures are alarming due to the findings of a recent study of water supply in rural South Africa. The study highlighted a pressing need for proper water treatment based on active monitoring of water sources, given the level of contaminants in the water used by rural communities.

About 22.2% and 21.5% of the households depend on piped water inside yard and piped water on community stand respectively.



Main source of drinking water in FTLM: (Statistics South Africa Source Community Survey, 2016)

Access to Sanitation



Sanitation Facilities in FLTM (Statistics South Africa Community Survey 2016)

In addition to water supply concerns, only 10.6 percent of households have access to flush or chemical toilets, leaving most households to rely on pit toilets (81.3%). The latter is above both the provincial (73%) and national (30%) figures. Similarly, most households (90.4%) have to dispose of their own refuse. This underscores the likelihood of poor environmental health outcomes and the potential for water contamination in the community.

Access to Refuse Removal

Fetakgomo Tubatse Local Municipality is rendering waste collection services through a contracted service provider in Burgersfort, Praktiseer, Steelpoort, Ohrigstad and Ga Mapodile. Waste collection at Apel, Strdkraal A and B is done in house through Municipal resources (trucks and operators). The Municipality has also placed skip bins at strategic points along the R37 road which are being collected weekly by the Service provider as per the drafted and communicated waste collection schedule.

In line with the Back to Basic approach, the Municipality is in the process of extending the waste collection scope to other rural villages and has already started in Strydkraal with other villages having been identified as well. There are also initiatives that the Municipality has planned and are at an advance stage that relates to implementation of cleaning and clearing of town project to promote healthy and habitable environments.

Approximately 76.17 percent damp their own refuse while 10.5 percent dump or leave rubbish everywhere (Table 2-3). Only 9.65 percent are removed by local authority/ private company/ community members weekly.

Refuse Removal for Household's weight:

REFUSE REMOVAL	HOUSEHOLDS	PERCENTAGES
Removed by local authority/private company/community members at least once a week	12095	9.65
Removed by local authority/private company/community members less often than once a week		0.70
Communal refuse dump	2835	2.26
Communal container/central collection point	228	0.18
Own refuse dump	95483	76.17
Dump or leave rubbish anywhere (no rubbish disposal)	13133	10.48
Other	705	.0.56
Grand Total	125361	100.0

Statistics South Africa Community survey (2016)

It is estimated that 40,053 (95%) households in the Apel region have no formal refuse removal services. They tend to use dongas, forests, open spaces and own created refuse dump. The widespread inadequacy of formal refuse removal services in the municipal area poses a health hazard to the rural communities-it is particularly a problem for businesses. Also worth noting is that there was formal waste collection in four piloted wards, but it has since been abandoned due to reluctance of households to pay the service fee. The collection of the 4 wards

started in 2009 as a pilot project which started as food for waste and the programme was phased out in 2010.

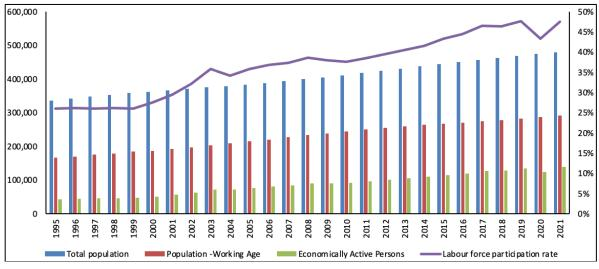
The current recycling programmes are in a very small scale because of lack of understanding of the long-term benefits of recycling by waste generators and the education of the public. A portion of the landfill next to the gate at Burgersfort is used for recycling. The recycling activity is an initiative of a private contractor. Employees of the private contractor reclaim from the workface and transfer the material to the recycling shed. This is a small-scale recycling due to the contaminated material that is collected from the household/businesses and transported in a compactor or truck mixed.

2.6.7. Employment Opportunities

The employment status of the population has a variety of important implications. Economically active and employed persons (EAP) can contribute to the overall welfare of a specific community by paying their taxes, looking after the youth and aged and stimulating the economy. However, should a community have a large number of economically inactive and/or unemployed persons, the burden on the EAP of that community is amplified.

Labour Force Participation rate

The graph below presents the labour force participation rate in Fetakgomo and Greater Tubatse from 1995 to 2016 and the Fetakgomo Greater Tubatse Municipality from 2016 to 2021 after amalgamation. The annual percentage increase in the Working age population is 2.59% while economically active persons has increased by 8.51% annually. As a 2012, approximately 61% (292,145 people) of the FTLM population were of working age, however only 138,855 individuals were economically active. The labour force participation has experienced an annual average increment of 3.51%, resulting in 48% in 2021 (Figure 2-12). However, in 2020, the labour force participation declined due to the impact of COVID-19 on employment opportunities particularly in the service industries.

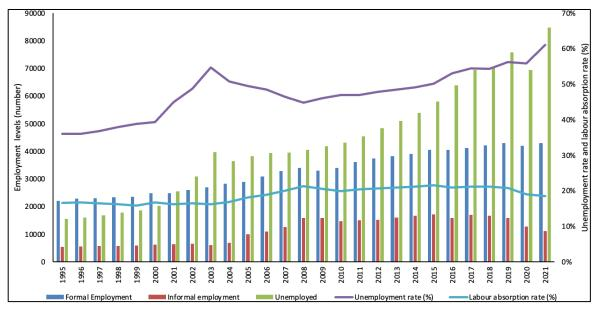


Labour force Participation rate

Unemployment rate and labour absorption rate

The national unemployment rate continues to be higher than 25 percent despite the various efforts to reduce it. Unemployment has been highlighted as a key policy issue in various government economic policy documents like the National Development Plan (NDP), the New Growth Path and the Limpopo Development Plan (LDP) The LDP is aligned to the NDP and accepted the NDP target of reducing unemployment in 2019 to 14 percent and to 6 percent in 2030. In FTLM, the employment in formal sector has steadily increased over the years increasing from 22, 138 in 1995 to 42997 in 2021. Employment in the informal sector has continuously increased in FTLM however there was a decline in 2020 and 2021 and this could be attributed to the impact of COVID-19 on the informal sector that resulted in decreased

employment in the sector. The unemployment rate has increased over the years from 36% in 1995 to 61% in 2021 while the labour absorption rate had increased from 17 percent in 1995 to 22 percent in 2019, however it declined to 19% in 2021.



Unemployment rate and labour absorption rate in FTLM

To address these unemployment and growth challenges, proposals are under consideration to establish a special economic zone (SEZ) within the municipality, which is mainly aimed at mineral beneficiation. It is estimated that this SEZ will result in a R25 billion investment across a number of sectors and will create approximately 8 000 jobs. Two thirds of this envisaged investment (R17 billion) is linked to a single project to build a platinum refinery.

Within the context of the SEZ, the municipality has identified five broad opportunities to support local development through its Integrated Development Plan. These include mining investments to extract the extensive mineral resources in the area, land availability, tourism, private sector funding, and infrastructure investment linked to job creation.

2.6.8. Land Use and Management

The FTLM is situated on fertile soils alongside the Lepelle, Leppellane and Spekboom Rivers, offering great agricultural potential. Land use within the FTLM is dominated by subsistence farming. It is also becoming apparent that land is growing increasingly scarce in the municipality, within the urban, rural and semi-rural areas equally. FLTM has recognized this as a challenge and has prioritized the issue. This is particularly significant given the growing importance of agriculture, mining, and tourism – all potentially conflicting land uses – to the FLTM economy.

The land issue in FLTM is governed by a dual system. Under the traditional system, land allocation (and, therefore, land use) is the prerogative of tribal council – and this system

dominates in much of the municipality's formal towns and, to some extent, the adjacent townships. The traditional system is rendered more complex by the fact that each of the traditional authorities in the area has its own unique land use management system. In general, however, each traditional authority allocates land to a subject for either residential use or subsistence farming. In addition, subjects would also have unlimited access to communal grazing system, however, is becoming increasingly difficult to maintain, given the growing demand for land (for s range of purposes). Furthermore, the traditional land use management system is unwritten and therefore often subject to interpretation.

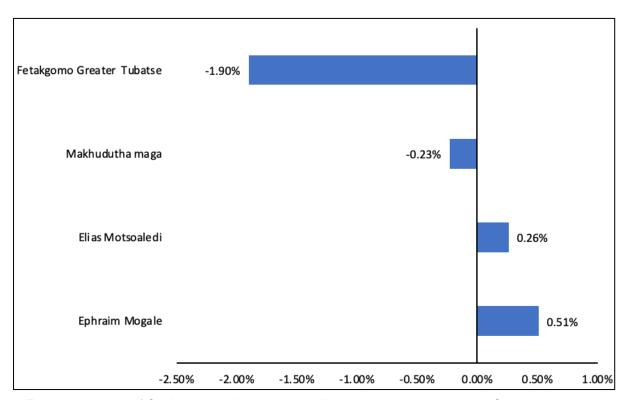
In recent years, the boundaries between different traditional authority areas have become increasingly blurred. This has led, in part, to the lodging of competing land claims in many parts of the municipality. It has also led to the growth of informal settlement activities within some traditional authority areas. This is especially prevalent around district growth points like Burgersfort and Atok and is undoubtedly a reflection of economic migration towards potential centres of economic activity.

There is a latent tension between the traditional (tribal council) and modern (legalized) land use management systems. There are also several competing land claims in the area, which have not been resolved by the Department of Rural Development and Land Reform (DRDLR) in Sekhukhune District. Finally, as the FLTM economy boom, there is likely to be competing land demands by the different economic sectors. If the district population grows in response to this foreseen economic boom, domestic demand for (commercial and residential) land will become a competitor in this arena as well.

2.6.9. **Economy**

The Fetakgomo Tubatse Municipality is the largest municipality in the Sekhukhune District with higher poverty rates albeit the local economy is driven by the mining sector and agricultural activities. The district is driven by the large domination of the mining activities which further contribute to the province at large. Within the Fetakgomo Tubatse LM, the northern section of the LM has the most marginalised economy of the region and has very little to no economic base. However, with the development of mines in the LM, the area has started to benefit economically mines in many ways (2019/20).

According to the IHS Market regional explorer version 2142, the economic growth in the municipalities within the Sekhukhune district between 2010 to 2020 was -0.34%. While both Elias Motsoaledi and Ephraim Mogale, experienced a positive economic growth, between 2010 to 2020 while FTLM had the lowest and negative economic growth of -1.90%.

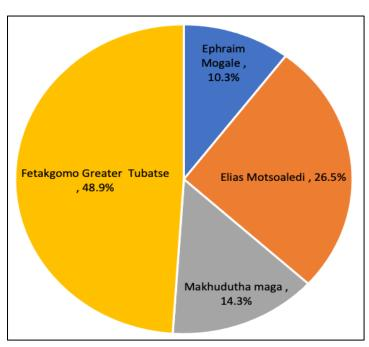


Economic growth of Sekhukhune district municipalities between 2010 to 2020, Source 2023-2024 IDP plan for EMLM.

The IHS Market regional explorer version 2142 further predicts that FTLM will achieve the highest economic growth of 8.14% between 2020 and 2025. Makhuduthamaga Local Municipality is expected to achieve the second highest average annual growth rate of 4.03% while Elias Motsoaledi is expected to have an average annual growth of 3.34%. On the other hand, the region least economic growth within this period is expected in Ephraim Mogale Local Municipality with an average annual growth rate of 3.08%.

Gross Domestic Product (GDP)

The Gross Domestic Product (GDP), an important indicator of economic



Gross Domestic product of Sekhukhune district Municipality (IHS Market regional explorer version 2142)

performance, is used to compare economies and economic states. Gross Domestic Product by Region (GDP-R) represents the value of all goods and services produced within a region, over a period of one year, plus taxes and minus subsidies. The Limpopo province (LP) contributed 7% to the National GDP of R4.65 trillion in 2018, ranking number eight in terms of

GDP contribution with a GDP per person R59,283. In 2017, Sekhukhune district contributed to 0.88 percent of the national GDP and 12.2 percent of the Limpopo's GDP. The contribution of the local municipalities to Sekhukhune district's GDP is presented in Figure 3-2. FTLM contributes the highest GDP to the district's economy at 48.9 percent.

Atok and Apel represent the most prominent settlement areas in the western extents of the municipality and Driekop, Burgersfort, Steelpoort and Orichstad in the eastern parts. Due to the concentration of mining activities along the R37 and R555 (Dilokong Corridor), the Municipality functions as a strong economic centre within the SDM. As such, mining is not only the major source of employment and economic growth within the municipality, but also in the district.

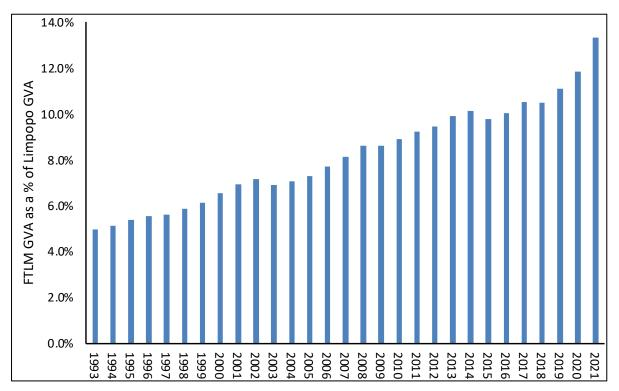
Minerals found within the Municipality include platinum, chrome, vanadium, andalusite, silica and magnetite. The current and planned expansion of mining activities within the LM is placing extreme pressure on the environment and is resulting in land use conflicts with other uses such as agriculture. Retail, trade, services, and agriculture also contribute to the municipal economy. Agricultural products cultivated in this area include citrus, vegetables, corn, and maize. Livestock farming includes cattle, goats, and game.

With over 20 active mining operations in the area, the main economic activity in Fetakgomo Tubatse is linked to extracting platinum and chrome, which in turn contributes to nearly half of the district's total gross domestic product (GDP). Notwithstanding this activity, as is the case in most rural communities, unemployment is a major concern, with pre-COVID-19 pandemic employment standing at just 23% — compared to 27% provincially and 39% nationally. This may be indicative of a weak economic base combined with a large portion of the population (38%) (ages below 15 and above 60) who are generally not considered economically active due to their age.

Gross value added (GVA)

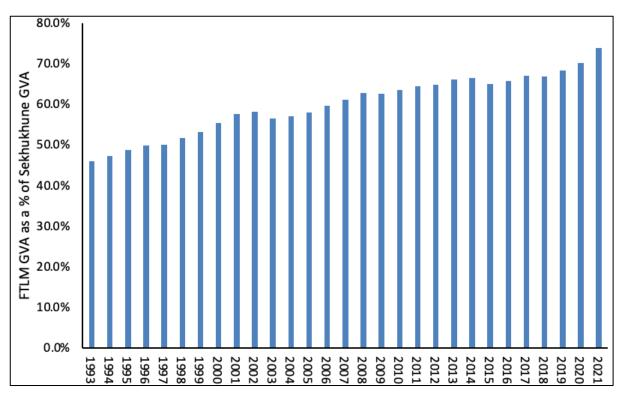
GVA is the output of the country less the intermediate consumption, which is the difference between gross output and net output. GVA is important because it is used in the calculation of GDP, a key indicator of the state of a nation's total economy. It can also be used to see how much value is added or lost from a particular region, state, or province. At the national level, GVA is sometimes favoured as a measure of total economic output and growth over GDP or gross national product (GNP). GVA is related to GDP through taxes on products and subsidies on products. It adds back subsidies that governments grant to certain sectors of the economy and subtracts taxes imposed on others.

FTLM has been contributing to the GVA of Limpopo province over the past years at an increasing rate. As observed in Figure 3-3 since the formation of FTLM, the contribution to Limpopo GVA has increased from 10.04 percent to 13.3 percent in 2021.



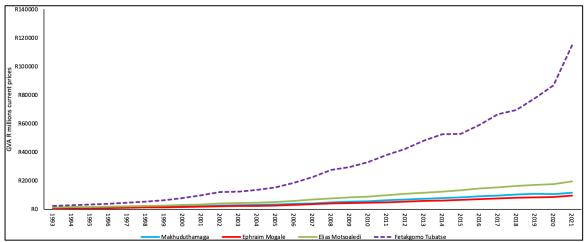
FTLM GVA as a percentage of Limpopo province GVA

FTLM contributed 65.7 percent to Sekhukhune GVA in 2016, and her contribution to Sekhukhune district has increased over the last years with 73.9 percent of the district's GVA being from FTLM in 2021.



FTLM GVA as a percentage of Sekhukhune district GVA

The GVA of FLM has been increasing over the past years in comparison to other municipalities in Sekhukhune district. And as observed in the figure below, in 2021 FTLM GVA in million Rands was R114 656 compared to R19,498 million of Elias Motsoaledi, R11,506 million of Makhuduthamaga and R9489 million of Ephraim Mogale municipality.



GVA in million Rands of the Greater Sekhukhune Municipalities

Further we assess the specific contribution of each sector to FTLM in terms of income and production from 1996 to 2021 (Table 3-1). Overall, the primary sector contributes the largest share (R84,728 millions), followed by the tertiary sector (R16,514 millions) while the secondary

sector contributes the least (R13,415 millions) to FTLM GVA. At specific industry level, the mining and quarrying sector is the largest contributor with the least being electricity, gas and water industries. This implies that the mining sector is the cornerstone of the FTLM economy.

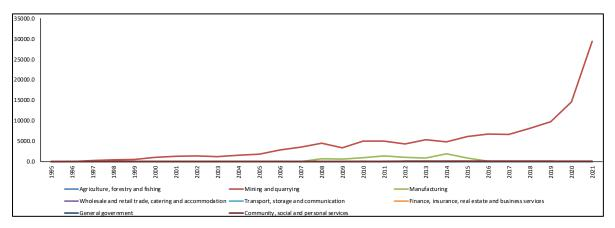
GVA by sectors Income & Production - Regional Output and **GVA** at basic prices by industry in million Rands current prices

SECTORS			YI	EARS		
	1996	2001	2006	2011	2016	2021
Primary sector	1807.	5630.	10843.	24046.	36968.	84727.7
	3	7	9	5	9	
Agriculture, forestry and	48.8	100.0	188.8	323.0	550.7	938.6
fishing						
Mining and quarrying	1758.	5530.	10655.	23723.	36418.	83789.0
	5	7	1	6	2	
Secondary sector	885.8	1718.	3073.1	5806.3	9553.9	13414.9
		3				
Manufacturing	683.4	1394.	2481.5	4500.1	7486.0	11072.3
		9				
Electricity, gas and water	61.4	99.3	176.7	378.8	605.7	813.8
Construction	140.9	224.0	414.8	927.5	1462.2	1528.8
Tertiary Sector	1204.	2558.	4755.5	8119.5	12462.	16513.5
	8	1			3	
Wholesale and retail trade,	384.6	750.9	1336.8	2254.2	3510.0	4847.6
catering and						
accommodation						
Transport, storage and	100.3	267.3	502.6	771.0	1232.8	1206.5
communication						
Finance, insurance, real	261.6	510.0	1029.9	1731.9	2668.3	3711.1
estate and business						
services						
General government	145.1	247.7	473.4	862.1	1415.4	1873.5
Community, social and	313.2	782.2	1412.9	2500.3	3635.8	4874.8
personal services						
Total sectors	3897.	9907.	18672.	37972.	58985.	114656.
	9	1	5	3	1	1

FTLM Exports and Imports

As observed in Table 3-1, where mining plays a significant role in the economy of FTLM, figure 3-6 further indicates the main export from the municipality has been from the mining and

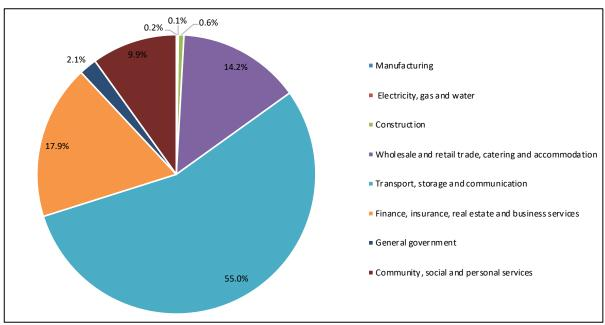
quarrying industry contributing accounting for 98.9 percent of all exports in 2021 valued at R29, 387 million.



FTLM Exports in million Rands per industry

In 2021, FTLM imported goods and services amounting to 478 million Rands. There were no imports of agricultural and mining products, However, greater imports were in the transport, communication and storage sectors (55%). FTLM is a rural economy and thus 17.9% of the imports were in the Finance, Insurance, real estate and business services. Similarly, 14.2% imports were from the Wholesale and retail trade, catering and accommodation.

Fixed Capital formation

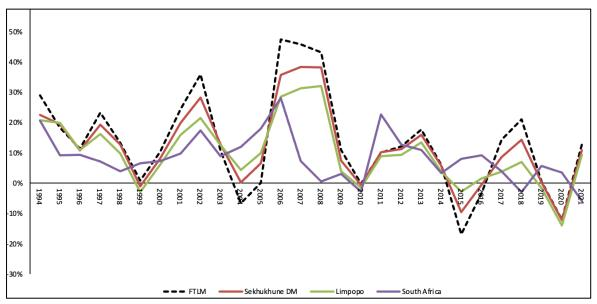


FTLM imports in 2021 based on percentage by Sector

The World Bank tracks gross capital formation, which it defines as outlays on additions to fixed assets, plus the net change in inventories. Fixed assets include plants, machinery, equipment, and buildings, all used to create goods and services. Inventory includes raw materials and goods available for sale.

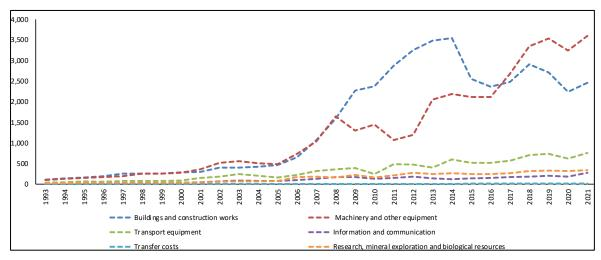
Gross fixed capital formation (GFCF), also called "investment", is defined as the acquisition of produced assets (including purchases of second-hand assets), including the production of such assets by producers for their own use, minus disposals. The relevant assets relate to assets that are intended for use in the production of other goods and services for a period of more than a year. The term "produced assets" means that only those assets that come into existence as a result of a production process are included. It therefore does not include, for example, the purchase of land and natural resources.

Countries need capital goods to replace the older ones that are used to produce goods and services. If a country cannot replace capital goods as they reach the end of their <u>useful lives</u>, production declines. Generally, the higher the capital formation of an <u>economy</u>, the faster an economy can grow its aggregate income. Capital formation essentially leads to more money swirling around the economy. The accumulation of capital goods translates to investment and the production of more goods and services, which should boost the income of the population and stimulate demand. Figure 3-8 indicates the annual rate change in fixed capital formation nationally. Provincially, district level and at municipal level. As observed, FTLM'S fixed capital formation, was optimal in 2006, and the least was in 2015. The decline in fixed capital formation in 2015, affected the municipality, district and provincial level, though nationally, the change increased (Fig. 3-8).



Annual rate of change in fixed capital formation

The graph above indicates the fixed capital formation (FCF) and capital stock by industry, asset type in FTLM in million Rands. Since 2007, machinery and other equipment and research, mineral exploration and biological resources have been the main sectors contributing to FCFF of FTLM.



Fixed capital formation and capital stock by industry, asset type in

Mining

FTLM is characterized by large presence of mining activities along the R555 and R37 provincial roads. This sector includes the extracting and beneficiating of minerals such as platinum, lead, chrome, black chrome and other precious minerals. This sector includes the extracting and beneficiating of minerals occurring naturally, including solids, liquids and crude petroleum and gases. It also includes underground and surface mines, quarries and the operation of oil and gas wells as well as all supplemental activities for dressing and beneficiating of ores and other crude materials.

In SDM the mining sector is dominant in the Burgersfort area were Fetakgomo Tubatse Municipality seats. Mining is the economic lifeblood of the area as the sector accounts for 34.5% of the municipality's total GVA and 55% of the municipality's total labour force are traced to the mining sector. The mining value chain consists primarily of exploration, extraction, mining, processing, refining, fabrication, and production stages. The mining in FTLM is often in the extraction stage and very limited processing operations. Minerals and potential jobs are exported for beneficiation to overseas companies and very little beneficiation in the municipality and in South Africa as a whole. To benefit sustainably on its mineral resources, the municipality will need to develop its industrial capabilities in the value-creation stages of its core mineral endowments. In the Burgersfort area site, asbestos, chromite, and platinum deposits from the Merensky Reef are mined in the town. Table ... presents the list of mining operation in the municipality.

All the mines in FTLM are in Burgersfort and approximately 60% are operational. Majority of the mining companies mine platinum (37.5%) and chrome (45%).

List of Mines in FTLM. Source DMR 2019

NAME OF MINE	TYPE OF ORE	TOWN/	STATUS
NAME OF MINE	THEOLOKE	VILLAGE	OTATOO
Bokoni Platinum Mines (Pty) Ltd	Platinum	Burgersfort	Non-operational
Lion's Head Platinum (Pty) Ltd	PGM's, Copper, Nickel excluding Chrome	Burgersfort	Non-operational
Rustenburg Platinum Mines Ltd (Twickenham Mine)	Platinum	Burgersfort	Non-operational
Dilokong Chrome Mine	Chrome	Burgersfort	Non-operational
Blackchrome Mine	Chrome, PGM's	Burgersfort	Operating
Rustenburg Platinum Mines Ltd (De Brochen)	Platinum, All minerals	Burgersfort	Operating
Nkwe Platinum	Platinum	Burgersfort	Non-operational
Mintirho Mining Ltd	All minerals	Burgersfort	Non-operational
SAMANCOR Chrome Mines (Jagdlust)	Chrome	Burgersfort	Non-operational
SAMANCOR Chrome Mines (Scheiding)	Chrome	Burgersfort	Non-operational
SAMANCOR Chrome Mines (Nooigedacht)	Chrome	Burgersfort	Non-operational
SAMANCOR Chrome Ltd	Chrome	Burgersfort	Non-operational
Tjate Platinum Corporation (Pty) Ltd	Titaneferous magnetite	Burgersfort	Non-operational
Rakhoma Mining (Pty) Ltd		Burgersfort	Non-operational
Lesego Platinum (Pty) Ltd	Platinum	Burgersfort	Non-operational
Bokoni Plartinum Mines (Pty) Ltd	Platinum	Burgersfort	Non-operational
Zavel Investments (Pty) Ltd	Dimension Stone	Burgersfort	Operational
SAMANCOR Chrome Ltd	Chrome	Burgersfort	Operational
Impala Platinum (Pty) Ltd	Platinum	Burgersfort	Operational
Impala Platinum (Pty) Ltd	Platinum	Burgersfort	Operational
Rhino Minerals (Pty) Ltd	Andalusite	Burgersfort	Operational
SAMANCOR Chrome Ltd (Spitzkop)	Chrome	Burgersfort	Operational
Rustenburg Platinum Mines Ltd (Modikwa Mine)	Platinum	Burgersfort	Operational
Attaclay (Pty) Ltd	Attapulgite, Bentonite	Burgersfort	Operational
Saringa Slate	Slate	Burgersfort	Operational
Xstrata South Africa (Pty) Ltd (Glencore)	Platinum & Chrome	Burgersfort	Operational
Two Rivers Platinum (Pty) Ltd	Platinum	Burgersfort	Operational
Assmang Ltd Micawber 278	Chrome	Burgersfort	Operational
Micawber 278 (Pty) Ltd (Northam Boosendal)	PGM's, Copper, Cobalt, Chrome	Burgersfort	Operational

NAME OF MINE	TYPE OF ORE	TOWN/ VILLAGE	STATUS
SAMANCOR Chrome Ltd	Chrome	Burgersfort	Operational
(Lanex)			
SAMANCOR Chrome Ltd	Chrome	Burgersfort	Operational
(Doornbosch)			
Spitzkop Platinum Ltd	Platinum	Burgersfort	Operational
SAMANCOR Chrome Ltd	Chrome	Burgersfort	Operational
(Tweefontein)			
Sefateng Chrome Mine (Pty) Ltd	Chrome	Burgersfort	Operational
Vanadium Resources (Pty) Ltd	Vanadium, Iron,	Burgersfort	Operational
	Titanium		
Bauba A Hlabirwa Mining	Platinum	Burgersfort	Operational
Investments (Pty) Ltd			
BCR Minerals (Pty) Ltd	Chrome	Burgersfort	Operational
Phokathaba Platinum (Pty) Ltd	Platinum	Burgersfort	Non-operational
Chromex Chrome	Chrome	Burgersfort	Non-operational
De Grooteboom (Pty) Ltd	Chrome, PGM's, Gold	Burgersfort	Operational

Opportunities exist for the small businesses within the municipality. Therefore, they need to be supported by being linked to the mining value chain for business development. Mining houses and the local hotel industry require catering services (which again links with agricultural development because local farms could supply fresh vegetables and meat), cleaning services, and repairing of machinery. Manufactured inputs could also be supplied to the mines and the industry at large, thereby growing the municipality's manufacturing capability. Strengthening initiatives like Enterprise and Supplier Development will build economic and business capacity of the SMMEs within the municipality. Although mining is such a large economic contributor within the district, its future needs to be considered as this has significant implications on future settlement planning and investments. Building strong manufacturing base within the district is critical for future economic sustainability.

Tourism

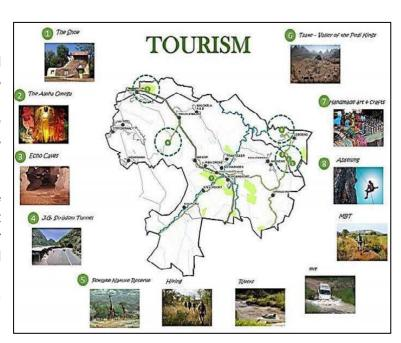
The National Development Plan (NDP) recognises tourism as one of the main drivers of employment and economic growth in South Africa. This is further embedded in the constitution where tourism is listed as a functional area of concurrent national and provincial legislative competence. The tourism sector is one of the low hanging fruits that draws a lot of foreign currency to South Africa. Tourism in Limpopo has been identified as a sector with a very strong competitive advantage in ecotourism linked to wildlife, culture and vast landscapes.

FTLM can be described as a tourism destination with unique attributes that allows for a competitive marketable brand targeting the municipal markets, with Projects and activities aimed at creating and improving visitor experiences and encouraging higher visitor expenditure, which will ultimately trickle down to the community level. Tourism Attraction FTLM is surrounded by beautiful mountains and boasts a rich cultural history. Tourism activities

forming part of both economic activity areas are primarily related to nature tourism, game farming and hunting.

The following primary tourism areas and facilities located in FTLM 102: Caves (ward1,3 and 12), Magnetic stones (ward 3 and 6), Mountain (ward 5), Footprint, cave and Mohlapo (Ward 6), River, sand and rocks (ward 9), Potlake game reserve, Sehlakwe water Phahlanoge wind stones. There is a cluster of activity in the east of FTLM, while the other attractions are scattered throughout the municipality.

Heritage has also a key role in uplifting and positioning tourism development in an economy. FTLM hosts rich cultural heritage sites as outlined in Table 3-2:



Tourism sites in FTLM

Heritage sites in FTLM

NAME OF THE ATTRACTION	LOCATION	SIGNIFICANCE / ATTRIBUTES	CURRENT STATUS/ DEVELOPMENTS	INTERVENTION NEEDED/DEVEL OPMENT
TJATE HERITAGE SITE	Ntswaneng Village	Proclaimed a provincial heritage site on the 23 February 2007. This is where the paramount chief of Sekhukhune fought wars against Boers, Swazis and Ndebele people.	Signage erected on R37. Interpretative signage available on site. Toilet facilities available but not operation due to unavailability of sewage system in the community. Statue of Kgoshi Sekhukhune erected on top of the hill inside the heritage site Picnic sites available on site. Local community members currently assist in basic site maintenance only on the entrance area (Mondays and Thursdays). Site is deteriorating due to insufficient maintenance.	 New fencing needed on site Water and electricity needed New ablution facilities Dedicated parking 2 tour guides Pathway leading to the caves needed. Pavement required at the site Directional signage on site required Integration of the site into the municipal IDP for continuous maintenance

NAME OF THE ATTRACTION	LOCATION	SIGNIFICANCE / ATTRIBUTES	CURRENT DEVELOPMENTS	STATUS/	INTERVENTION NEEDED/DEVEL OPMENT
ECHO CAVES	Kgautswane	This is a place where candle wax stones, the stalactites and stalagmites or musical stones of the nature's wonders are found in the province. A historical sanctuary for the san and later the Pedi tribe. The most famous cave internationally and locally. Onsite			
		motel and museum are found here as well.			
VOORTREKERS	Ohrigstad	Voortreker grave site is situated at Ohrigstad, the oldest town on the panorama route which was found in 1845 by Hendrick Potgieter the well know Voortreker leader. This holds the history of the Zulu king (Dingaan) and the Voortrekers (Battle of blood river).			
LENAO LA MODIMO/ GOD'S FOOTPRINT	Ga- Maisela Indie	Lenao La Modimo, an ancient footprint. It is believed that in the olden days rocks were soft and god then made a step on the rock. There are also some sports of amazing footprints of panthers and leopards. The people have said: "ke lenao la modimo" which is directly translated as: "this is the footprint of god" The footprint has been there since the arrival of Maisela			

NAME OF THE ATTRACTION	LOCATION	SIGNIFICANCE / ATTRIBUTES	CURRENT STATUS/ DEVELOPMENTS	INTERVENTION NEEDED/DEVEL OPMENT
		Moswazi community in the 17 th century in the area.		
MONAMETSE- SPRING WATER	Monametse village	One of the scenic highlights in Fetakgomo municipality is Monametse spring water in Leolo mountains, which is believed to be inhabited by the water spirit. The locals believe that the snake that needs to be provoked provides the water.		
ECHO-STONE	Phaahlamanog e	It is found in the legendary Leolo mountains located in Phaahlamanoge mountains. This holds a great diversity of man- made influence attraction and cultural believes. When struck "echo stone" it emits a unique drum like sound which visitors find very fascinating.		
DE HOOP DAM (present in both Elias Motsoaledi local municipality/ Fetakgomo- Greater Tubatse local municipality)	Steelpoort	Built on the Steelpoort River, with a wall approximately 1 015 metres long and 81 metres high, the De Hoop Dam is the 13 th largest am in South Africa and one of the largest to be built in the country in the last 20 years	The Dam is listed on the website of Fishing Advisor as one of the best places recommended for fishing The SDM in collaboration with DWS has developed a tourism master plan for the De Hoop Dam. SDM and DWS are also in the process of developing a resource	 Hiking trails: 3 to four hiking trails which differs in km from km to 6km at least Picnic spots along the hiking trails: perfects

NAME OF THE ATTRACTION	LOCATION	SIGNIFICANCE / ATTRIBUTES	CURRENT STATUS/ DEVELOPMENTS	INTERVENTION NEEDED/DEVEL OPMENT
			management plan for the Dam Sekgape lodge within the area currently used as residential are for DWS employees	spots for resting during hiking Camping site along site the riverbanks Fishing Water activities (boat, canoeing, sailing competitions etc.) Dam guided tours Braai facilities Swimming pools Other recreational facilities

NAME OF THE ATTRACTION	LOCATION	SIGNIFICANCE / ATTRIBUTES	CURRENT STATUS/ DEVELOPMENTS	INTERVENTION NEEDED/DEVEL OPMENT
RIBA LA MATHARI	Village	Leribeng la Matahri project is a potential tourism attraction located in the mountains of Kgautswane in Tubatse Local Municipality, about 54km out of Burgersfort. The village is under Chief Kgwete. The cave is surrounded by a cluster of limestone and dolomite Rock Mountains. It forms part of Kruger to Kanyon Biosphere. The project has a major potential to attract the adventure tourists and nature tourists given its land escarpment and vast plant species of which most of them have a medicinal purpose or are fruit bearing trees	Currently the site is not visited by a lot of tourists, but it has the potential for growth as it is surrounded by major tourist attraction in Limpopo Province. Echo Caves, Hanna Lodge and the Blyde River Canyon is at a drivable distance. The undisturbed natural beauty of the area attracts environmental researchers from all the globe	Hiking trails: 3 to four days hiking trails which differs in km from 2km to 6km at least Self-catering forest cabins: starting with three and increase the number over time depending on demand Picnic spots along the hiking trails: perfects spots for resting during hiking Camping site and 4x4 trails Abseiling Marketing of the potential attraction Tourism signage

NAME OF THE ATTRACTION	LOCATION	SIGNIFICANCE / ATTRIBUTES	CURRENT STATUS/ DEVELOPMENTS	INTERVENTION NEEDED/DEVEL OPMENT
ABELS ERASMUS PASS	R36 between Ohrigstad and Manautsa	Forming part of the R36 near the Kruger National Park and the Molatse Canyon (or 'Blyde River Canyon') the pass starts at 1011m ASL, then drops down the Drakensberg escarpment to the Olifants River at 508m ASL. It can be found between the towns of Ohrigstad (40 km to the South) and Tzaneen (95km to the North-East) and incorporates the Strijdom Tunnel. This is a major pass with a big altitude variance and incorporates 26 bends, corners, and curves over its length of 9,8 km	LEDET erected a tourism signage on the pass	Picnic areas or resting areas alongside the pass needed for tourist to stop over and take pictures Marketing of the pass
MANAUTSA HIKING TRAIL AND THE BIG BAOBAB TREE IN LEPPELLE VILLAGE	Strijdom Tunnel – R36	The 9km Manoutsa hiking trail begins at the waterfall next to Strijdom tunnel on the Abel Erasmus Pass and ends in Lepelle Village where you will have the opportunity to see the big baobab tree rooted deep inside the village of Lepelle just down the slopes of Abel Erasmus Pass. The Manautsa Trail involves a visit to the sacred waterfall which is famous among the community as protected by the water God.	Full time Nature Guide available on site appointed by K2C. Local people do not benefit from the utilization of the trail The waterfall is visited by massive amount of people for spiritual Rituals performed on the site leaves the site dirty and unattractive which could have major impact on tourism purposes	Fencing and ablution facilities is needed on site

NAME OF THE ATTRACTION	LOCATION	SIGNIFICANCE / ATTRIBUTES	CURRENT STATUS/ DEVELOPMENTS	INTERVENTION NEEDED/DEVEL OPMENT
		Manautsa trail also offers the opportunity to see the rarest breeding bird in South Africa called Taita Falco. Full time guide available on site		
NATURE RESERVE	Near Atok	Nature Reserve		

2.6.10. Fetakgomo Tubatse Special Economic Zone (SEZ)

Special Economic Zones are increasing becoming important tools used to drive an industrialisation globally; Cities are being repositioned to drive economic growth and development using SEZ as the preferred tool; Packages to attract investments are shifting away from tax incentives to state of the art infrastructure, good governance and ease of doing business; SEZs are increasing in importance in facilitating international cooperation and regional integration of value chains through cross border SEZ; Africa is on the rise: SEZ development, investments, and job creation; Fundamental challenge for Africa and South Africa: Infrastructure Deficit and deindustrialisation.

The proposed Fetakgomo-Tubatse SEZ (FTSEZ) is located in the south-east of the Limpopo Province of South Africa. It is hosted by the Fetakgomo-Tubatse Municipality in Sekhukhune District and is located within the Bushveld Igneous Complex (Eastern Limb), which hosts the well-known Merensky Reef in the Limpopo Province. The FTSEZ in an industrial cluster initiative that falls within the planned Limpopo Platinum and Chrome cluster which has two components of industrial formations. At the upstream it involves the formation of the mining input supplies manufacturing industries and the downstream components involves the formation of mineral beneficiation industries. The latter has high potential for contribution in the production of clean energy and thus contribution to sustainable development and good health. The area boasts one of the highest concentrations of rich mineral resources in the world and is a global leader of platinum group metals and chrome resources, hosting over 40 mining operations which also is projected to be a catalyst for economic growth, industrialisation and mineral beneficiation by localising the various links of the value chain, both upstream and downstream. The demand for the mining inputs supplies from the region's mines has created an opportunity for large-scale industrialisation for both the manufacturing of mining inputs and the beneficiation of mining outputs. The aim is to support a broader-based industrialisation growth path, balanced regional industrial growth and development of more competitive and productive regional economies with strong upstream and downstream links in strategic value chains especially in PGMs.

The proposed FTSEZ forms part of the South African Government's SEZ Programme which is aiming to enhance the country's manufacturing and export capabilities and to attract foreign direct investment. Anchored in the Limpopo Development Plan (LDP), the FTSEZ is positioned and designed to be a top investment destination for companies seeking to be at the forefront of pushing the green energy "Just Transition" frontier outward, towards communities, towards local and international firms and markets seeking to build low-carbon economies.

The priority industries in the FTSEZ will enhance local manufacturing capacity and contribute to a low-carbon green economy which will offer socio-economic opportunities (for jobs and small businesses), not only to fight climate change, but to enhance energy security and develop local industries over the next five to 10 years. The FTSEZ is being developed in a quadripartite

partnership between the Department of Trade, Industry and Competition (dtic), the Limpopo Provincial Government, Sekhukhune District Municipality and Fetakgomo-Tubatse Municipality.

The following cluster opportunities have been identified.

- a. Agro-processing
- b. Development of ICT infrastructure
- c. Mineral Beneficiation: Chrome, platinum group metals, iron ore and magnetite Development of platinum refinery
- d. Green Energy: Production of solar and biomass energy; Hydrogen energy from fuel cells as part of the South African Hydrogen Valley led by the Department of Science and Innovation
- e. Manufacturing: Production and refurbishment of batteries; Auto-catalysts, green energy automotive components and electric vehicles (manufacture and assembly); Trucking components; Mining machinery, equipment and components

Progress on FTSEZ

The Fetakgomo-Tubatse Special Economic Zone received from the Limpopo Department of Economic Development, Environment and Tourism an allocation of R35-million (FY 2021/22) which was earmarked for the following activities and projects: District Skills Audit, environmental impact assessments (EIAs), township establishment (land rezoning), engineering designs and costing for the perimeter fence, site clearance, Eskom cost estimation and acceptance of quote, engineering designs for an Eskom switching station, water allocations (assessment of demand per industry), an Implementation Readiness Study and engineering designs. The whole R35-million is committed to the following projects, some which have been completed, some are being upgraded, some constructed newly, while others have been initiated.

- Steelpoort Wastewater Treatment Works (underway)
- Steelpoort Water Treatment Works (complete)
- Ga-Malekana Water Treatment Works (upgrade)
- R37 and R555 main roads (Underway).
- Steelpoort railway (Initiation phase.)
- Regional External Master Plan (Initiation phase).
- Steel Bridge upgrade (Initiation phase).
- SEZ human settlement scoping report

2.6.10.1 TRANSFER OF BUSINESS REGISTRATION ACT OF 2003

Business Registration function was executed by the Limpopo Department of Economic Development, Environment and Tourism because there was no provincial legislative framework to administer this function other than fragmented legislations of the former homeland territorial governments. The Limpopo Business Registration Act was enacted to repeal all Business Trading Undertakings Act(s) in the province and to amalgamate existing Business Trading Undertakings legislations in the province. On 21 July 2016 LEDET officially introduced a new act, the Limpopo Business Registration Act, (LIBRA). Through this act municipalities will be able to register businesses according to their legal mandate as stipulated in the constitution. LEDET as the custodian of the act, has a responsibility towards the provincial implementation by all municipalities.

The Limpopo Economic Development Environment and Tourism Department has assigned the function to the Fetakgomo Tubatse municipality after receiving written confirmation that the function can be implemented by municipalities. The MEC of Limpopo economic development environment and tourism has given authorisation for Fetakgomo Tubatse Local Municipality to commence with the implementation of the business registration act of 2003.

The Fetakgomo Tubatse local municipality has been appointed as a service centre for business registration, this will officially commence on the 01 July 2024. The essence of LIBRA is to develop a database of businesses in FTLM for strategic economic development initiatives and policy planning between the Municipality and all role-players within the municipal area of jurisdiction.

The MEC of Limpopo Economic Development Environment and Tourism has appointed Fetakgomo Tubatse Local Municipality as business registration centres. The role of LEDET will then be to monitor, provide support and centralize information received from the Municipality regarding the provincial business environment for purposes of overall economic planning, development, and policy.

2.6.11. SWOT Analysis

SWOT Analysis

	STRENGTHS		WEAKNESSES
•	There are several rivers which can be used for water purification.		Water shortage due to high number of households in various wards Material intolerable interruptions of water supply in the overall municipal space of the households are unable to access water within the RDP standard (200 meters from the residence. High number of households lack yard connections. Insufficient basic level sanitation services (85%) & unsanitary environment No adequate monitoring of sanitation projects Water borne Ablution facilities in all Municipal & Community Facilities
	OPPORTUNITIES		THREATS
	The Steelpoort sewerage plant is refurbished to cater for the development taking place in the area and to eliminate overcapacity to the facility. Planned sewerage works downstream for Steelpoort and Winterveldt. Need for upgrading of existing sewage plants	•	There is a clear overloading of the plant due to chemical toilet and septic tank discharged at treatment works.

Economic sectors SWOT Analysis

Economic sectors SWO1 Analysis							
STRENGTH	WEAKNESS						
 The area is a mining area Passion for SMME development, A functional governance framework and system, A vibrant SMME and Cooperative business development model, Community-driven business support programs, Solid financing partnerships with Government, A comprehensive economic development plan with tangible milestones, Strong partnerships with private sector (mines and big business etc.) Situated in picturesque countryside Intellectual capital at the Local Municipality Work ethic of the Local Municipality Commitment of municipal leadership to change Committed community leaders to improving the economy 	 High rate of unemployment and poverty resulting in increased crime rate Uncoordinated presidential node status and fragmented planning Limited access to telecommunication infrastructure Shortages of skills Low levels of education Local priorities not linked effectively to District and Provincial priorities 						
OPPORTUNITIES	THREATS						
 High opportunities for economy to grow Youthful population Government's support to economic development initiatives is solid, Hospitality sector has potential to grow SMME friendly policies and support mechanisms, Economy showing signs of recovery Process to address land ownership issue has already started 	in the area Environmental degradation High level of HIV/AIDS Multi-jurisdictional Land ownership constraint – delayed and lost						

Backlog in basic infrastructure
 Fetakgomo is not located on maps

Mining sector SWOT Analysis

STRENGTH	WEAKNESS
 Close to the large platinum mine Land available Some good tarred provincial roads Close to the Olifants River (water supply) Vast and rich deposits of platinum ore Situated on the Dilokong Corridor, close to the smelter Minerals extracted at competitive cost Linked to international value chain 	 Opportunities related to mine not utilised Uncertainty about land availability for expansion and housing Ability to anticipate and manage community development expectations Relationship challenges with neighbouring communities Limited accommodation for staff and visitors
OPPORTUNITIES	THREATS
 High opportunities for economy to grow High interest in the mining sector High value mineral 	 Instability in the community due to mining activities Difficulty in obtaining surface rights license

Agricultural Sector SWOT Analysis

STRENGTH	WEAKNESS	
 Locational Factors Availability of water (near rivers) Fertile soil. Land availability. Favourable climate conditions. Close to the mine as a market. Auction link to the market 	 Ownership of land, little investment due to uncertainty, scale of production Risks associated with periods of drought Transport to markets is expensive No scientific information on type of crop potential for the area No veterinary services Poor prices from small auctions Erosion, overgrazing Ineffective technical support to farmers 	
OPPORTUNITIES	THREATS	
 Existing underutilised irrigation schemes Long seasons for production. Existing skills Markets for livestock. Potential for commercialisation 	 Subsistence level farming persists Limited access to constant demand markets Limited access to suppliers Limited access to market information Uneconomical scale of production Lack of expertise, experience / skills training Poor networking and partnerships 	

Environmental Sector SWOT Analysis

STRENGTHS	WEAKNESSES
 Implementation of good green deeds project from Limpopo Department of Economic Development, Environment and Tourism to avert unauthorised waste disposal Extending the waste collection scope to other rural villages and has already started in Strydkraal with other villages having been identified as well Entrepreneurs recycling business wastes e.g. sorting is done at Shoprite Checkers in Steelport. Recycling of mineral wastes by private contractors Increased number of households having their refuse removed by municipality weekly, 	 Waste separation at source, household and business Reluctance of households to pay service fee
OPPORTUNITIES	THREATS
 Community radio stations are a powerful medium in such communities, and they could play a major educational role with regard to raising the level of awareness in the promotion of source separation and recycling The Municipality is currently embarking on a process of securing PPP (Public Private Partnership) with the assistance of the National Treasury 	 Illegal dumping is still prevalent which would require additional good green deeds beneficiaries and strict enforcement of by-laws by the Municipality. Burning of waste in municipal skip bins is a common and a disturbing phenomenon which obviously contributes to air pollution and tempers with good health of the people of Fetakgomo Tubatse Local Municipality

GAP Analysis of the FTLM Economy

- a. The unique selling benefits (USBs) of local heritage sites and other tourism facilities in the municipality are not effectively profiled and marketed.
- b. Tourism sector is being overshadowed by mining to the extent that more strategic focus is unevenly invested in the latter at its expense.
- c. Lack of a coordinated multi-sectoral vision and strategy to deliver the local economy from its traditional mining base into other equally critical sub-sectors.
- d. Absence of graded establishment hotels and modern airports to make the municipality ease-to- access by global tourists.
- e. Establishments are still registered under Mpumalanga Province which causes confusion to visitors searching places of stay in FTLM
- f. The Tourism Forum is at its infancy stage
- g. The Routes are not named nor marked for easy navigation by the tourists
- h. Poor emphasis in village Tourism expressed and strong bias towards traditional tourism products.
- i. Lack of tailor-made communication material and tourism marketing infrastructure
- j. Mining houses and mining operators source their input supplies and skills from far flung areas in Gauteng Province and also imports materials that would otherwise be manufactured in the area.
- k. Community riots/ protests
- I. High Unemployment Rate
- m. Recognition of Community Engagement Forums.
- n. Interference / dispute by royal houses during the implementation of projects by the mines
- o. Low Skills Base
- p. Environmental Degradation
- q. Poor beneficiation of the mineral resources
- r. The scourge of illegal mining that poses a major environmental and safety hazard.
- s. Mining is frequently used to express other developmental concerns
- t. Excessive dependence on mining sector for economic participation and employment
- u. The definition of 'local' by communities is frequently taken to the extreme
- v. Water use license
- w. Lack of skills and readiness in view of future mining (mechanization and Industry 4.0).

2.7. FINANCIAL VIABILITY

The Fetakgomo Tubatse Local Municipality (FTLM) has established a fully functional and effective Budget and Treasury Office (BTO) in line with chapter 9, section 80 of the MFMA. The Budget and Treasury Office (BTO) is the anchor office of the Municipality as it provides support to all departments of the Municipality. The primary role is:

- Dealing with the management of a municipal's funds and ensures financial sustainability for the institution.
- Providing strategic direction on financial planning, management and accounting as well as guidance and support to the senior managers within the Municipality regarding the implementation of and compliance with the Municipal. Finance Management Act and related Treasury Regulations. The Department is also responsible for the following:
- Establish/maintain an efficient and transparent system of financial management and internal controls to ensure sound financial control by developing, implementing and monitoring financial control systems;
- Establish/maintain appropriate policies, systems and procedures to ensure effective and efficient management of resources by maintaining updated financial guidelines and ensuring adherence to these policies & procedures:
- Prepare financial statements for each financial year in accordance with the generally recognized accounting practices by ensuring the production of financial reports of the Municipality as well as providing oversight and management of reconciliations of sundry and suspense accounts;
- Ensure that revenue and expenditure of the Municipality are in accordance with internal controls (budgets) and legislative prescripts governing finance within the Municipality by maximising revenue collections, optimising expenditure, monitoring cash flow as well as ensuring that expenditure is within allocation limits;
- Follow up on the implementation of actions resulting from Audit Committee and Auditor-General's reports by developing effective implementation strategy for implementation of corrective measures;
- Effective management of Supply chain management.

The Fetakgomo Tubatse Local Municipality (FTLM) has the following revenue sources: Property Rates, Refuse Removal, Licenses and permits, other sundry income and receive income from National Government for the Municipality to be able to perform its powers and functions in terms of section 152 of the Constitution of the Republic of South Africa. It is in this context that the National Government has to allocate some resources in a form of Grants for Municipalities to be able to render services.

All the expenditures incurred are generally in line with the approved budget in terms of section 15 of the MFMA and policies and procedures that governs expenditures management. The municipality complies with sections 65 and 66 of MFMA. Furthermore, the system of internal controls were established and maintained to ensure that there is no breakdown in business

process and activities. Budget management was decentralised to the senior managers responsible for budget vote which means section 77 of the MFMA were complied with. All the section 71 and 52 reports were submitted to Provincial Treasury and National Treasury as well as to Council and this are an indication of oversight mechanism hence the principle of transparency and accountability. Municipality has implemented supply chain management system which seeks to address all the underlying challenges within the sphere of supply chain or procurement level and the SCM policy has been successfully align with various circular on SCM issued by National Treasury. The Municipality has also established a new financial reporting Unit which will be responsible for Annual Financial Statement preparation and also adhere to reporting standards as mandated by National Treasury.

The municipality has also successfully implemented an asset register and is also complying fully with Generally Recognised Accounting Practice standards and the requirement of Municipal Budget Regulation and Reporting. Municipality have achieved 95% of MFMA compliance in terms of monitoring tool issued by National Treasury which means Municipality is MFMA compliant in terms of implementation. Municipality is working on 30 days turnaround time for processing procurement or tenders since procurement of goods and service equal service delivery, Municipality is working hard to make procurement to be efficient and effective in order to meet the objective of section 217 of the constitution. Municipality is focusing on contract management as part of key driver to success on monitoring of performance of service providers with an intention of ameliorating high level of inefficiencies such as unspent grants and poor performance by service providers. Liquidity committee has been established to ensure that the municipality approves a funded budget and all conditional grants are cash backed. The retention account is opened to side aside retention money held for completed projects. All the statutory reports were submitted to relevant authorities on time and key MFMA reports are required to be published in the municipal website in order to enhance transparency in line with section 75 of the MFMA

The municipality use the following pillars as the measures of financial health:

- Operating expenditure as the percentage of cash;
- Creditors as percentage of cash and investments;
- Revenue as a percentage of debtors;
- Year in year increase in debtors;
- Overspending on operational budget and;
- Under spending on capital budget
- Cash Coverage

The robust internal control measures were put in place to ensure that sections 32 of MFMA expenditures are prevented or detected timeously and all the fruitless and wasteful expenditure as well as irregular. A checklist is developed to check compliance of all payments being made. Payment of creditors is does on a weekly basis to ensure that all creditors are paid timeously. Strict budget monitoring mechanics are in place to ensure that the municipality utilise appropriate

line items in the budget. Due diligence on all tenders is done to ensure compliance. Proper documents management and record keeping is also in place.

Section 21 of the constitution of the Republic of South Africa, 1996 provides that national legislation must prescribe measures to ensure transparency and expenditure control in each sphere of government by introducing generally recognised accounting practice, uniform expenditure classifications and uniform treasury norms and standards.

Municipal Regulations on Standard Chart of Accounts (mSCOA) to non-pilot municipalities in preparation for full mSCOA compliance. The municipality is in a process of implementing mSCOA which will provide a uniform and standardised financial transaction classification framework. Essentially this means that mSCOA prescribes the method and format that municipalities and their entities should use to record and clarify all expenditure (capital and operating), revenue, assets, liabilities, equity, policy outcomes and legislative reporting. Although the municipality is not fully compliant with mSCOA, a road map is developed with key milestones to ensure compliance in future. The mSCOA committee has re-established and will be fully functional.

The mSCOA Benefits for the Municipality are:

- Accurate recording of transactions therefore reducing material misstatements
- Reduce the month/year end reconciliation processes and journals processed
- Improve quality of information for budgeting and management decision making
- Improve oversight functions by council as the required information will be tabled for policy decisions, tariff modelling and monitoring.
- Ensure alignment and implementation of the IDP as all expenditure, both capital and operating will be driven from a project.
- Improve measurement of the impact on service delivery and the community.

2.7.1. <u>Grants received by Fetakgomo Tubatse Local Municipality</u> (FTLM)

Section 214(1) of the Constitution of the Republic of South Africa, 1996 requires an Act of Parliament to provide for the equitable division of revenue raised nationally among the National, Provincial and Local Spheres of Government and any other allocation to Provinces, Local Government or Municipalities from the National Government's share of revenue, and conditions on which those allocations may be made. The Fetakgomo Tubatse Local Municipality (FTLM) has established a fully functional and effective Budget and Treasury Office (BTO) in line with chapter 9, section 80 of the MFMA. The key role of BTO is to carry out Revenue, Expenditure, Assets and Liability (REAL) as well as the strategic financial advice to both the senior management and the Council.

B 4.4		2020124	2024/22	2022/22		Λ . υ	2022/24		2024/25 Mediu	m Term Revenue	& Expenditure
Description	##	2020/21	2021/22	2022/23	Current Year 2023/24			Framework			
R thousand		Audited Outcome	Audited Outcome	Audited Outcome	Original Budget	Adjusted Budget	Full Year Forecast	Pre-audit outcome	Budget Year 2024/25	Budget Year +1 2025/26	Budget Year +2 2026/27
CASH FLOW FROM OPERATING ACTIVITIES											
Receipts											
Property rates		-	73,674	71,403	88,950	118,450	118,450	118,450	232,327	243,159	254,364
Service charges		-	15,149	12,137	15,544	22,260	22,260	22,260	33,666	35,221	36,810
Other revenue		-	19,508	58,863	224,585	174,822	174,822	174,822	133,655	137,572	143,779
Transfers and Subsidies - Operational	1	-	502,361	528,419	593,619	593,619	593,619	593,619	635,886	630,125	610,593
Transfers and Subsidies - Capital	1	-	105,468	199,759	148,414	219,730	219,730	219,730	185,961	185,025	139,896
Interest		-	8,372	13,418	9,095	8,708	8,708	8,708	9,134	9,555	9,984
Dividends		-	-	-	-	-	-	-	-	-	-
Payments											
Suppliers and employees		(6,920)	(556,579)	(459,995)	(698,299)	(847,243)	(847,243)	(847,243)	(879,203)	(860,311)	(885,371)
Interest		-	-	-	(4,000)	5,401	5,401	5,401	15,949	16,683	17,434
Transfers and Subsidies	1	-	-	-	-	-	-	-	-	-	-
NET CASH FROM/(USED) OPERATING ACTIVITIES		(6,920)	167,954	424,003	377,907	295,746	295,746	295,746	367,376	397,027	327,489
CASH FLOWS FROM INVESTING ACTIVITIES											
Receipts											
Proceeds on disposal of PPE		-	-	-	-	-	-	-	-	-	-
Decrease (increase) in non-current receivables		-	-	-	-	-	-	-	-	-	
Decrease (increase) in non-current investments		-	-	-	-	-	-	-	-	-	-
Payments											
Capital assets		-	(156,876)	(230,257)	(299,863)	(446, 153)	(446, 153)	(446,153)	(352,749)	(262,611)	(223,270)
NET CASH FROM/(USED) INVESTING ACTIVITIES		-	(156,876)	(230,257)	(299,863)	(446,153)	(446,153)	(446,153)	(352,749)	(262,611)	(223,270
CASH FLOWS FROM FINANCING ACTIVITIES											
Receipts											
Short term loans		-	-	-	100,000	100,000	100,000	100,000	-	-	-
Borrowing long term/refinancing		-	-	-	-	-	-	-	-	-	-
Increase (decrease) in consumer deposits		-	-	-	-	-	-	-	-	-	-
Payments											
Repayment of borrowing		-	35,083	-	(10,000)	(10,000)	(10,000)	(10,000)	-	-	-
NET CASH FROM/(USED) FINANCING ACTIVITIES		-	35,083	-	90,000	90,000	90,000	90,000	-	-	-
NET INCREASE/ (DECREASE) IN CASH HELD		(6,920)	46,162	193,746	168,044	(60,407)	(60,407)	(60,407)	14,627	134,416	104,220
Cash/cash equivalents at the year begin:	2	-	526,259	186,220	15,216	218,063	218,063	218,063	218,063	232,690	367,106
Cash/cash equivalents at the year end:	2	(6,920)	572,421	379,967	183,260	157,656	157,656	157,656	232,690	367,106	471,326

		2024/2025 MTREF			
AREA	DUDOET VEAD	BUDGET YEAR	ESTIMATE BUDGET YEAR	ESTIMATE BUDGET YEAR	
ANEX	BUDGET YEAR 2023/24 'R	2024/25 · 'R	2025/26 'R	2026/27 'R	
TOTAL REVENUE	1 108 424 000	1 289 073 438	1 278 809 906	1 254 989 799	
TOTAL EXPENDITURE	(956 206 000)	(1 011 317 395)	(998 502 999)	(1 029 780 880)	
Own Funding Projects	122 075 000	179 700 006	116 977 671	116 864 055	
Municipal Infrastructure Grant	126 061 000	103 838 800	99 025 150	107 746 150	
Neighborhood Development Grant	-	58 000 000	58 000 000	1 000 000	
Energy Efficiency and Demand Side Management Grant	-	-	3 000 000	4 000 000	
Integrated National Electrification Programme	85 264 000	24 122 000	25 000 000	27 150 000	
Distressed Mining Town (Rollover)	8 405 000	-	-	-	
Loan Funding – Infrastructure Projects	100 000 000	40 000 000	-	-	
TOTAL CAPEX	(441 805 000)	(405 660 806)	(302 002 821)	(256 760 205)	
CAPITAL RESERVES		130 000 000	35 000 000	40 000 000	
SURPLUS/(DEFICIT)		2 095 237	13 304 086	8 448 714	

2.7.2. <u>Liquidity ratio</u>

2021/2022	2022/2023
1.97	1.82

2.7.3. Cost Coverage

2021/2022	2022/2023
0.54	0.50

2.7.4. Current Financial Position and Sustainability

- Cash coverage ratio at 1 to 3 months
- Collection rate 75%
- Municipal assets as valued at R 3 387 022 539.35.

FTLM is currently undergoing verification of and accounting for the municipal assets arising from the Social and Labour Plans (SLPs) between the mines and the municipality that were not previously handed over to the municipality. This will ensure:

- Completeness of all SLP capital expenditure to be transferred to the municipality's asset register for audit purposes,
- that the municipality's financial statements are a true reflection of the financial position at the reporting date,
- SLP assets are included in the municipality's maintenance plan,
- Overall enhancement of the wellbeing of the communities which are host to the mining operations, the mine's major labour-sending areas, and mine employees as envisaged in the MPRDA Act Section 23(1)e).
- Indirect funds which are in the loop to assist the development of Fetakgomo Tubatse in the future are as follows:
- Neighbourhood Development Partnership Grant (NDPG)
- Municipal Systems Improvement Grant (MSIG)
- Rural Roads Asset Management System Grant (RRAMSG)
- Integrated Skills Development Grant (ISDG)
- Informal Settlement Upgrading Partnership Grant (ISUPG)

2.7.5. Audit Action Plan and Audit Outcome Verification

Status on the Verification of the Audit Outcomes

2020/2021	2021/22	2022/23
Unqualified	Qualified	Unqualified

FTLM obtained an unqualified audit opinion for the 2022/23 financial year.

Summary of the progress on the implementation of Audit action plan

#	STATUS	TOTAL	RESOLVED	% RESOLVED	REVIEWED BY INTERNAL AUDIT
1	Revenue	18	18	100%	Yes
2	Expenditure	6	6	100%	Yes
3	Financial Reporting	3	3	100%	Yes
4	Legal Services	0	0	0%	No
5	Budget	15	10	66%	Yes
6	Human resources	4	2	50%	Yes
7	Other disclosure	1	1	100%	Yes
8	Assets	16	8	50%	Yes
9	SCM	11	7	64%	Yes
10	IT	11	11	100%	Yes
11	AOPO	5	2	40%	Yes
12	Infrastructure (Technical)	3	1	33%	Yes

2.7.6. Revenue Sources and Management

DESCRIPTION	ORIGINAL BUDGET 2023/24 'R	DRAFT BUDGET 2024/25 'R	ESTIMATE BUDGET 2025/26 'R	ESTIMATE BUDGET 2026/27 'R
Equitable Share	584 706 000	617 179 000	612 972 000	592 437 000
Municipal Infrastructure Grant	100 961 000	109 304 000	104 237 000	113 417 000
Finance Management Grant	2 550 000	2 500 000	2 500 000	2 600 000
Integrated National Electrification Programme	52 353 000	24 122 000	25 000 000	27 150 000
Neighbourhood Development Grant	-	58 000 000	58 000 000	1 000 000
Expanded Public Works Programme	1 463 000	1 742 000	-	-
Energy Efficiency and Demand Side Management Grant			3 000 000	4 000 000
TOTALS	742 033 000	822 847 000	805 709 000	739 604 000

Budget **Estimate Budget** 2025 **Revenue Per Source** 2026 Estimate Budget 2027 Revenue: Exchange Revenue: Sales of Goods and Rendering of Services:Removal of Restrictions 100,000 104,600 109,307 Revenue: Exchange Revenue: Sales of Goods and Rendering of Services: Application Fees for Land Usage 104,900 109,725 114,663 Revenue: Exchange Revenue: Sales of Goods and Rendering of Services:Advertisements 314,700 329,176 343,989 Revenue: Exchange Revenue: Sales of Goods and Rendering of Services:Building Plan Approval 734,300 768,078 802,641 Revenue: Exchange Revenue: Sales of Goods and Rendering of Services:Cemetery and Burial 262,250 274,313 286,658 Revenue: Exchange Revenue: Service Charges: Waste Management:Refuse Removal 28,947,302 30,278,878 31,641,427 Revenue:Exchange Revenue:Interest Dividend and Rent on Land:Interest:Receivables:Waste Management 6,481,771 6,779,932 7,085,029 Revenue: Exchange Revenue: Rental from Fixed Assets:Market Related:Investment Property:Sub-lease Payment 311,855 326,200 340,879

D	Budget	Estimate Budget	Fatimata Budast 0007
Revenue Per Source	2025	2026	Estimate Budget 2027
Revenue:Exchange Revenue:Rental from Fixed			
Assets:Market Related:Investment Property:Ad-hoc rentals	10,490	10,972	11,466
Revenue:Non-exchange Revenue:Fines Penalties and	10,490	10,972	11,400
Forfeits:Fines:Traffic:Municipal	3,575,146	3,739,603	3,907,885
Revenue:Non-exchange Revenue:Licences or	0,070,110	0,700,000	0,007,000
Permits:Road and Transport:Learner Licence			
Application	1,700,080	1,778,283	1,858,306
Revenue:Non-exchange Revenue:Licences or	1,100,000	1,112,222	1,000,000
Permits:Road and Transport:Drivers Licence			
Application/Duplicate Drivers Licences	3,147,000	3,291,762	3,439,891
Revenue:Exchange Revenue:Agency			
Services:Provincial:Limpopo:Provincial Department of			
Public Works Roads and Infrastructure:Road			
Ordinances:Driver's Licenses	7,815,050	8,174,542	8,542,397
Revenue:Non-exchange Revenue:Licences or			
Permits:Road and Transport:Drivers Licence Certificate	2,187,039	2,287,643	2,390,587
Revenue:Non-exchange Revenue:Property Rates by			
Usage:Mining Properties	85,336,982	108,280,713	133,117,225
Revenue:Exchange Revenue:Sales of Goods and			
Rendering of Services:Valuation Services	4,000	4,184	4,372
Revenue:Non-exchange Revenue:Property Rates by			
Usage:Business and Commercial Properties	51,158,398	53,511,684	55,919,710
Revenue:Non-exchange	00.440.004	22 424 224	04.500.540
Revenue:Interest:Interest:Receivables:Property Rates	22,449,201	23,481,864	24,538,548
Revenue:Exchange Revenue:Sales of Goods and	000 000	000.000	040.044
Rendering of Services:Clearance Certificates	200,000	209,200	218,614
Revenue:Exchange Revenue:Sales of Goods and			
Rendering of Services:Sale of Goods:Assets < Capitalisation Threshold	101,756,000	104,600,000	109,307,000
Revenue:Exchange Revenue:Sales of Goods and	101,730,000	104,000,000	109,307,000
Rendering of Services:Sale of			
Goods:Publications:Tender Documents	20,980	21,945	22,933
Revenue:Non-exchange Revenue:Property Rates by	20,000	21,010	22,000
Usage:Agricultural Properties	9,266,212	9,692,458	10,128,619
Revenue:Exchange Revenue:Interest Dividend and	0,200,212	3,552,155	
Rent on Land:Interest:Current and Non-current			
Assets:Short Term Investments and Call Accounts	8,690,080	9,089,823	9,498,865
Revenue:Exchange Revenue:Interest Dividend and			· ·
Rent on Land:Interest:Current and Non-current			
Assets:Short Term Investments and Call Accounts	2,630,158	2,751,145	2,874,946
Revenue:Non-exchange Revenue:Property Rates by			
Usage:Vacant Land	21,843,295	22,848,087	23,876,251
Revenue:Non-exchange Revenue:Property Rates by			
Usage:Public Service Purposes Properties	16,849,630	17,624,713	18,417,825
Revenue:Non-exchange Revenue:Property Rates by			
Usage:Residential Properties	5,088,095	5,322,147	5,561,644
Revenue:Non-exchange Revenue:Property Rates by	05.000.115	07.000.757	00 005 504
Usage:Residential Properties	35,666,115	37,306,757	38,985,561
Revenue:Exchange Revenue:Interest Dividend and			
Rent on Land:Interest:Current and Non-current	111 051	404 007	405 500
Assets:Financial Assets Payonus:Non exchange Payonus:Property Pates by	444,251	464,687	485,598
Revenue:Non-exchange Revenue:Property Rates by Usage:Industrial Properties	10 701 405	11 207 010	11 705 761
Revenue:Non-exchange Revenue:Fines Penalties and	10,791,405	11,287,810	11,795,761
Forfeits:Fines:Traffic:Court Fines	26,225	27,431	28,666
i oneita.i iilea. Haiilo.Ootiit FIIIea	20,220	21,431	20,000

	Budget	Estimate Budget	
Revenue Per Source	2025	2026	Estimate Budget 2027
Revenue:Non-exchange Revenue:Licences or			
Permits:Road and Transport:Operators and Public			
Drivers Permits	94,410	98,753	103,197
Revenue:Non-exchange Revenue:Fines Penalties and			
Forfeits:Fines:Overdue Books Fine	12,063	12,618	13,186
Revenue:Exchange Revenue:Operational			
Revenue:Staff and Councillors Recoveries	30,000	31,380	32,792
Revenue:Exchange Revenue:Sales of Goods and			
Rendering of Services:Photo copies Faxes and			
Telephone charges	5,245	5,486	5,733
Business Registration	1,250,000	1,307,500	1,366,338
Electricity Connection Fees	2,000,000	2,098,000	2,196,606
·			
Deposit Fees (Land Parcels for future development)	2,000,000	2,098,000	2,196,606
SLP and Mining Trust Design Approvals (Land Use	, ,	, ,	, ,
Building plans)	2,000,000	2,098,000	2,196,606
Revenue:Exchange Revenue:Operational	, ,,,,,,,,,,,,,,,,,,,,,,,,,,,,,,,,,,,,,	, = = , = = =	,,
Revenue:Skills Development Levy Refund	2,098,000	2,194,508	2,293,261
	, ,	, - ,	,,
Total	437,402,628	474,722,600	516,061,588

REVENUE	OBSERVATION				
Rental of municipal facilities	Municipality generate income from various leases as part of the investment				
(community halls, leasing of office	property, however,				
space, guest house)	The challenge is that some of the leases have lapsed and other leases for				
	other municipal facilities are not in place.				
	Office of the CFO is in the process of receiving the lease agreements from				
	Corporate services to ensure that all the leases are market related.				
Collection rate	The municipality has a 75% collection rate against the targeted 95%				
Land use applications	The Municipality is generating an income from the land use applications.				
	The collectable application fees vary in accordance to land use type that				
	one is applying for. The fees are only payable once the application has				
	been approved by the CoGHTA. The payment for building plans and other				
	services are add on an ad hoc basis.				
Investment and tender documents	The interests earned on investment and tender documents are also				
	revenue sources				
Traffic functions	This remains key source of revenue in the municipality as municipality				
	claims 100% on learners licence, application fees. and				
	20% commission on the other transactions as agreed upon with				
	Department of Roads and Transport.				
Property rates	Municipality is levying rates across the jurisdiction of the municipality and				
	the main contributor of the property rates are mining, industrial, business,				
	and agricultural and households.				
	The municipality implemented the 2023-2028 General Valuation Roll on				
	the 1 July 2023.				

REVENUE	OBSERVATION
	Supplementary valuations are done on ongoing basis to ensure completeness through Section 78 of the MPRA. Fetakgomo Tubatse Local Municipality impose rates and taxes on the following areas which consists of three towns, farms and two townships. Towns Burgesfort
	Steelpoort Ohrigstad Townships Ga-Mapodile Tubatse A Farms Various Farms within FTLM jurisdiction
Refuse Removal	The municipality collects revenue from refuse collection from the residential and business properties. An additional revenue on refuse is generated from private disposal into landfill site.
Advertisement and billboards	Municipality operates various billboards through the use of advertising agency. The monthly invoices are issued to the advertising agency.
Electricity Revenue	Municipality was granted a distribution license by Eskom on all new developments and the Municipality is awaiting license from NERSA.

2.8. Basic Service Delivery and Infrastructure

2.8.1. <u>Infrastructure And Services</u>

To effectively build a developed platinum city for sustainable human settlement, FTLM commits to work tirelessly to improve the condition of Basic Service Delivery and infrastructure development in the following Key development areas:

- Water and sanitation.
- Road's infrastructure and Storm Water Management Systems.
- Energy supply and management.
- Engineering services for Housing.
- Waste Management.
- Public transport.
- Telecommunication.
- Sports Facilities and
- Community enhancement projects (Civic center and libraries).

Service delivery is a stimulus for economic growth and inclusion. The growth and realization of the pursued Developed platinum City begins with sufficient delivery of services under the afore mentioned key development areas. FTLM has conducted a situational analysis to help council and management understand the extent of service delivery backlog within the municipal boundaries and for the municipality to sufficiently develop an infrastructure projects pipeline and to seek to expand our revenue base to meet the increasing demands which currently constraints our limited resources.

2.8.2. **Power and Electricity**

Eskom is the license holder for electricity distribution in Fetakgomo Tubatse Local Municipality. The Municipality aims to obtain a distribution license to ease electricity distribution to local households and ultimately resolve the Electricity Capacity Constraints issues in FTLM.

The Municipality has signed a MOU with The Housing Development Agency for development of Townships and RDP housing. HDA is a housing development authority in FTLM. It is worth noting that the Municipality is faced with the highest amounts of backlogs in almost all areas of development and strategic measures are being put in place to fight this pandemic.

Eskom has initiated some Bulk Energy projects which will make available capacity to connect most of the households which are in need of electricity connection. The following table summarizes the status of capacity availability across the municipality.

Network Capable households	Under Construction	Pre-CRA (Design stage)	No Response (Not covered)
10 461	18 657	1 667	3 345
	34	130	

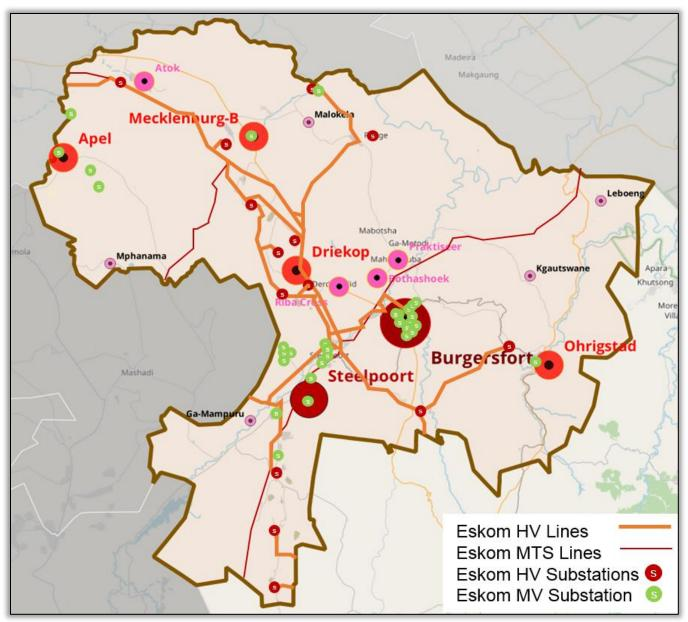
The Current Eskom Capacity can connect a total of 10 461 households and other bulk infrastructure projects are underway to unlock capacity to for 18 657 in the wards mentioned below:

VILLAGES	WARD(S)	NO OF CONNECTIONS	FEEDER NAME	PROJECT NAME	STATUS
Dithamaga , Tsakane	27	636	Merensky / Lavino	None, network capable	Network
			22kV		Capable
Tukakgomo, Dingindoda , Ga-	2, 6,	2,008	Merensky /	None, network capable	Network
Mampuru, Dithokgeng ,			Winterveld 22kV		Capable
Dipolateng					
Burgersfort ext 71, Burgersfort	18	2,593	Burgersfort West /	None, network capable	Network
ext 72, Burgersfort Ext 58,			Elephant Hill 22kV		Capable
Burgersfort ext 54					
Motaganeng ext 2	18	234	Burgersfort West /	None, network capable	Network
			Motaganeng 22kV		Capable
Ga-Mongatane , Tjate ,	10, 8, 20,	1,717	Middelpunt /	None, network capable	Network
Dithabaneng , Maakgake ,			Selepe 22kV		Capable
Tidintitsane					
Ga-Mahlokwane, Ga-	17, 12,	3,273	Steelpoort /	None, network capable	Network
Mamphahlane,	12, 8,		Maandagshoek		Capable
Sehlaku, Diphale , Mamphahlane			22kV		
, Makabing , Suncity new stand					
Serafa , Ga-Makgopa	9	464	Middelpunt /	Middelpunt / Kgoete 22Kv	Construction
			Kgoete 22kV		Stage
Mareseleng	25	200	Burgersfort West /	Burgersfort	Construction
			Kimali 22kV	West / Kimali 22kV	Stage
Bothashoek Ext, Mashemong	20	1,900	Burgersfort West /	Burgersfort	Construction
			Kimali 22kV	West / Kimali 22kV	Stage

VILLAGES	WARD(S)	NO OF CONNECTIONS	FEEDER NAME	PROJECT NAME	STATUS
Mandela East, Mandela West,	5, 20, 23	3,423	Steelpoort /	Burgersfort	Construction
Bothashoek , Mashamothane	25		Badikila	West / Kimali	Stage
Ext,			22kV	22kV	
Mashamothane Ext, Mashifane					
Park,					
Mohlarutse , Madiseng ,					
Motlailane					
Ga-Moraba Leboeng, Ga-		1,468	Ohrigstad /	Ohrigstad / Rietvlei 22kV	Construction
Nkoana, Rutseng , Leboeng ,	26, 1, 23		Rietvlei	feeder split	Stage
Kgotlopong			22kV		
Ga-Phasha , Tjibeng,	6, 15,	2,868	Middelpunt /	Pitso Substation	Construction
Morapaneng ,	9, 14,		Hooggenoeg		Stage
Ditwebeleng, Sehunyane ,			22kV		
Magobading , Moshira , Moroke ,					
Seokodibeng					
Maretlwaneng , Penge , Ga-	16, 9	1,673	Penge / Egnep	Pitso Substation	Construction
Moraba , Ga-Phala , Malokela ,	14		22kV		Stage
Motloulela					
Taung , Praktiseer Mountain	22, 13, 26,	4,988	Penge / Penge	Pitso Substation	Construction
square ,	16, 31,		22kV		Stage
Magaba Park, Kgopaneng ,	31, 23,				
GaMotshana, Mokobola ,					
Mabocha,					
Maahlashi , Mafarafara					

VILLAGES	WARD(S)	NO OF CONNECTIONS	FEEDER NAME	PROJECT NAME	STATUS
Ga-Mashishi, Shakung, Ga-	10, 15,	1,673	Steelpoort /	Pitso Substation	Construction
Selala, GaMpheti, Madikane	17, 8		Groothoek 22kV		Stage
Ga-Ratau, Ga-Ntake , Ga-Makua	29	1,267	Jane Furse /	Jane Furse / Tubatse	Pre-CRA
			Tubatse 22kV	22kV feeder strengthening	
Alverton	23	400	Burgersfort West /	Burgersfort	Pre-CRA
			Praktiseer 22kV	West / Praktiseer 22kV	
				strengthening	
Matimatjatji, Ga-Maepa, Ga-	12, 29, 27, 28,	3,345	Unknown Pole	No response due to	No response
Маера,	9		Number	unknown pole numbers	due to unknown
Kalkfontein , Ga-Masha , Ga-					pole numbers
Rantho ,					
Ga-Rantho, Madifahlane					
TOTAL CONNECTIONS		34 130			

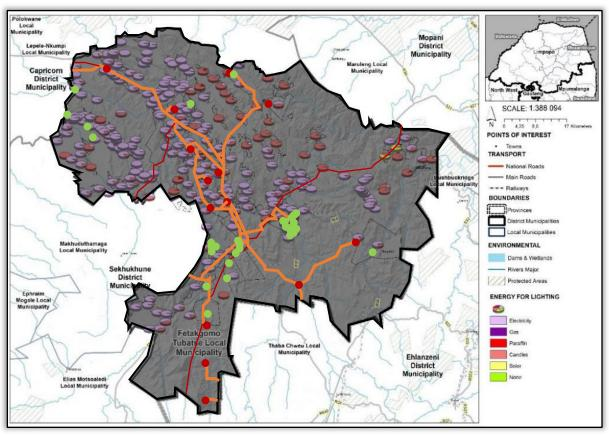
The main electricity network is concentrated along the primary road network (R37 and R555) and is mostly intensely concentrated within and around the Burgersfort and Steelpoort regions.



Source: LED Strategy Status Quo 2021

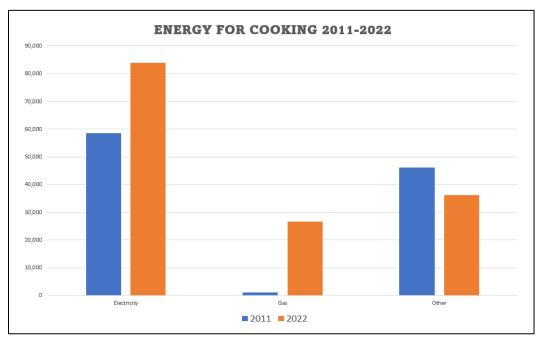
This does (again) raise concerns from the settlements that have been spatially separated due to sprawl being further limited in terms of investment opportunities but also low-income individuals who could be increasingly driven to set up illegal connection in order to gain access and straining the infrastructure as it receives less maintenance due to a lack of fiscal capacity.

The map below indicates the electricity lines that exist within the municipality and the energy used for lighting:



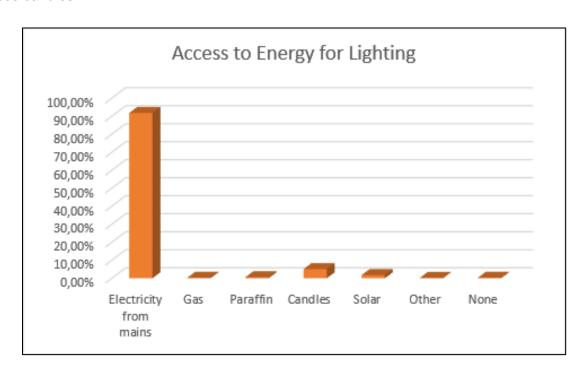
Source: FTLM Spatial Development Framework 2020

The figure below shows that the majority of households have access to electricity for cooking. This shows a steady increase from 2011-2022



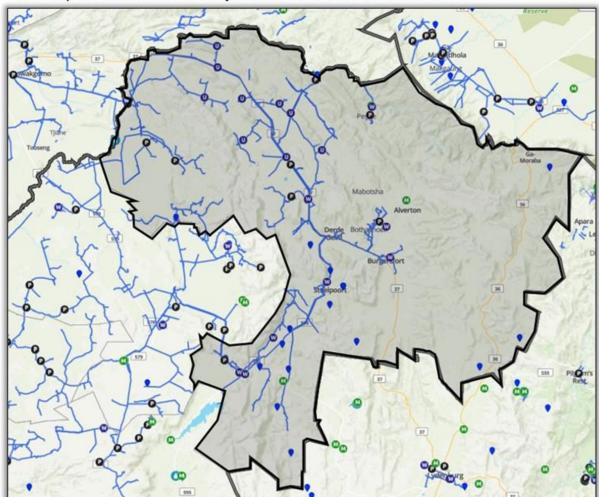
Source: Statistics South Africa Census, 2022

The figure below shows that the majority of households uses electricity for lighting and very few uses candles.



2.8.3. Water and Sanitation

The Sekhukhune District Municipality is the water authority responsible for bulk water supply and reticulation and Sanitation management. FTLM has a role of identifying water backlogs and sanitation challenges in its area of jurisdiction, liaising with the district municipality, and facilitating the service delivery.



The map below indicate the major water infrastructure within FTLM:


Source: LED Strategy Status Quo 2021

The water infrastructure in the municipality (as expected) is concentrated around the R37 and R555 roads.

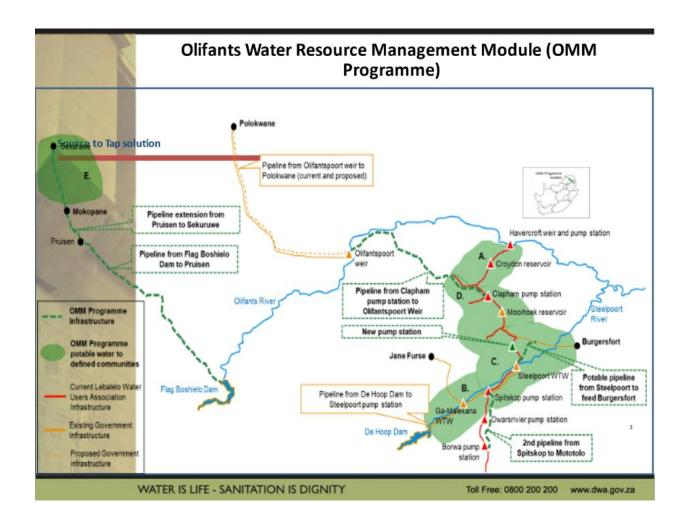
Roughly 1/3rd of the population (36%) does not have access to water, and this is likely from the large swaths of the municipality where the water infrastructure does not extend and, on a larger scale, South Africa being a generally water scarce country. There has also been a lack of operation and maintenance of water infrastructure due to a decrease in fiscal and labour capacity which leaves the infrastructure in the, relatively, well serviced

areas unable to handle the large influx of people looking for work opportunities and services.

The figure below shows that 34.40% have no access to piped water, 24.20% have access to piped water inside dwelling, 21.80% have access to piped water inside yard and 19.60% have access to water on communal stand.



Source: StatsSA Census 2022



FTLM must engage Lebalelo Water Association and SDM in consultation with the OMM to avoid failures associated with attempts to export raw water through dry villages.

2.8.4. Water Challenges or Backlog

The table below gives a picture of challenges from ward 1 to 39 in terms of accessibility of water in the municipality.

WARD	CHALLENGES OR BACKLOG
NO	
01	Maepa Need reservoir and water pipes extensions to Ramakgae section
	Maintenance of Ohrigstad Resvevoir and old infrastructure
	Need boreholes and pipes at Pureplaas
	Mokutung no underground water community can benefit from the neighboring farms
	Mapareng need addition boreholes with pipes extension and connect to Moshate
	Malaeneng need electrification of the borehole with pipes extensions

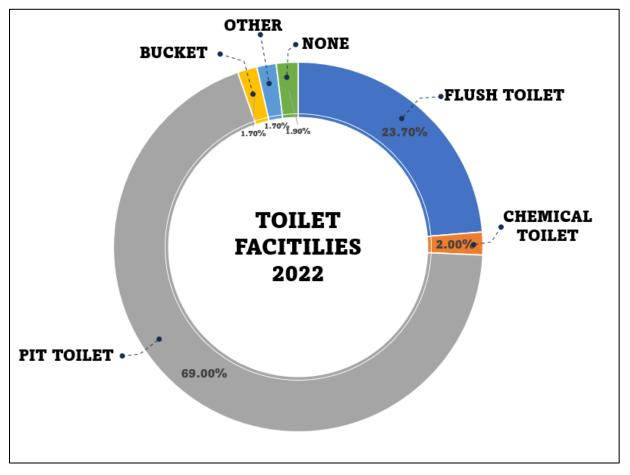
WARD	CHALLENGES OR BACKLOG
NO	
	New stands need additional boreholes with pipe extensions and maintenance of the
	steel reservoir
	Ga-Mabelane need additional borehole to cater the whole sections
	Makgalane need additional borehole with pipe extensions
	 Makopung need additional borehole with pipe extensions and removal of the trapped steel pipes inside the borehole
	Need water at Mapareng Maxemong section
02	All villages
03	All villages
04	All villages
05	All villages
06	All villages
07	Mooihoek need maintenance and extensions
	Frans, Gowe, Legonong, Kampeng, Boitumelo and Holong need connection
	Tsidintsi no infrastructure
	Mashibishane no infrastructure and electrification of borehole
00	Water shorters at Dishala and Maketa
08	Water shortage at Diphale and Makete
09	All villages
10	All villages
11	All villages
12	Need boreholes at Mamphahlane, Hwashi Difagate),Swale,Komana,Mpuru
	Sekiti,Mahubane,Sehlaku,Molongwane &Balotsaneng
13	All villages
14	Water at all villages
15	All villages
16	Purification and monitoring of water at Ga-Mokgotho
	Water crisis at Penge Centre A and B and Gaishe sections Kgopaneng,
	Maakubu,Moraba,
17	Diphukubjeng Ga-Mphethi, Hlolo and Ditholo Ga-maapea, Leshwaneng and Maatadi
	Ditxhosaneng Ga-Manyaka, Dikwateng Ga-Selala, No.05 section Mahlokwane Natlela
10	Water reticulation at Segarang Towelengle Machamethens B1 and Zone4 Durgersfort
18	Water reticulation at Segorong, Tswelopele, Mashamothane B1 and Zone1, Burgersfort Ext 10, Magaba Township,
19	Most section experienced water shortage
20	Need the transformer to be connected so that we can get water from our old
	infrastructure(Tubatse).

WARD	CHALLENGES OR BACKLOG		
NO			
	Need the infrastructure to be checked if there are any leakages or burst pipes since they		
	last worked all sections		
0.4			
21	Motlolo-Mabeng and Taung section need pipe connections and four installation of pipes Sekopung Extension of Dam		
	Ga-Makofane Matswale section need water pipes connection		
	Pidima Stars section need drilling of boreholes		
22	Taung, Makotaseng, Matokomane, Motodi, Shushumela ext 11		
	aung, manetasong, materiaman, meteau, onanamata entre		
23	All villages		
24	Rehabilitation of pipelines and reservoir at Paeng Lebalelo section,Ga-		
	Kgwedi,Masakeng and Gamolai		
	Rehabilitation oof pipeline and reservoir at Makgwareng, Matsiretsane, and		
	Phadishanong		
25	Rehabilitation of pipeline at Dresden Madiseng zone 1 & 2 no water, Mashemong, Mashamothane zone 2 to 8 all zones need		
20	reservoirs to supply water across the village, Mareseleng		
26	Rutseng,Ga-Nkwana,Phiring,Moraba,Tswenyane,Banareng,Lepelle		
27	Kalkfontein, Dithamaga and Buffelshoek no water		
28	Need for boreholes at Ga-Rantho, Ga-Rantho Ntswaneng, Ga-masha, Ga masha		
	matikiring		
29	Magohlong new stand no water		
30	Need water reticulation,reservoir and 6x jojo tankers, extension of pipes at		
	MabochaMapareng,Malayeneng,Magabe Park and Mokobola		
31	No water at All villages in water 31		
32	No water at Seokodibeng, Taung, Segololo, Ga-Phasha, Malaineng		
33	All villages		
34	No water at Mafeane, Maruping, Bogalatladi		
35	New pipe line at Madithame new stand, Malogeng new stand, extension of water pipes		
	from existing boreholes		
36	All villages		
37	Extension of pipeline across villages,additional dam needed at Seraganeng,Ga-		
	Matebane, Malaeneng A&B, Moshate, Mototolwaneng, Matamong, Magagamatla, Strykraal		
	B,Sepakapakeng and Ga-Matlala		
38	Boreholes, extension of pipes and addition reservoir needed at Mashilabele,		
	Phahlamanoge, Masehleng, Matlou Ga-seroka Phageng, Ga-mmela and Ga-		
39	radingwana Extension of water pipes at Ditlokwe, Dibilwaneng, Masehlaneng/Sehweleshane		
JJ	Extension of water pipes at Ditionwe, Dibliwationy, Maserialiony/Seriwelestialie		

The table below indicates the list of the current status of Wastewater Treatment Works:

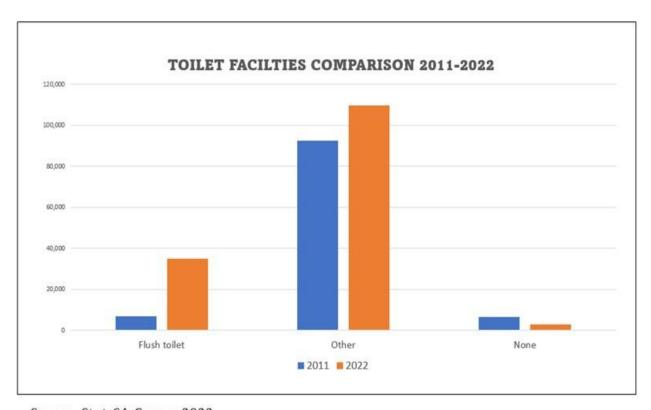
LOCATION	TYPE	PRESENT CAPACITY	REQUIREMENT
Burgersfort	Conventional	1.5Ml/day	Increase capacity
Praktiseer	Ponds	0.4Ml/day	Increase capacity
Penge	Conventional	Dysfunctional	Must be revitalised
Ga-Mapodile	Ponds		Increase capacity
Ohrigstad	Septic tanks		Construction of new
			sewerage system
Steelpoort	Conventional	0.5ml/day	Increase capacity

The figure below shows that the majority of households uses pit toilets for sanitation. 23,70% uses flush toilets.



Source: StatsSA Census 2022

The figure below shows that most households use other means of sanitation. These could be pit latrines with or without ventilation. There is a steady increase in households that have access to flush toilets and a decrease in households that have no access to sanitation.

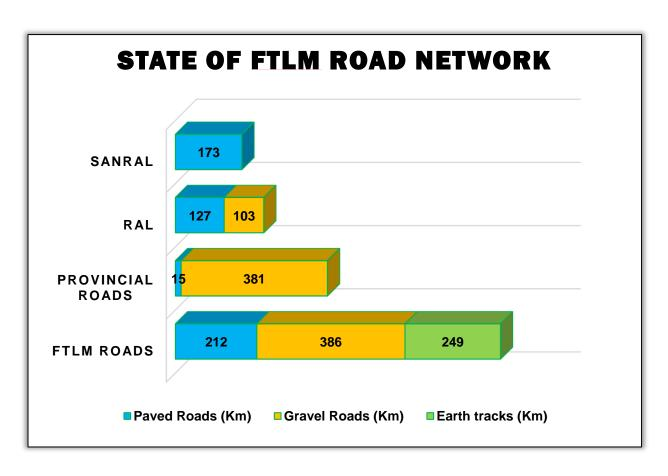


Source: StatsSA Census 2022

2.8.5. Roads and Storm Water

Two-thirds (68%) of the municipal roads remain unpaved, with 53% being gravel roads and 15% only being earth tracks.

The Special Economic Zone and the Presidential Special Package initiatives necessitate a need for the Municipality, Road agency Limpopo, and South African Road Agency to start prioritising the widening and upgrading of the D4190 Pelangwe to R37, R37 road (Polokwane to Burgersfort), and the R555 road (Middleburg to Burgersfort).



STRATEGIC ROADS	STRATEGIC IMPORTANCE OF THE ROAD
D4190 (Pelangwe to Mabulela) (15 km)	The road hugs Burgersfort, Polokwane and other special places in Limpopo such as Moria, Podingwane et cetera, its potential is to increase economic fortune and viability of Apel area and lead to promotion and optimum exploration of tourism.

STRATEGIC ROADS	STRATEGIC IMPORTANCE OF THE ROAD
D4140 Mabocha to Makubu; D4134 Molokela to Penge	Connects Morulaneng; Pidima; Kgopaneng; Malokela to R37 Connecting Praktiseer; Ga-Motodi; Makotaseng and Taung
D4200 from Mashilabela to R37 through Tjate,, D4200 from Ga Nchabeleng to Mphanama (Sepakapakeng), D4200 from Ga Maisela to Apel Madithame	The road connects to Jane Furse which is one of the growth points of the District (SDM) in terms of the District's Spatial Development Framework. Further connect from Debeila to Mphanama, Nchabeleng to Nkwana, Mashung, and Mabopo to Sekhukhune college or FET.
D737 Steelpoort to R37 towards Lydenburg;	Connect Bugersfort , Polokwane & Mpumalanga
D4150 from Ga-Motodi to Taung;	Connects settlements (villages) within the Municipality, increase mobility and ease access to services (i.e health, education etc)
D4129 Ga Phala to Seokodibeng to D4130 Habeng, D4126,4127 D4126, D4127 (Tjibeng to Rostock to Shubushubung)	Connects settlements (villages) within the Municipality, increase mobility and ease access to services (i.e health, education etc)
D4144 Mabocha to Makofane, D4179 from Mokofane to Shakung, D4177 from Shakung to Masete, D4176 from Masete to Thokwane, D4172 Ga Mathipa to Podile, Selala to Mphethi, D4182 Serafa to Moroke, D4131 Ditwebeleng to Morapaneng	Connect Burgersfort & Polokwane through R37 & has the potential to vibrate the local economy.
D4252 Mphanama to Mashabela	The Road connects to Mashabela from Janefurse to Polokwane and links Fetakgomo and Makhuduthamaga local municipalities
D4180, D4185, D4170, D4167, D4168 (Sefateng/Bokoni Platinum Mine to Diphale/Driekop to Crossing to Tukakgomo) (70 km)	Connect Bugersfort with Apel and also has the potential to vibrate the local economy.
D4252, D4200, D4213, D4212, D4220, D4185 (Road D40454 (47 km)	Connects Makhuduthamaga subsequently connect Mpumalanga, Gauteng and Kwa-Zulu Natal Provinces.

STRATEGIC ROADS	STRATEGIC IMPORTANCE OF THE ROAD
D5013 (Phasha/Makgalanoto to R37 to Tswaneng to Sentlane to Ledingwe)	Connects settlements (villages) within the Municipality, increase mobility and ease access to services (i.e health, education etc)
D4160, D4163, D4158, Banareng to Makupung, D4154 from Leboeng to Phiring, D4243 kgautswane to Mokutung, D2277 Mokutung to R36 , D4118 Mapareng, D4242 Phiring, D4142 from Ga Moraba to Motshana & Mafarafara	The road connect R36 toward Tzaneen, Mbombela & Burgersfort
D4197 (Malogeng to Malomanye), D4196 Malogeng to Mphaneng	Intersects settlements (villages) within the Municipality, increase mobility and ease access to services (i.e health, education etc)
D4128, D3130 (Lesetse to Seokodibeng) and Ga-Phasha to Ga- Mampa	Connects settlements (villages) within the Municipality, increase mobility and ease access to services (i.e health, education etc)

There is a high backlog of 362 Access bridges from ward 1-39 (both low level culverts and High level) needed to create access between neighbouring villages, access to schools and access to Graveyards.

The need for bridges is identified at the following areas:

WARD NO	PRIORITIES	VILLAGES
01	Bridges	Access bridges next to Mokutung Primary
		Mapareng after R36 road
		Need access bridge Makgalane next to Makgalane primary
		and Makopung cemetery
02	Access Bridge	Need 4x access bridges
		Mahlakwena,Malaeneng,Tukakgomo
		Garagopola,Molawetsi,Mapodile,Legabeng,Shushumela,M
		shengo ville,Dingi Ndoda
03	Access Bridges	D4206 (Bridge to Maroteng)
		(D4206) Bridge from D4190 to Maroteng
		Matebeleng to Ga Phasha
		Rite Ga-Maile Shop
		Mogohlwaneng Bridge
		Mmakopa bridge

WARD NO	PRIORITIES	VILLAGES
		Phukubjane Bridge
04	Access Bridges	Matxianeng Section
05	Access bridges	Between London sethokgeng and Mosebu Mandela Lepakeng Makgemeng
06	Access Bridges	Ga-Phasha and Mampuru
08	Access Bridge	Tsokung to Seuwe,Molapa Phiri,Manjekane,Modimolle and Magabaneng
10	Access bridge	Mongatana Marapong section Dithabaneng access bridge Tjate need 2 access bridges at Makete Makgopa access bridge Madifahlane need 2 access bridges
11	Access Bridges	Maroga-Maputle need a bridge Mooihoek 01 Difataneng to Sehlaku need bridge
12	Access Bridges	Mamphahlane Village Mowa access bridge (joining mamphahlane and sehlaku village) Mamphahlane Crech access bridge (joining Mamphahlane sports ground) Mokgase access bridge (joining Mamphahlane sport ground and Moripane ZCC church main road) Swale Village Makwakwa access bridge (joining Setlopong primary / Sun City and Swale Village) Downstairs access bridge (joining Mohlala Tuck Shop, Motomelane (Ratau Primary School) and Phutinare Secondary School) Bohlankana access bridge (joining swale sports ground and Phutinare Secondary School) Komana Village Putimogolodi / Maleswielane, Motse / Mategeng access bridges (joining Phutimogolodi Secondary School, Makobote Primary School and Pitsaneng) Hwashi (Difagate) Mpitikwane access bridge (joining Mamphahlane and Hwashi Village) Mabudubutswane access bridge (joining Hwashi and Mamphahlane Village) Balotsaneng Maletle access bridge joining Sehlaku 1 graveyard

WARD NO	PRIORITIES	VILLAGES
		Lepakeng access bridge (joining Sehkaku 2 / Banareng graveyard) Sehlaku Village Leopeladitshipa access bridge need upgrading joining Mahubane Village
13	Access bridges	Access bridge on the road to Leolo Technical High School Access bridge next to Big Palace tarven
14	Access Bridges	Need (3) access bridges Need access bridges at Magobading
15	Access bridge	Morapaneng Shakung
16	Access bridges	Small access bridge at Ga-Mokgotho,Ga- Motshana,Lefahla,Moraba,Maretlwaneng,Penge Access bridge to Newtown and between Newtown to Penge Hospital
17	Access Bridges	Naume to Ntoshang Ga-mahlokwane Diphukubjeng Monokwaneng -Ga-Mphethi between mamogege and Rasupi next to makofane Café
19	Access Bridges	Ga-Komane bridge to access schools and life in particular that connects the tarring road,D446 and clinics Barcelona to Ga-Maroga assisting learners from point one to point B Sehlaku to Difataneng village
20	Access Bridges	Pologong to Phukubjeng access bridge. Dithabaneng to Pologong access bridge. Pakaneng to Phelindaba access bridge. Mmiditdsi high school to Riverside gravesite.
21	Access Bridge	Motlolo Tribal office to Mafolo Primary school need access bridge Ga-Podile access bridge to Legoleng Access bridge at Ga-Makofane (Wela O hwe) section
22	Access bridge	Motodi from moshate to graveyard, taung from magokolotsaneng to ntlaisheng primary school, ext 11 motodi to shushumela, ext 11 specific main road for paving, monganeng to Morena access road, matokomane morolong to st Engenas, Stasir ring road and Mabelane section,
23	Access Bridge	Access Bridge at Lehlabile Secondary School, Mathafeng Secondary School, Access Bridge to access town and other villages
24	Roads and Bridges	Access road from Matshiretsane via Moshate to Makgopa Dresden access road

WARD NO	PRIORITIES	VILLAGES
25	Access bridge	Access road to Maakgongwane Access road to Ga-Molai Access bridge at Legoleng Primary Access road to Lebalelo and Setswinyane Zone 7 SkotiPhola to London, madiseng zone 2 to
23	Access bridge	mashemong
26	Roads and bridges	Access road to the cemeteries Rutseng, Ga-Nkwana,Banareng, Tswenyane, Access bridge to the cemeteries Banareng, Tswenyane, Access road Phiring, Moraba, Lepelle
27	Access bridge and Roads	Roads from Kalkfontein to Buffelshoek needs regravelling and 02 access bridges; Dithamaga need access bridge to cemetery, road from R555 to Thorncliffe has potholes need to be maintained
28	Access bridge	03 access brige Ga-Rantho Ntswaneng, Ga-masha access bridge from Sedibeng to Masago primary school, access bridge from road D 2219 to Matikiring
29	Access Bridges	Maphopha access bridge next to Mphosa Mmakololwane Makua access bridge from Madiete and Mashego schools to the graveyard Ratau access bridge to graveyard and Dikgageng primary school Ratau access bridge to the graveyard and Dikgageng primary school Maepa Motsetladi access bridge and Mpelegane, Moshate Ga-Maepa Magohlong Ntake access bridge at mmangwane Creche Access bridge at Magolego Maseven graveyard to Tribal office
30	Access bridges	Magabe Park,Malayeneng,Mapareng, Matsintsi, Mokobola, Mountain Square, Mountain View,Vodaville, Mabocha
31	Access bridge	Makgemeng, Mangabane and Kopie
32	Access Bridges	Seokodibeng,Mooilyk,Rostock,Mahlabeng,Taung,Segololo, Serishane Ga-Phasha,Ledingwe,Tjibeng
33	Access bridge	Access bridge at Ga-matsiana at ga selepe, Seduma at seelane, Mashegeng phashaskraal, Malaeneng Ga selepe and Sekutlong gravesite
34	Access Bridges	Mokgotho/Monametse access bridge to Gaselepe Mafeane to Malomanye route

WARD NO	PRIORITIES	VILLAGES
35	Access Bridges	Access bridges needed at makgathe village Pelangwe, behind Nkoana clinic, Ga Matheba Ga Nkoana, behind Morokalebole high school, behind Madithame school, Mahlabaphooko and Hlapo section and Mokgwanyane infront of Moleme cafe
37	Access Bridges	Sepakapakeng section 2 bridge at cemetery, I bridge at makelepeng sec school, 1 bridge between sepakapakeng and makgwane Magagamatala section 1 bridge mabetha supermarket, 1 bridge at cemetery, 1 bridge at Maboe primary Matamong section 1 bridge Mphanama primary school, 1 at Ga-Ngwato tarven, 1 at cementry, 1 at Ga-Khotjo, 1 at Ga-Mantjike Seleteng section 1 bridge at Ga-Inkhora, 1 at Ga-Moitsane, 1 at Ga- Mothwane Ga-Matebane section 1 bridge Ga-Mohloba driving school Ga Matlala 1 bridge Thabanaseshu, 2 bridge Ga-Mashabela Strydkraal B 1 bridge at Mabokotswane community hall, 1 at Mphanama community hall Malaeneng B.
39	Access bridge	Mamokalatsane dibilwaneng Sekubeng and Maroteng

A master plan for all above bridges is underway. The Municipality intends to raise funds through BFI to reduce the mentioned backlog. An MOU between FTLM, RAL, and Department of Public Works will need to be signed for a joint approval of the Access bridges project. Urban Road Network.

The Municipality has started with a master plan for Integrated Urban roads Master Plan. The Master plan seeks to find a solution for the traffic jam in Burgersfort, Steelpoort, and Apel Cross. The following new road network will be built in Burgersfort Town.

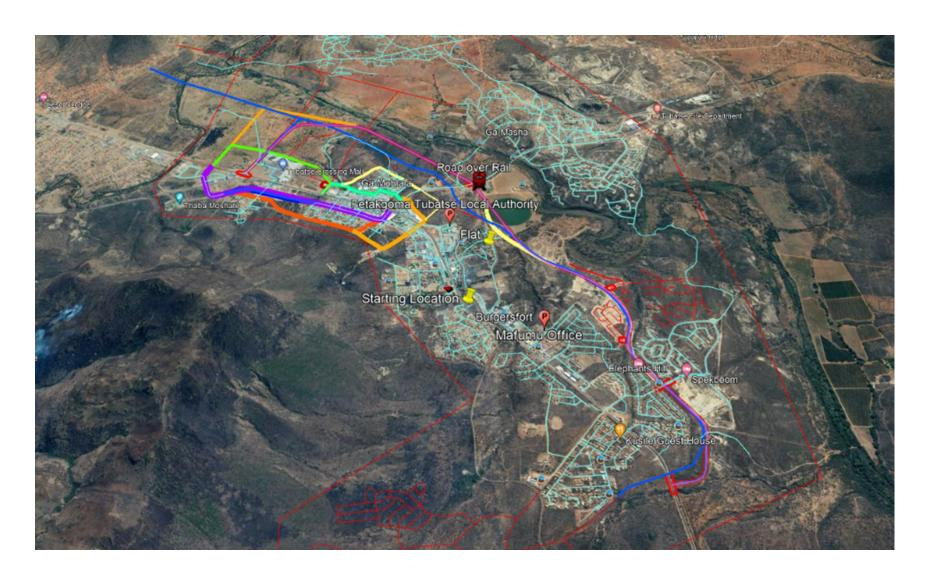
Some of the main roads within FTLM in bad condition:







THE INTERGRATED URBAN MASTER PLAN BURGERSFORT



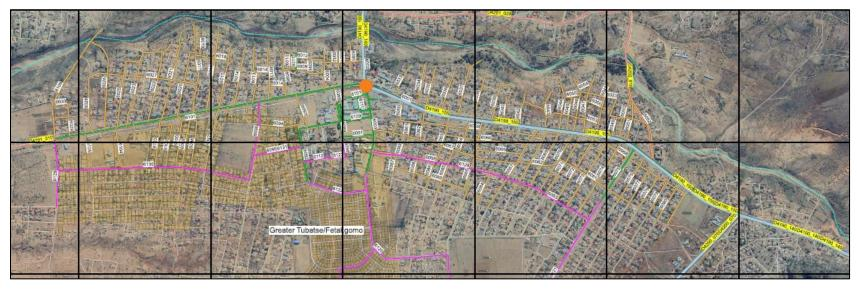
MAPODILE PLANNNED ROADS

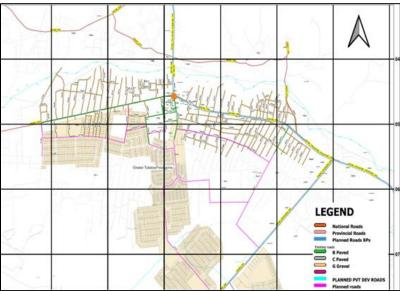


MAPODILE PLANNED INTERSECTIONS



Hoerarop/ APEL





OHRIGTAD PLANNED ROADS



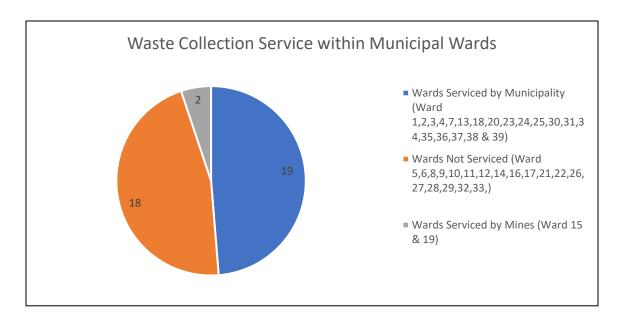
2.9. COMMUNITY DEVELOPMENT

2.9.1. Waste and Environmental Management Services

Waste Management

Waste management services within Fetakgomo Tubatse Local Municipality (FTLM) involve waste management awareness and education, recycling initiatives, waste collection, clearing of illegal dumps, storage, transportation, disposal of general waste as well as monitoring, enforcement of by-laws and relevant legislations. The services are intended to eradicate illegal disposal of waste, the deleterious effects of waste on human health and the natural environment. However, the municipality still experiences unauthorized disposal of waste, especially in areas that are not receiving the waste collection, along main roads, and informal business outlets.

The municipality has an endorsed Integrated waste management plan which is aligned to municipal planning documents including the IDP. FTLM is conducting waste management awareness and cleanup campaigns within its jurisdiction, and a process to develop new Burgersfort Waste Disposal Site in the Burgersfort Area to accommodate disposers to minimize traveling costs. In adherence to Section 22, 24 & 26 of National Environmental Management Waste Act No. 59 of 2008 (Waste Act), Fetakgomo Tubatse Local Municipality is rendering waste collection services, waste awareness and education, street cleaning, clearing of illegal dumping and waste disposal activities. Waste collection service is provided to businesses, governmental institutions and households within its jurisdiction and in accordance with waste collection standards. The waste management collection is rendered in both rural and urban areas through contracted and in-house services provision methods as reflected in the chart below.



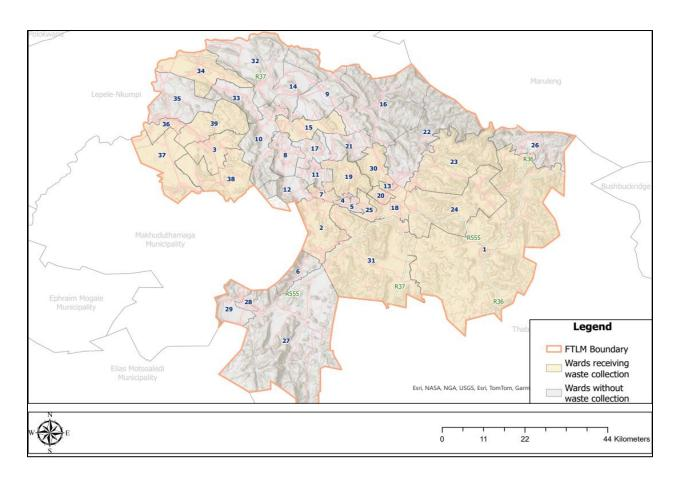
The municipal wards receiving waste collection by the municipality is at 49% whilst 5% is for the areas that are being serviced by the mines. Almost 46% of wards are not receiving waste collection.

Kerbsite/Skip bins are placed at strategic points in the following areas:

NO	AREA	WARD NO
1	Burgersfort	Ward 18 & 31
2	Bothashoek	Ward 20
3	Gowe and Mooihoek	Ward 7
4	Praktiseer Ext 2, 3 and 4	Ward 13 & 30
5	Riba Cross	Ward 4
6	Steelpoort	Ward 31
7	Mapodile	Ward 2
8	Mohlaletse	Ward 3
9	Strydkraal A	Ward 36
10	Strydkraal B	Ward 37
11	Ga-Nkoana	Ward 36
12	Mabopo	Ward 36
13	Ga-Nchabeleng	Ward 36
14	Apel	Ward 35
15	Mashilabele	Ward 38
16	Driekop Post Office-Maditameng	Ward 7 &19
17	Ga-Mashishi	Ward 15
18	Mashifane Park	Ward25
19	Mashung, Mabopo,	Ward 36,
20	Alverton	Ward 23

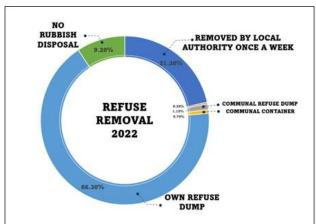
21	Dreseden	Ward 24
22	Lerajane	Ward 39
23	Appiesdoringdraai Motaganeng	Ward 18
24	Ohrigstad	Ward 01
25	Mpahanama	Ward 37
26	Atok	Ward 34

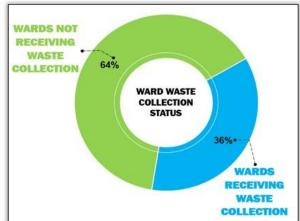
The figure below indicates waste removal within FTLM:



46% of the municipal wards do not have access to waste removal as compared to 54% of the wards which are mostly located along the main movement network. This is likely due to dispersed settlement patterns amongst other reasons.

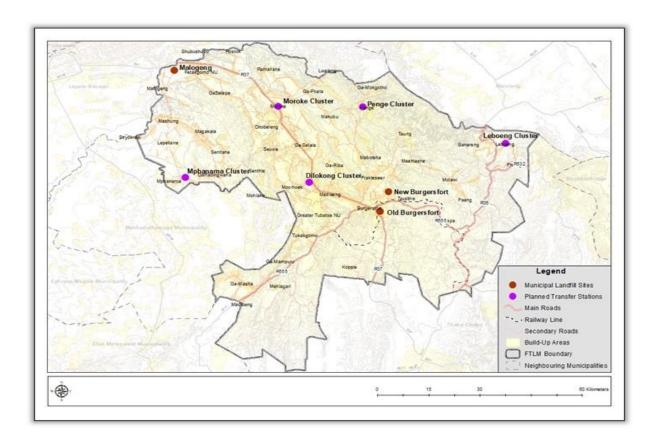
The charts below from Stats SA community survey 2022 projects the municipal waste collection in 2022 as follows:



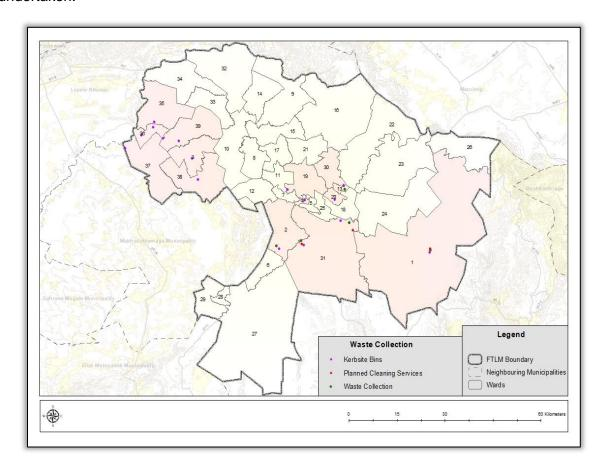


There's however been an improvement of 8% in the previous 2 years.

The figure below shows municipal landfill sites (old and new) in Burgersfort and the other one in Malogeng. The planned transfer stations are located in Leboeng, Mphanama and Dilokong cluster.



The figure below shows the areas where households & kerbside/skip bins waste collection is undertaken.



The backlog in waste collection is experienced in informal settlements next to mining activities and in villages. The municipality has given much focus on the cleaning of towns to improve environmental management and promote local economic development. The cleaning of town projects are being implemented in Burgersfort, Steelpoort, Ohrigstad and Apel.

Fetakgomo Tubatse Local Municipality is dominated by mining industries which generate voluminous amount of waste. Mines have sub-contracted private companies to collect and dispose waste on their behalf. General waste is disposed of at municipal landfill site whilst hazardous waste is being transported outside the municipality. Estimated volumes of general waste disposed at municipal landfill site is at average of 960 tons per month.

2.9.2. <u>Environmental Management</u>

Climate Change and Adaptation

The Municipality is characterised by high mountainous terrain, so development occurs in valleys and dispersed settlements, especially in the northern regions. Climatic conditions in FTLM may be sub-tropical, making it favourable for agricultural activities. Summers are mainly humid with hot temperatures, often reaching over 35°C between October and March. On the other hand, during the winter months, warm temperatures are experienced during the day and tend to be cool to cold at night and in the early morning. Rainfall patterns in FTLM are already highly variable in seasonality and location.

Generally, rainfall occurs in late summer (around February) but tends to be unpredictable. As a result, annual rainfall varies across the municipal area. The north-eastern regions receive more than 1000 mm on average, while the eastern and southern areas receive between 601-1000 mm per year. The more significant central and western regions receive approximately 401-600 mm of annual rainfall. The highly variable rainfall in FTLM may threaten various socio-economic activities and livelihoods, such as rain-fed crop production. Approximately 80% of land cover within the FTLM is natural, comprising bushveld, woodlands and grasslands.

The low-lying areas, such as Burgersfort and Steelpoort, support the most fertile soils in the municipal region; these are deep, well-drained and good-quality sandy/loamy soils which are mostly suitable for agricultural production (EbA concept note, 2022). The heatwaves are experienced in summer and drought in winter. To adapt to the effects of climatic conditions, the municipality has planted over 1000 indigenous trees and currently introducing solar panels as source of renewable energy to minimize the use of direct energy from Eskom.

Air Quality Management

There are two air quality monitoring stations within Fetakgomo Tubatse Local Municipality which are managed by Sekhukhune District Municipality (SDM) and Limpopo Economic Development Environment and Tourism (LEDET). The stations are located at Mapodile and Moroke areas. SDM is currently the regulatory authority responsible for issuing atmospheric emission license and monitoring the sites. The municipality has noise measuring devices to measure disturbing noise and noise nuisance to ensure enforcement in line with the gazette noise control by-law. The air

quality management plan and by-law are still at a draft stage. Air pollution is also an issue in the municipality, largely due to mining activities which are concentrated in Burgersfort which has been identified as a Special Economic Zone (SEZ), and has several platinum and chrome mines, and other associated industries (LEDA, 2017). As such, Burgersfort and surrounds has been listed under the Department of Environmental Affairs and Tourism (DEAT)'s list of air quality hotspot sites due to the presence of these mines (LEDA, 2017). Mined minerals are transported along provincial roads, which creates a high volume of traffic along these routes, hence exacerbating the air quality issue in the region.

Biodiversity

The municipal area is home to abundant wildlife, bird species, flora, and important aquatic and terrestrial habitats, including rivers as well as wetland systems. According to the Greater Sekhukhune District's Spatial Development Framework (SDF, 2018), the northern and northeastern regions of FTLM have a high occurrence of Red Data species and Key Vegetation Communities. However, this presents a problem as these areas, particularly around Steelpoort, are characterised by large human settlements and mining activities. FTLM as part of SDM is characterised by severe erosion and degradation for several reasons, including the dispersed nature of the region. To maintain the natural environment, there are 15 national nature reserves within the municipal borders. The nature reserves are predominantly concentrated around the northern and eastern regions. In addition, the Kruger to Canyons Biosphere, a prominent biodiversity conservation area in South Africa, crosses the northern border.

Disaster and Risk management

Disaster Management business unit gets their existence from Chapter 04 of National Disaster Management Act No: 57 of 2002. The Act provides for an integrated and coordinated approach to disaster management in municipal area with special emphasis on prevention and mitigation by departments and other internal units within the administration of the municipality as well as other role-players involved in disaster risk management in the municipal area. It requires capabilities to manage risk on an ongoing basis and to effectively anticipate, prepare for, respond to, and monitor a range of natural and other hazards.

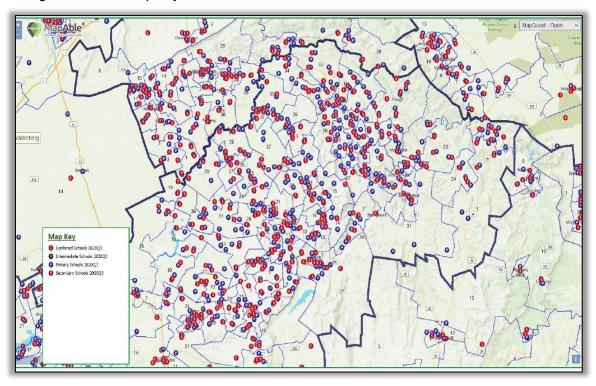
The municipality is prone to drought, floods, heat waves and fires which has seen the municipality having an approved Disaster Management Plan to can guide interventions and adaptations. The municipality's riverine systems suffer from degradation due to pollution, which is largely caused by upstream agriculture, mining activities and industrial discharges (Limpopo Economic Development Agency [LEDA], 2017). The Steelpoort river, which flows through the northern area of the municipality has been especially degraded due to current and historic agricultural activities as well as infrastructure (LEDA, 2017).

In addition to mining, agriculture is a significant economic activity and land use in the FTLM (LEDA, 2017). This land use is largely concentrated in the region's flatbottomed valleys, which consists of extensive community crop farming, with majority of the FTLM community relying heavily on subsistence farming, which is threatened by erratic rainfall due to climatic change conditions. In addition to this, landscapes have been extensively degraded and cleared of vegetation due to extensive agriculture, the construction of bulk water pipelines, industrial infrastructure and brick manufacturing activities (LEDA, 2017). This is especially an issue along riverine systems, with riparian vegetation being cleared for wood or degraded due to overgrazing from free-roaming livestock which serve as a livelihood for the FTLM's rural communities (LEDA, 2017). The LEDA Strategic Environmental Assessment (SEA) Report (2017) recommend implementing aquatic impact buffers along the main stem of the Steelpoort river in order to prevent the impact of these various land uses on river quality. Buffer areas are provided for residential, commercial, transport, infrastructure, industry and sewage treatment works. It is proposed that these activities and developments are set back from the river.

2.9.3. Social Facilities

Education

There are combined, intermediate, primary and secondary schools within FTLM jurisdiction in as far as schools are concerned. The figure below shows the distribution of educational facilities throughout the municipality.



The table below shows the total number of educational facilities in the municipality:

Descriptions	Totals
Combined School- Private	8
Combined schools- Public	1
Primary Schools - Public	232
Secondary Schools- Public	122
Secondary Schools- Private	02
Higher Institutions	2
Special school	1
ECD Centres	250

The municipality has conducted a need assessment on educational facilities in various wards as provided below.

WARD NO	SCHOOL INFRASTRUCTURE NEEDS BY TYPE			
01	Need a secondary school at Maepa			
	Mareologe primary at Ga-Mabelane need renovations.			
	Mokutung Primary also need renovations			
02	Mahlakwena, Malaeneng, Tukakgomo			
	GaRagopolaMolawetsi, Mapodile, Legabeng, Shushumela, Mshengo ville, Dingi			
	Ndoda			
	Mahlakwena, Malaeneng,Tukakgom			
	Garagopola, Molawetsi, Mapodile, Legabeng, Shushumela, Mshengo ville,			
	Dingi Ndoda			
12	Grading and re-gravelling of all sport fields; Ratau Primary school, Setlopong			
	Primary School, Molaka Primary School, Moruladilepe Primary school,			
	Phutinare Senior and Secondary School, Morole High school.			
	Grading and re-gravelling of sports grounds in all villages as follows:			
	Mamphahlane, Hwashi, Swale, Mpuru, Komana, Sekiti, Crossong, Mahubane, Sehlaku and Balotsaneng			
	School that needs rebuilding or new construction			
	Setlopong Primary School			
	Ratau Primary school			
	Phutinare Sen Secondary School			
	Marole High School			
	Schools need extension of blocks / upgrading.			
	Molaka Primary school			
	Moruladilepe Primary School			
15	Moroke and Makofane need additional block			
17	Selala village			
21	Sekopung (Ntibaneng Sec school need additional block, sanitation,			
	Nkgomeleng (Ga-Podile) lack of educators and Rootse Primary overcrowded			
	Pidima – Kgomatau primary need two additional blocks			
22	-Extention 11			
31	Mangabane			
37	Primary schools needed at Sepakapakeng and Ga Matebane, extension of			
	offices at Mphanama primary, Makelepeng secondary, Strydkraal B and			
	Thobehlale primary schools			
38	Secondary at Mashilabele and Primary at Manoge/Matlou			
,				

Library Services

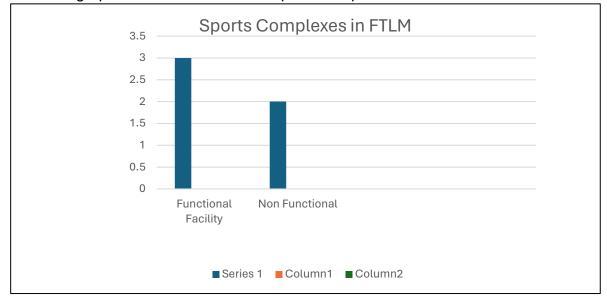
There are five(05) public libraries of which four (04) are municipal-owned whilst one (01) is owned by the Limpopo Department of Sports, Arts and Culture. The library facilities are situated in Apel, Atok, Mapodile, Ohrigstad and Burgersfort and are at varying levels of functionality. These facilities are predominantly in towns and townships except for Atok and Apel Public Library which makes accessibility difficult in terms of travelling distances. Besides the five functional libraries, there are two municipal- owned which are still under construction, namely, Praktiseer and Makua libraries. Twickenham Platinum Mine is also constructing a library at ga-Kgoete which will be donated to the municipality upon completion.

The table below indicates the municipal-owned libraries:

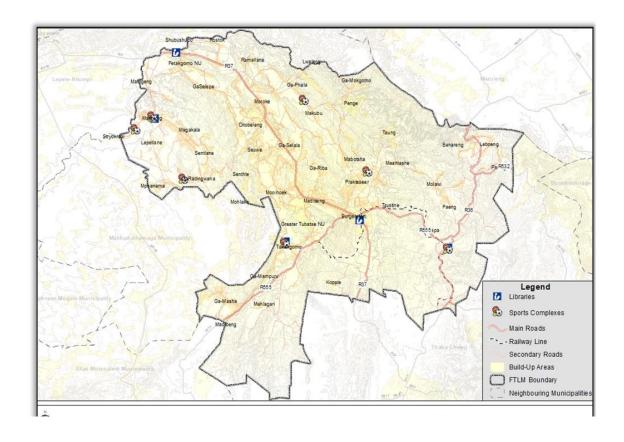
NO.	FACILITY NAME	ADDRESS	WARD	STATUS
1.	Burgersfort Library	Burgersfort town	31	Operational
2.	Mapodile Library	Mapodile	02	Operational
3.	Ohrigstad Library	Ohrigstad town	01	Operational
4.	Atok Library	Atok	34	Not functional
5.	Makua Library	Makua	29	Still under construction
6.	Praktiseer Library	Praktiseer	13	Still under construction

There are sporting amenities in the Municipality at varying levels of functionality. Mapodile, Radingoana and Motodi sports complexes are functional whilst Mashung and Ohrigstad are yet to be completed.

Below is the graphic illustration of FTLM sports complexes:



The figure below shows the distribution of library services and sports facilities.



Health

HIV and AIDS is increasingly becoming a major public health problem and accounting for the highest number of deaths in the country. Statistics already indicates that one out of five people is HIV positive. Apart from addressing preventative and curative approaches it is important to address social conditions aggravating the vulnerability of communities to HIV and AIDS, such as poverty especially among rural women. Linkages between community care and support services and health facilities should be developed to ensure holistic approach to the handling of the epidemic.

Dependency ratio will increase dramatically in the short term and decline in the medium to long term (10 to 15 years) source: The Impact of HIV and AIDS on Planning Issues is enormous as the change of demographics is rapid and unpredictable. The Town and Regional Planning Commission Report indicates that the number of orphans will increase resulting in children headed households. This is already a problem especially in housing with an increase in children headed households.

The economy will be affected negatively as the household income will increasingly be spent on medical costs initially, and finally resulting in loss of income. In order to fight against this pandemic HIV and AIDS, FTLM has developed local HIV and AIDS response strategy to appropriately address the pandemic.

There are collaborative efforts from the Non-Governmental Organisation (NGO) community that assists the municipality in curbing further spread of the pandemic in this local sphere. Their scope includes heightening awareness through campaigns, HIV counselling and testing (HCT), ARV provisions and referrals.

The Municipality has a functional Local AIDS Council that drives the implementation of Local HIV/AIDS and TB response strategy in the local sphere. It has also moved into the establishment of Ward Based AIDS councils in all municipal wards.

Summary of Health Facilities in FTLM

WARD	CLINIC	COMMUNITY	DISTRIC	REGIONA	ON CALL	NIGH
BASED		HEALTH	T	L		T
OUTREACH		CENTRE	HOSPIT	HOSPITA		DUTY
TEAMS			AL	L		
2	35	3	2	0	29	6

Name	Total	VILLAGE AND WARD	
Total of Health centers	02	Ga-Nchabeleng and Maandagshoek	
Total of clinics	38		
Total of Hospitals	02	Driekop and Moroke	
Mobile points available	64		
Total of Backlogs 05		Shakung, Shubushubung, Mafarafara, Maahlashi-Alverton	
		& Kgopaneng	

Geographic spread of clinics within the municipality:

Ward	Clinic/mobile	If mobile state frequency of visit	Nearest hospital	Challenges/Comments
01	Mobile clinic	Not reliable and consistence	Lydelburg Matibidi Dilokong	Too far to reach hospitals and clinics
02	Mahlakwena	Mobile clinic No longer coming	Dilokong hospital	Mapodile clinic not operating fully
	Maganagobushwa	Need mobile clinic	Dilokong hospital	Mapodile clinic is faraway from Maganagobushwa
03	Mobile Clinic at Malekaskraal Hall, Mohlaletsi clinic	n/a	Janefurse Hospital	50 Km long Takes long to arrive to the scene
04	N/A	Mahlakeng	Dilokong hospital	No clinic around the village
05	N/A	None	Dilokong hospital	Overcrowding of patients Shortage of staff and doctors
06	1	N/A	Dilokong Hospital	Travel long kilometers from the village
07	Dilokong Gateway Clinic	None	Dilokong Hospital	Not working during the night and weekend

Ward	Clinic/mobile	If mobile state frequency of visit	Nearest hospital	Challenges/Comments
08	N/A	N/A	Dilokong Mecklenburg Hospitals	Matsageng clinic only operate during the day,Patients are suffering during emergency at night
10	Clinic Mobile		Mecklenburg Hospital	Lack of transportation to reach the clinic
11		Monday to Friday	Dilokong	Clinics and Hospitals are far away ,Travelling long distances
12	HC Boshoff Health Centre	None	Dilokong	Shortage of staff Lack of medical facilities
13	Clinic	None	Dilokong Hospital	
14	Mobile clinic Hospital	Twice a month	Mecklenburg Hospital	Travelling long distances Overcrowded of patients Hospital too far
15	None		Mecklenburg Hospital	
	Clinic	Mashishi once a week Shakung Monday to Friday	Mecklenburg Hospital	
16	Penge Community Health Centre Ga-Motshana Clinic Maakubu and Kgopaneng Mobile clinic	Sometimes once a week	Penge CHC Dilokong Hospital Mecklenburg Hospital	Shortage of staff Upgrading of Penge CHC to Penge Hospital Ambulances took time to arrive Due to gravel roads
17	Mobile	Once per week	Dilokong hospital	Overcrowded of patients Long que at Selala clinic Operate during the day only
18	Mobile clinic	Once per week	Dilokong Hospital	
	Burgersfort clinic		Dilokong Hospital	Overcrowded of patients
	No clinic/ No mobile		Dilokong Hospital	Travelling to Burgersfort clinic or attend mobile clinic at Manoke
	Praktiseer clinic Bothashoek Clinic Burgersfort clinic		Dilokong Hospital	Overcrowded of patients Shortage of medications

Ward	Clinic/mobile	If mobile state frequency of visit	Nearest hospital	Challenges/Comments
19	Clinic	None	Dilokong Hospital	Overcrowded of patients Shortage of Nurses Travelling long distances to Dilokong Hospital
20	None	None	Dilokong	Shortage of ambulances Short of staffed
21	Clinic	None	Mecklenburg Dilokong Hospital	Travelling long distance to Dilokong and Mecklenburg Hospital No ambulance during the night at Ga- podile,Sekopung,Pidima
22	Clinic at Taung and Ga-motodi	None	n/a	Long distance to clinic
23	Mobile	Twice per month	n/a	People travel long distance to access health services, ambulances take time to respond to emergencies, clinic staff complains about the number of consultations, people cross the river to access health services
24	Clinic and mobile	n/a	Matibidi & Dilokong	Distance to clinic is long
25	None	n/a	Dilokong	No medication, poor attendance of patients
26	Mobile	Once a week	n/a	n/a
27	Clinic Ga-Rantho	None	n/a	Hospital is faraway
28	Clinic Maseven Motshana and Praktiseer clinic Mobile	None Once a month	Jane Furse Dilokong	40km away R37 traffic congestion
30	Clinic burgersfort and mobile	Twice a week	Dilokong	Inconsistency of mobile visits, patient not receiving medication on time
31	Clinic and Mobile	Once a week	Meclenburg	Mobile not coming on time or about a month not being available
32	Clinic	None	Mecklenburg	Too far
33	Clinic	Once a week	Mecklenburg	n/a

Ward	Clinic/mobile	If mobile state frequency of visit	Nearest hospital	Challenges/Comments
34	Clinic and Mobile	Once a week	Jane Furse	Clinic close early
35	Clinic (Masha, Nchabeleng, Nkwana, Apel)	None	n/a	No hospital nearer
36	Clinic and mobile	n/a	Jane Furse & Nchabeleng health centre	Mobile clinic needed in all villages, people travel long distance to access health services
37	Clinic	n/a	Jane Furse	Travel long distance to the clinic, shortage of water and staff at clinic, no mobile clinic
38	None	None	Jane Furse	No clinic the entire ward

Almost 50 000 beneficiaries are benefiting from various kinds of social grants as projected by the table below:

Social Grants beneficiaries 2023

Local Type	Number of Beneficiaries	Number of Children	
Apel	16 729	44 079	
Leboeng	4 199	12 917	
Moroke	10 554	38 773	
Praktiseer	19 136	75 051	
Total	50 136	170 820	

There is a comparatively slight improvement margin on various categories of crime, however, illegal mining is a thorny issue in the municipality which is typical of all mining towns in the country. The situation is compounded by issues of sand mining, illegal gambling and gangsterism in schools. The Municipality in collaboration with relevant authorities are manning various structures like Community Safety and Community Policing Fora (CSF and CPF) to promote general safety within the municipal jurisdiction. The picture below depicts a comparative crime stats.

Safety and security

STATUS OF LOCAL CRIME				
Apel, Burgersfort, Driekop, Mecklenburg, Leboeng, Tubatse and Ohrigstad	2021	2022	2023	
Total Contact Crimes	596	550	503	
Total Sexual Offences	49	52	43	
Total Contact-Related Crimes	132	170	132	
Total Property-Related Crimes	336	311	250	
Total Other Serious Crimes	330	379	343	
Total 17 Community Reported Serious Crimes	1394	1267	1212	
Total Crimes Detected as a Result of Police Action	99	251	223	

SAPS, 2023

The municipality has a security management business unit which is responsible for total security function being personnel security, security technologies, physical security etc. There are forty one (41) security sites. The main purpose for the existence of security business unit is to safeguard municipal assets and employees. There is a planned move towards creation of investor and tourist-friendly town through installation of CCTV cameras in Burgersfort, Steelpoort and Ohrigstad. The municipality is yet to amplify security technologies such as alarm systems, CCTV cameras and biometric systems in all its regions.

List of security sites

NAME OF SITE	WARD
Burgersfort Civic Centre building,	31
Burgersfort Old municipal offices,	31
Burgersfort Park	31
Burgersfort fleet depot	31
Steelpoort Testing station	02
Mapodile Satellite Off & Library	02
7. Mapodile Thusong Centre	02
Mapodile Sport Complex	02
9. Mapodile Stores	02
10. Praktiseer Testing Station	13
11. Praktiseer Regional Cluster Office	13
12. Praktiseer Cemetery	30
13. Apiesdooringdraai Cemetery	24
14. Motodi Sport Complex	22
15. Penge Cemetery	16
16. Mokgotho Community Hall	16
17. Kgopaneng Thusong Service Center	16

18. Ohrigstad Storeroom	01
19. Ohrigstad Library office	01
20. Ohrigstad Cemetery	01
21. Ohrigstad Sports Complex	01
22. Leboeng Community Hall	01
23. Atok Thusong Service centre	34
24. Malogeng Landdfill Site	34
25. Seokodibeng Community Hall	14
26. Tjate Community Hall	10
27. Moeng Community Hall	11
28. Apel Regional Offices	36
29. Mohlaletse Thusong	03
30. Mohlaletse Community Hall	03
31. Municipal House in Burgersfort	18
32. Burgersfort Flee market	18
33. Moses Mabotha Hall	36
34. Strydskraal Community Hall	37
35. Pelangwe Community Hall	35
36. Fetakgomo DLTC (Mabopo)	36
37. Apel Recreational Park	36
38. Apel sports complex	37
39. Radingoana Sports Complex	38
40. Mphanama Community Hall	37
41. Moopetsi Library	15

Community Halls

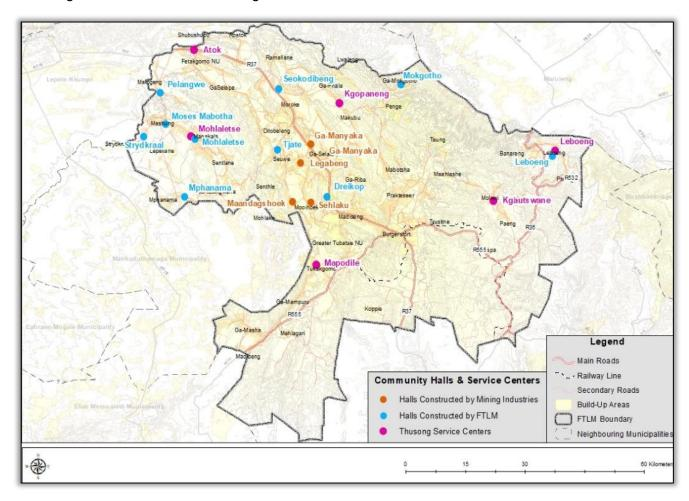
Community Halls are important facilities that seeks to give people opportunities to socialize, learn and access key services and in some areas, they could be used as community centres where members of community tend to gather for groups' activities, social support, public information, and many other unspecified purposes.

The municipality has progressively constructed twelve (12) community halls which are all functional. Out of the twelve, Kgopaneng Community Hall is within the Kgopaneng Thusong Service Centre. Besides the municipal owned community Halls, there are others which were constructed by mining houses as part of their social labour plans.

The table below indicates the municipal owned community halls:

NO.	FACILITY NAME	ADDRESS	WARD	STATUS
1.	Mphanama Community Hall	Mphanama	38	Operational
2.	Moses Mabotha Civic Hall	Mashung	36	Operational
3.	Strydkraal Community Hall	Strydkraal	36	Operational
4.	Pelangwe Community Hall	Pelangwe	34	Operational
5.	Mohlaletse Community Hall	Mohlaletse	39	Operational
6.	Seokodibeng Community Hall	Seokodibeng	14	Operational
7.	Kgopaneng Community Hall	Kgopaneng	16	Operational
8.	Tjate Community Hall	Tjate	10	Operational
9.	Mokgotho Community Hall	Mokgotho	21	Operational
10.	Moeng Community Hall	Ga-Maroga	11	Operational
11.	Gowe Community Hall	Gowe	07	Operational
12.	Leboeng Community Hall	Rutseng	26	Operational

The figure below shows the distribution of community halls and Thusong centres built by Fetakgomo Tubatse and the mining houses.



Sports Facilities

The Sports Facilities seek to conduct and organise sports practice of all kinds and in all fields, whether competitive, recreational, etc. They encourage and promote leisure pursuits through sports, recreation, entertainment, and cultural interest. The municipality has constructed seven sports facilities which includes three Sports Hubs and four Sports Complexes.

The table below shows the Sports facilities in the Municipality:

N0.	FACILITY NAME	ADDRESS	WARD
1.	Apel Sports Hub	Mashung	36
2.	Mapodile Sports Complex	Mapodile	02
3.	Motodi Sports Complex	Ga-Motodi	22
4.	Ohrigstad Sports Complex	Ohrigstad town	01
5.	Kgopaneng Sports Hub	Kgopaneng	16
6.	Strydkraal Sports Hub	Strydkraal	36
7.	Radingwane Sports Complex	Ga- Radingwana	38
8.	Bothashoek Sports Hub	Bothashoek	
9.	Leboeng Sports Hub	Leboeng	

Traffic Law Enforcement and Licensing Services

Traffic Law Enforcement within Fetakgomo Tubatse Local Municipality makes the road safe to all users within the municipal jurisdiction. This is done through visible law enforcement and road safety campaigns. The municipality has experienced an increase in the number of motorists over the years, which is attributed to mining activities happening in the area. This then put pressure on the insufficient resources of the Municipality i.e., Road infrastructure, law enforcement personnel, and inadequate ranking facilities.

The geographical area which covers the whole municipal jurisdiction stretches the current resources and the operations cannot be rendered sufficiently at some parts of the municipal areas. However, road accidents are no longer a major challenge since there is a change for better in terms of the driving behaviour from the motorists. The municipality increased the traffic fleet which makes it possible for visibility of the traffic officials on roads leading into three towns within the municipal jurisdiction. The upgraded R37 and continuous maintenance of R555 roads shows a positive impact in terms of minimisation of road carnages.

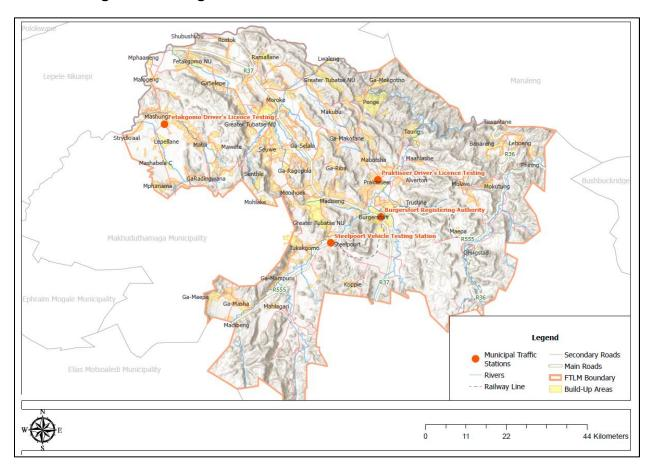
Municipal Licensing services are rendered in towns and townships and are augmented by service stations belonging to the Department of Transport and Community Safety. The municipality in collaboration with the Department of Transport and Community Safety is moving towards one

stop approach such that comprehensive services could be rendered in all those facilities. There is however a mushrooming phenomenon of private vehicle testing stations in the municipal jurisdiction.

The table below highlights licensing facilities within FTLM:

NO	FACILITIES	ADDRESS	WARD
1	Praktiseer Driver's License Testing	Praktiseer	13
	Centre		
2	Fetakgomo Driver's License Testing	Mabopo	36
	Centre		
3	Burgersfort Registering Authority	Burgersfort	31
4	Steelpoort Vehicle Testing Station	Steelpoort	31

Local setting for Licensing centres



Recreational Parks, Cemeteries and Crematoria

The municipality has the legislative duty to develop, manage and control cemeteries as stipulated in Part B of schedule 4 and 5 (Cemeteries, Funeral Parlours and Crematoria) of the Constitution of the Republic of South Africa read together with Section 83 of the Municipal Structures Act No 117 of 1998 on amenable powers and functions. Main objectives are to coordinate and manage parks, cemeteries, and crematoria services, engage in promotional activities to market and popularize the services rendered in the parks and cemeteries, maintain updated burial records, de-bushing of open spaces and landscaping.

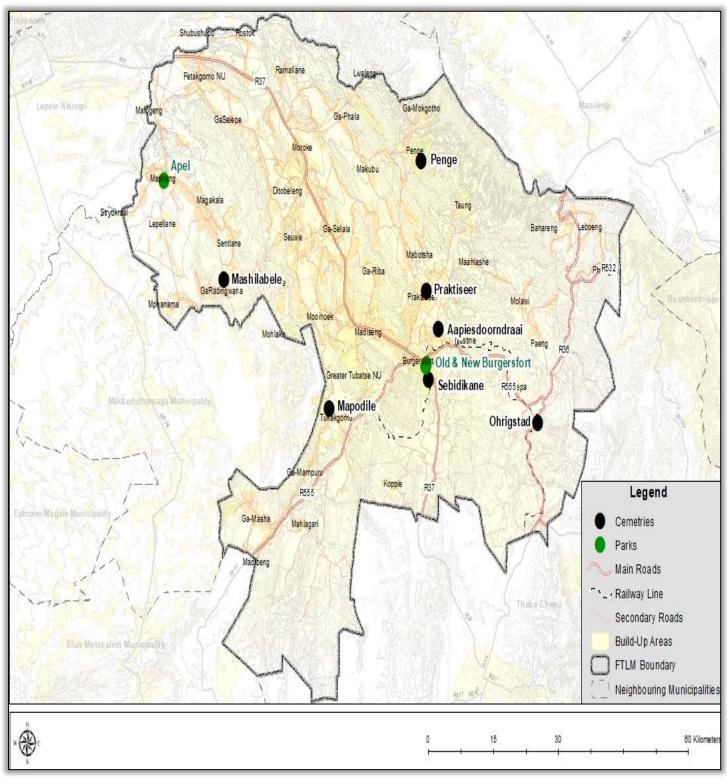
List of cemeteries

NO	FACILITIES	ADDRESS	WARD
1	Praktiseer Cemetery	Praktiseer	31
2	Appiesdoringdraai Regiona	l Dresden	24
	Cemetery		
3	Penge	Burgersfort	16
4	Ohrigstad	Ohrigstad	01
5	Mapodile	Mapodile	02
6	Sebidikane	Burgersfort	31

List of recreational parks

NO	FACILITIES	ADDRESS	WARD
1	Old Burgersfort	Burgersfort	31
2	Burgersfort Park	Burgersfort	31
3	Apel Recreational	Mashung	36

Local setting for cemeteries and recreational facilities



2.10. <u>Municipal Transformation and Organisation</u> <u>Development</u>

The key performance area on Municipal Transformation and Organisational Development: purports to ensure provision of effective and efficient workforce by aligning institutional arrangements to the overall municipal strategy to enable delivery of quality services to communities in a sustainable manner. The key performance areas are aligned with the national, provincial and district policies and plans, as well as the strategic outcomes of the municipality. The Municipal Transformation and Organizational Development key performance area purports inter alia for continuous institutional compliance and alignment to provincial, national and international instruments, in building stable, effective and compliant institutions in support of service delivery mandate.

The diagnostic report on the performance of Municipalities conducted in 2014 has revealed that some municipalities are still experiencing governance and institutional challenges in meeting their obligations. The root causes were numerous and included amongst others disparate Human Resources systems resulting in excessive disparities that impede mobility of staff in the Sector, bloating of municipal administration in non-core functions of municipalities, Incoherent Human Resources practices resulting in the concentration of critical skills in affluent municipalities as well as high incidence of irregular and inappropriate appointments.

The challenge of poor skills development programmes that negatively impact the capacity of municipalities to fulfil their constitutional mandates as well as ineffective performance management and lack of accountability were also identified amongst the root causes for under performance in municipalities and so is incoherence in disciplinary and grievance procedures that negatively affects employee productivity and morale.

Fetakgomo Tubatse Local Municipality like all Institutions in the local space ensured for the implementation of the Local Government: Municipal Staff Regulations – GNR 890 as promulgated by the Minister and published in Government Gazette No. 45181 on the 20th of September 2020. The Regulation and Guidelines took effect from 1 July 2022 which required Municipalities to develop HR policies consistent with the regulations (s67).

2.10.1. Organizational Structure, Job descriptions and Job Evaluation

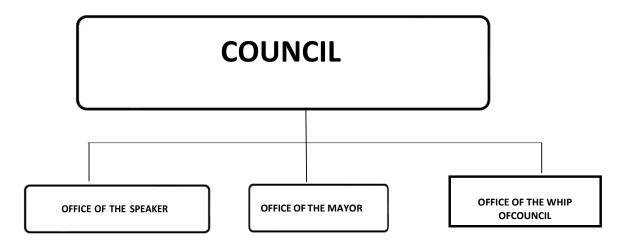
The 2023/24 organizational structure was crafted as attempt to align to the provisions of chapter 02 of the Municipal Staff Regulations (GRN 890) to address issues of bloated organization structure and focus on the core service delivery departments . The Municipality also ensured that there are job descriptions for all the positions in the structure and that those positions that warrants to be subjected to job evaluation processes are duly subjected to the process through the support of the District and Provincial Job Evaluation Committees.

The 2023/24 organizational structure is hereby summarized as follows:

DESCRIPTION	STATUS	PERCENTAGE
Total positions on organogram	896	100%
Filled	316	35%
Female	139	44%
Male	177	56%

DESCRIPTION	STATUS	PERCENTAGE
Total positions on organogram	896	100%
Filled	316	35%
African	313	99%
Coloured	1	0.4%
Indian	0	0.0%
Whites	2	0.6%

The 2023/24 Organizational Structure



ORGANISATIONAL STRUCTURE 2023/24 FY

ORGANISATIONAL

STRUCTURE

2023/24

OFFICE OF THE SPEAKER

DIVISION: SPEAKER'S OFFICE

PURPOSE: To facilitate community consultation, engagement and provision of council support

FUNCTIONS:

- 1. Provide Secretariat and Logistical Services
- 2. Manage Ward committee programmes
- 3. Manage Administrative support of the office
- 4. Manage Special Programmes
- 5. Manage unit risk, audit, compliance and reporting

COUNCIL SUPPORT SERVICES

- 1 x Manager Council Support
- 1 x Senior Council support services Officer
- 1 x Personal Assistant Speaker
- 1 x Secretary Speaker
- 2 x Personal Protection Officers
- 2 x Chauffeurs
- 1 x MPAC Researcher
- 1 x MPAC Coordinator
- 6 x Committee Officers
- 1 x Ward committee coordinator
- 1 x Admin clerk Council support services
- 1x Senior Public Participation Coordinator
- 4x Public Participation Coordinators

OFFICE OF THE MAYOR

PURPOSE: To oversee the provision of services to the communities FUNCTIONS:

- 1. Provide Admin Support to the Mayor
- 2. Manage Stakeholder engagements
- 3. Manage Special Programmes

Manage unit risk, audit, compliance and reporting

- 1 x Manager Office of the Mayor
- 1 x Personal assistant
- 1 x Secretary
- 1 x Protocol officer
- 2 x VIP Protection Personal Officers
- 2 x Chauffeurs
- 1x Committee secretary
- 1x Senior Special Programmes Officer
- **5x Special Programmes Officers**
- 1x Admin Clerk

OFFICE OF THE WHIP OF COUNCIL

WHIP OF COUNCIL OFFICE

PURPOSE: To monitor effective functioning of council and its committees

FUNCTIONS:

- 1. Convene Party Caucus
- 2. Convene Whippery Forum

1 x Personal Assistant

1 x Secretary

OFFICE OF THE MUNICIPAL MANAGER

MUNICIPAL MANAGER'S OFFICE

PURPOSE : TO MANAGE OVERALL ADMINISTRATION, PROVIDE STRATEGIC DIRECTION OF THE INSTITUTION AND ENSURE GOOD GOVERNANCE

FUNCTIONS:

- 1. Provide strategic and sound Financial Management Services
- 2. Manage Implementation of Integrated Development Plan and institutional strategy
- 3. Manage Corporate and shared Services
- 4. Manage Infrastructure Development and Technical Services
- 5. Manage Community Development
- 6. Manage Development Planning, Human Settlements and Local Economic Development & Tourism
- 7. Manage Internal Audit and Risk Services
- 8. Manage organisational and individual Performance
- 9. Manage Communication Services
- 10. Manage Legal Services
- 11. Manage energy services
- 12. Manage unit risk, audit, compliance and reporting
- 1 x Municipal Manager
- 1 x Manager in the Municipal Manager's office
- 1 x Executive Secretary
- 1 x Admin Clerk
- 1 x Chauffeur
- 1 x Personal Protection Officer

ORGANISATIONAL STRUCTURE 2023/24
MUNICIPAL MANAGER's OFFICE

INTERNAL AUDIT

PURPOSE: To provide internal audit and assurance services to the departments

FUNCTIONS:

- 1. Provide Internal Audit Services
- 2. Provide assurance services on laws and regulations
- 3. Liaise with external assurance players
- 5. Review and follow-up on audit action plans
- 6. Provide Administrative Support to Audit Committee
- 7. Manage unit risk, audit, compliance and reporting
- 1 X Chief Audit Executive
- 2 X Senior Internal Auditors
- 8 X Internal Auditors

DEVELOPMENTAL COMMUNICATION AND MARKETING

PURPOSE : To provide developmental communication and marketing

FUNCTIONS:

- 1. Manage communication and marketing services
- 2. Manage stakeholder relations
- 3. Manage Intergovernmental relations services
- 4. Manage institutional reputation
- 5. Manage unit risk, audit, compliance and reporting
- 1 X Manager
- 1 X Spokesperson
- 3 X Communication and Marketing Officers 1 X Graphic Designer
- 4 x Receptionists
- 2 x Call centre operators 1 x Admin Clerk
- 1 x Admin Clerks

STRATEGIC PLANNING

PURPOSE: To Manage Strategic Planning and public participation processes FUNCTIONS:

- 1. Manage Development, Implementation and Monitoring of City DevelopmentStrategy
- 2. Promote Effective Governance Planning and Processes 3 Assist with the formulation of institutional strategies
- 4. Conduct institutional research and surveys
- 5. Facilitate public participation processes
- 6. Manage unit risk, audit, compliance and reporting 1 X Manager
- 2 X IDP Officers
- 1 X Researcher
- 1 x Admin Clerk

PERFORMANCE MANAGEMENT, MONITORING AND

EVALUATION SYSTEMS

PURPOSE: To provide Performance Management, monitoring and

evaluation systems

FUNCTIONS:

- 1. Manage Institutional Performance
- 2. Manage individual performance
- 3. Manage monitoring and evaluation of PMS processes
- 4. Manage unit risk, audit, compliance and reporting
- 1 X Manager

RISK MANAGEMENT

PURPOSE : To Manage Risk Services FUNCTIONS :

- 1. Provide Risk Management Services
- 2. Provide administrative support on risk management issues
- 3. Manage unit risk, audit, compliance and reporting
- 1 X Chief Risk Officer
- 1 X Senior Risk Officer
- 4 X Risk Officers

ORGANISATIONAL STRUCTURE 2023/24

DEPARTMENT : COMMUNITY DEVELOPMENT

PURPOSE: TO MANAGE COMMUNITY DEVELOPMENT FUNCTIONS:

- Manage environment, waste, cemeteries and recreational facilities
- 2. Facilitate social, sports, arts and culture Services
- 3. Manage community facilities
- 4. Manage traffic law and by-laws enforcement
- 5. Manage Licensing Services
- 6. Manage security and protection

DIVISION: SOCIAL SERVICES

PURPOSE: To manage Social services and special programmes FUNCTIONS:

- 1. Manage coordination of Disaster Management Services
- 2. Manage coordination of sports, arts and culture services
- 3. Manage provision of Thusong Services Centres Programs
- 4. XMM range enit risk, compliance and reporting
- 1 X Senior Coordinator Thusong Services Centres
- 5 x Social Coordinators Thusong Service Centre 1 x Senior Disaster Coordinator
- 2 x Plant operators
- 2 x Disaster Management Coordinators 2 x Disaster Management Clerk
- 5x Receptionist Thusong Service Centre
- 5 x General workers Thusong service Centres1 x Senior Librarian
- 8 x Librarians

DIVISION: ENVIRONMENT, WASTE, CEMETRIES AND

RECREATIONAL FACILITIES

PURPOSE : To manage Environmental and waste services FUNCTIONS :

- 1. Manage provision of environmental, waste, cemeteries and recreational facilities
- 2. Manage provision of landfill sites
- 3. Manage unit risk, audit, compliance and reporting
- 1 X Manager
- 1 X Senior Cemetery and Recreational Facilities Officer
- 1 X Horticulturist
- 2 X Foreman Recreational Facilities
- 2 X Foreman Cemetery and Crematoria
- 30 x General worker Recreational facilities 30 x General worker Cemetery
- 1 x
 Senior
 Environmental
 Management

 Officer
 1 x
 Senior
 Waste
 Management

 Officer
 ...
 ...
 ...
 ...
 ...
- 2 x Environmental Management Officers 3 x Waste Management Officers
- 1 x Senior Landfill Site Supervisor 3 x Landfill site Supervisors
- 3 x foreman waste management 12x Plant Operators
- 4 x Landfill site Clerk

DIVISION: SECURITY MANAGEMENT

PURPOSE: To Manage security and protection services

FUNCTIONS:

- 1. Manage security and protection services
- 2. Manage unit risk, audit, compliance and reporting
- 1 x Manager
- 4 x Security Management officers
- 35 x Security officers

Department: Community Development

/continues

<u>DIVISION</u>: <u>Traffic Law and by-law</u> <u>Enforcement Services</u>

PURPOSE: To manage Traffic Law and bylaw Enforcement services

FUNCTIONS:

- 1. Manage Provision of Traffic Law and bylaw Enforcement services
- 2. Manage unit risk, audit, compliance and reporting
- 1 x Chief Traffic Officer
- 1 x Deputy Chief Traffic Officer
- 5 x Traffic Superintendents
- 6 x Assistant Superintendent Traffics
- 19 x Senior Traffic Officers
- 3 x Supervisor Data Capturers
- 33 x Traffic Officers
- 4 x Data Capturers
- 3 x Help desk Clerks
- 10 x Traffic Wardens

DIVISION: LICENSING

PURPOSE: Manage Licensing services

FUNCTIONS:

- 1. To Manage provision of Licensing Services
- 2. Manage unit risk, audit, compliance and reporting
- 1 x Chief Licensing Officer
- 1 x Deputy Chief Licensing Officer
- 3 x Management Rep- Vehicles
- 3 x Management Rep DLTC
- 3 x Assistant Management Rep Vehicle
- 3 x Assistant Management Rep DLTC
- 3 x Senior Licensing Officer DLTC
- 2 x Senior Licensing Officer Vehicle testing
- 2 x Senior Licensing Officer Registration Authority
- 4 x Assistant Licensing Officer
- 6 x Examiner of Vehicles
- 3 x Pit Assistants
- 16 x Examiner of Drivers Licence
- 16 x E-natis Clerk
- 8 x Admin Clerks

DEPARTMENT : INFRASTRUCTURE DEVELOPMENTAND TECHNICAL SERVICES

PURPOSE : TO MANAGE INFRASTRUCTURE DEVELOPMENTAND TECHNICAL SERVICES

FUNCTIONS:

- 1. Manage engineering services
- 2. Manage roads and storm water operations and maintenance
- 3. Manage PMU services
- 4. Manage coordination of water and sanitation services
- 5. Manage mechanical engineering services
- 6. Manage EPWP
- 7. Manage architectural services
- 1 x Director
- 1 x Accountant Infrastructure Projects
- 1 x Secretary

DIVISION: ENGINEERING SERVICES

PURPOSE: To manage Engineering Services

FUNCTIONS:

- 1. To provide Planning and Design of infrastructural projects
- 2. To provide for project preparation stages
- 3. To provide for capital projects funding
- 4. To plan and design architectural projects
- 5. Manage unit risk, audit, compliance and reporting
- 1 x Civil Engineer
- 1 x Manager
- 1 x Civil Technologists
- 2 x Civil Technicians
- 3 x Technicians
- 1 x Admin Clerk

DIVISION: PMU SERVICES

PURPOSE: To manage Implementation of Projects

FUNCTIONS:

- 1. Manage Implementation of Infrastructure Projects
- 2. Manage unit risk, audit, compliance and reporting
- 1 x Manager
- 2 x Senior Technicians
- 4 x Technicians
- 2 x Junior Technicians
- 1 x Admin Clerk
- 2 x Data capturers

DIVISION: ROADS AND STORMWATER

 ${\tt PURPOSE:} To \, {\tt manage} \, {\tt Roads} \, {\tt and} \, {\tt Storm} \, {\tt water} \, {\tt Infrastructure}$

FUNCTIONS:

- 1. Manage Operations and Maintenance of Roads and Storm water Infrastructure
- 2. Manage unit risk, audit, compliance and reporting
- 1 x Manager
- 1 x Technologist
- 2 x Senior Technicians
- 3 x Technicians
- 2 x Artisan Foremen
- 10 x General Workers
- 1 x Admin Clerk

DIVISION: MECHANICAL

ENGINEERING

PURPOSE: To provide mechanical maintenance and operations FUNCTIONS:

- Manage and operate heavy-duty machinery
- 2. Manage plant operators
- 3. Manage unit risk, audit, compliance and reporting
- 1 x Manager
- 1 x Senior Mechanic
- 2 x Mechanics
- 3 x Assistant Mechanics
- 1 x Admin Clerk
- 15 x Plant Operators
- 1 x Superintendent
- 1x Maintenance Supervisor

<u>DEPARTMENT : INFRASTRUCTURE DEVELOPMENT AND TECHNICAL SERVICES</u>

continues

DIVISION: EXPANDED PUBLIC WORKS PROGRAMME

PURPOSE: Provide Comprehensive EPWP and Employment Opportunities

FUNCTIONS:

- 1.. Manage database for the unemployed residents
- 2. Enhancement of employment opportunities
- 3. Manage EPWP incentive grants
- 4. Manage grants for job creation
- 5. Manage EPWP projects
- 6. Manage unit risk, audit, compliance and reporting
- 1 x Manager
- 2 x Senior EPWP Coordinators

DIVISION: WATER AND SANITATION

PURPOSE: Manage Coordination of Water and Sanitation Services

FUNCTIONS:

- 1. Coordinate waters and sanitation Services
- 2. Manage unit risk, audit, compliance and reporting
- 1 x Manager
- 1 x Senior Technician
- 2 x Technicians
- 1 x Water Liaison Officer
- 1 x Admin Clerk

DEPARTMENT: ENERGY SERVICES

PURPOSE: TO MANAGE ENERGY PROVISION SERVICES

FUNCTIONS:

1. Manage energy provision services

- 2. Manage operations and maintenance of energy infrastructure
- 3. Manage planning, designs and implementation of energy projects
- 4. Manage maintenance of municipal corporate and community facilities
- 5. Manage unit risk, audit, compliance and reporting
- 1 x Director
- 1 x Secretary
- 1 x Project Accountant

DIVISION: ENERGY SERVICES

- 1 x Manager
- 1 x Electrical Engineer
- 3 x Senior Technicians
- 5 x Technician
- 1 x Call centre operators
- 10 x Plant operators
- 6 x Artisans
- 2 x Handyman
- 1 x Admin Clerk

BUDGET AND TREASURY

 $\label{purpose:toprovide} \mbox{{\tt PURPOSE:TO PROVIDE FINANCIAL AND ADMINISTRATION SERVICES TO THE INSTITUTION FUNCTIONS:}$

- 1. Manage expenditure services
- 2. Manage Budget and Reporting
- 3. Manage and Provide Supply Chain Management services
- 4. Manage Revenue services
- 5. Manage Assets
- 6. Manage Treasury Services
- 7. Manage unit risk, audit, compliance and reporting
- 1 x Chief Financial Officer
- 1 x Secretary

DIVISION: EXPENDITURE MANAGEMENT

PURPOSE: To manage expenditure services

FUNCTIONS:

- 1. Manage Creditors' payments
- 2. Manage payroll services
- 3. Manage implementation of all payments
- 4. Manage unit risk, audit, compliance and reporting
- 1 x Manager
- 2 x Senior Accountant Expenditure
- 4 x Accountant Expenditure
- 4 x Admin Clerk Expenditure

DIVISION: Supply Chain Management

PURPOSE: To render supply chain management services

FUNCTIONS:

- 1. To render demand management services
- 2. To render acquisition management services
- 3. To render logistics and stores management services
- 4. To render contract and compliance management services
- 5. Manage unit risk, audit, compliance and reporting
- 1 x Manager
- 4 x Senior Officers
- 10 x Officers
- 3 x Bid Committee Clerks
- 2 x Admin Clerks SCM

DIVISION: ASSET MANAGEMENT

PURPOSE: To provide asset management services

FUNCTIONS:

- Compile and maintain a comprehensive municipal asset register
- 2. Manage asset depreciation and disposals
- 3. Safeguard and maintain municipal assets
- 4. Manage municipal risk financing
- 5. Manage unit risk, audit, compliance and reporting
- 1 X Manager
- 2 x Senior Accountants
- 2 x Asset Officers
- 10 x Asset Clerks

DIVISION: BUDGET REPORTING

PURPOSE: To compile budget compliant reports

- FUNCTIONS:
- 1. Compile budget compliant reports
- 2. Prepare Municipal Budgets
- 3. Facilitate compilation of Departmental Budgets
- 4. Provide Treasury management services
- 5. Manage unit risk, audit, compliance and reporting
- 1 x Manager
- 2 x Senior Accountants
- 2 x Accountants
- 2 X Admin Clerks

DEPARTMENT: BUDGET AND TREASURY

/CONTINUES

DIVISION: FINANCIAL REPORTING

PURPOSE : To manage financial reporting

FUNCTIONS:

- Compilation of Financial Reports
- 2. Manage Financial Operations
- 3. Manage risk unit, audit, compliance and reporting
- 1 x Manager
- 2 x Senior Officers Financial Reporting
- 2 x Accountants
- 1 x Filing Clerk

DIVISION : REVENUE MANAGEMENT

PURPOSE : To Manage Revenue Services

FUNCTIONS:

- Manage and Monitor Revenue
- 2. Manage billing
- Manage unit risk, audit, compliance and reporting
- 1 x Manager
- 3 x Senior Accountant Revenue
- 4 x Accountant Revenue
- 2 x Senior Revenue Clerks
- 4 x Revenue Clerks
- 7 x Cashiers

DEPARTMENT: LOCAL ECONOMIC DEVELOPMENT AND TOURISM

PURPOSE : TO MANAGE DEVELOPMENT PLANNING, HUMAN SETTLEMENT AND PROMOTE LOCAL ECONOMIC DEVELOPMENT, AND TOURISM

FUNCTIONS:

- 1. Manage promotion of Local Tourism and Marketing
- 2. Manage Local Business Support and facilitation of job creation
- 3. Coordination of Mining and Industrialisation
- 4. Manage Spatial Planning and Land Use
- 5. Manage Human Settlements, Property and Building Control
- 6. Manage GIS and Cadastral Information
- 1 x Director Development Planning, Human Settlement, Local Economic Development and Tourism
- 1 x Secretary

DIVISION: LOCAL ECONOMIC DEVELOPMENT

PURPOSE: To manage Local Economic Development

FUNCTIONS:

- 1. Provide support to cooperatives, informal businesses and SMMEs
- 2. Manage agri-business development support
- 3. Manage facilitation of job creation programmes
- 4. Manage and facilitate investment and enterprise development
- 5. Manage promotion and marketing of Local products and services
- 6. Facilitate research and innovation services
- 7. Coordinate local tourism services
- 8. Coordinate marketing services
- 9. Manage unit risk, audit, compliance and reporting
- 1 x Manager
- 1 x Senior Officer
- 2 x Economists
- 6 x LED Officers
- 1 x Admin Clerk

<u>DIVISION</u>: MINING, INDUSTRIALIZATION, MARKETING AND TOURISM SERVICES

PURPOSE: To Manage coordination of Mining, Industrialisation, marketing and tourism services

FUNCTIONS:

- 1. Coordinate Mining and community engagements
- 2, Facilitate mobilization of financial resources
- 3. Coordinate industrialisation services
- 4. Manage unit risk, audit, compliance and reporting
- 1 x Manager
- 2 x Senior Officers
- 2 x Officers
- 1 x Admin Clerk

DEPARTMENT: DEVELOPMENT PLANNING, HUMAN SETTLEMENTS

DIVISION: Spatial Planning and Land Use

PURPOSE : To manage Spatial Planning and Land Use FUNCTIONS :

- 1. Manage Spatial Planning and Land Use
- 2. Manage GIS and Cadastral Information
- 3. Manage unit risk, audit, compliance and reporting
- 1 x Manager
- 2 x Senior Urban and Regional Planners
- 1 x Senior Transport Planner
- 4 x Town Planners
- 3 x Land Use Officers
- 1 x Tribunal Registrar
- 1 x Town Planning Admin Clerk
- 1 x GIS Specialist
- 1 x GIS Technicians
- 1 x Land Surveyor
- 1 x Land Surveyor Technician
- 1 x Admin Clerk

<u>DIVISION: Human settlements, Property and Building Control</u>

PURPOSE: To manage Human Settlements, Investment Property and Building Control

FUNTIONS:

- 1. Manage Implementation of Human Settlements and Building Constructions.
- 2. Manage Property acquisition, development, disposal and land invasions
- 3. Manage unit risk, audit, compliance and reporting
- 1 x Manager
- 2 x Senior Housing Officers
- 4 x Housing Officers
- 1 x Senior Building Inspector
- 10 x Building Inspectors
- 2 x Senior Property Officers
- 4 x Property Officers
- 1 x Plan Examiner
- 2 x Admin Clerks

SU	IMMARY OF STAFF	ESTABLISHMENT P	ER DEPARTMENT
DEPARTMENT/OFFICE	NO OF POSTS	POSTS FILLED	VACANT POSTS
MAYOR'S OFFICE	10	4	6
OFFICE OF THE CHIEF WHIP	2	0	2
SPEAKER'S OFFICE	18	10	8
MM'S OFFICE	60	29	31
INFRASTRUCTURE DEV & TECH SERV	82	31	51
ENERGY SERVICES	33	0	33
CORPORATE AND SHARED SERVICES	112	46	66
BUDGET & TREASURY	82	39	43

DEVELOPMENT PLANNING, HUMAN SETTLEMENTS,LOCAL ECONOMIC DEVELOPMENT ANDTOURISM	65	19	46
COMMUNITY DEVELOPMENT	427	108	319
TOTALS	891	289	602

2.10.2. <u>Institutional Analysis</u>

This section provides a synopsis of institutional analysis. It tells an important story of the municipality based on nine (9) critical components of the institutional plan, viz: powers and functions; Organisational Structure; Policies, Procedures and systems; Council and Committees' functioning; Performance Management System; Workplace Skills Plan; Employment Equity; human resource plan (OHS, EAP, Staff Retention and succession plans); and resources. The detailed analysis and/or status quo report on each of the component stated below.

Fetakgomo Tubatse Local Municipality (Ftlm) Powers and Functions:

The powers and functions of the Fetakgomo Tubatse Local Municipality (FTLM) are based on the provisions of the Constitution of the Republic of South Africa (RSA, 1996: Section 156 and 229 read with Part B of both Schedules 4 and 5) as well as the Local Government: Municipal Strictures Act (RSA, 1998: s83). The amenable functions are listed below:

Illustration of Powers and Functions amenable to Fetakgomo Tubatse Local Municipality:

FUNCTION	AUTHORISED	AUTHORITY / PROVIDED BY
Water and sanitation	No	SDM
Electricity Reticulation	No	ESKOM
Municipal Roads	Yes	FTLM
Other roads (District and Provincial and National)	No	SDM and Limpopo Department Transport
Housing	No	COGHSTA
Building regulations	Yes	FTLM
Local tourism	Yes	FTLM
Disaster management	yes	FTLM and SDM
Fire fighting	No	SDM
Street lighting	Yes	FTLM
Traffic and Parking	Yes	FTLM
Trading regulations	Yes	FTLM
Local sports facilities	yes	FTLM
Municipal planning	yes	FTLM
Municipal public transport	Yes	FTLM
Storm water	No	SDM
Municipal airport	Yes	FTLM
Billboards and advertising	Yes	FTLM

FUNCTION	AUTHORISED	AUTHORITY / PROVIDED BY
Control of liquor and food outlet and street trading	Yes	FTLM
Local amenities	yes	FTLM
Waste management	yes	FTLM
Parks and recreations	yes	FTLM

Skills Profile and Needs for Both Councillors and Officials

Fetakgomo Tubatse Local Municipality has seen a need to contribute to elimination of unemployment and perpetual poverty that is currently being experienced amongst communities. This sad situation which hampers both human development and the progression of local economies is attributed to low skills base as articulated by the Fetakgomo Tubatse Local Municipality (FTLM) Integrated Development Plan (2021-2026). This then calls for advances in building inclusive communities and thereby rolling back the shadow of history and broadening opportunities for all.

For the municipality to realize these aspirations, focused and collaborative efforts are needed to build internal and external capabilities whilst working with partners to mobilize external resources. A need to address the socio- economic challenges brought by low skills base is premised on the International, National and Provincial Instruments which have informed the local development plans to address the triple challenges of unemployment, poverty and inequality.

To cite just a few, Goals 1,9 and 11 of the Sustainable Development Goals (No poverty, Sustainable Cities and Communities as well as infrastructure and Industry, Innovation and Infrastructure, Outcome 5 of Limpopo Development Plan (Skilled and capable workforce to support an inclusive growth path), the provisions of the Skills Development Act of 1998, Section (C) and (G) on the Purpose of the Act, The Limpopo Development plan (2015-2019) and the Fetakgomo Tubatse City Development Strategy (Vision 2043) on the issue of skills development interventions.

Municipalities are required in terms of the Skills Development Act No. 97 of 1998 to facilitate capacitation of the workforce so as to address skills gaps attributable to the past to enhance productivity at the workplace and expedite service delivery. It is for this reason that Fetakgomo Tubatse Local Municipality (FTLM) pays the skills development levy on a monthly basis as required by the Skills Development Levies Act no 9 of 1999.

According to skills development report 2022, The dominant economic activities in FTLM are mining and farming, followed by retail and transport. mining is the dominant economic sector of employment, followed by sales and retail. Transport and construction also feature prominently as being the other active economic sectors of employment in FTLM. This information is evidenced by the availability of mines in the FTLM, which also attracts other economic activities such as retail, construction and transportation. However, it becomes apparent that the mines do not seem

to have enough capacity to absorb most people due to lack of skills and qualifications. In terms of the economic contributors Mining, Industries, Agriculture, Tourism and Services are listed The (LPGDS) Limpopo Provincial Growth and Development Strategy, also pin-point Sekhukhune District as having the least highly skilled persons in the province.

Youth constitutes 35% of the population in Fetakgomo Tubatse Local Municipality. And only 10% of the population in Fetakgomo Tubatse have obtained tertiary qualifications. The percentage is made up of Engineering studies which happen to be in the majority, followed by management and law, with the lowest being health sciences. It is evident that fewer people have post matric qualifications.

A skills audit is conducted on an annual basis to inform the Workplace Skills Plan which guides all the training to be conducted throughout the year, the Workplace Skills Plan and Annual Training Reports are then submitted annually to the LGSETA.

Occupation	Ofo Code	Occupation	FA	FC	FI	FW	MA	MC	MI	MW	Total	DA	DC	DI	DW	Total	< 35	35 - 55	55 >	Total	Non
Category LEGISLATOR S	2021-111101-2	Speaker (Local or Provincial Government)	1	0	0	0	0	0	0	0	1	0	0	0	0	0	0	0	1	1	SA 0
EGISLATOR	2021-111101-8		26	0	0	0	51	0	0	0	77	0	0	0	0	0	10	52	15	77	0
EGISLATOR	2021-111101-9	Mayor	0	0	0	0	1	0	0	0	1	0	0	0	0	0	0	1	0	1	0
EGISLATOR	2021-111102-3	Chief Whip	0	0	0	0	1	0	0	0	1	0	0	0	0	0	0	1	0	1	0
LEGISLATOR	2021-112101	Director (Enterprise / Organisation)	1	0	0	0	2	0	0	0	3	0	0	0	0	0	0	2	1	3	0
LEGISLATOR	S Totals		28	0	0	0	55	0	0	0	83	0	0	0	0	0	10	56	17	83	0
MANAGERS	2017-121901-3	Administrative Services Manager	1	0	0	0	0	0	0	0	1	0	0	0	0	0	0	0	1	1	0
MANAGERS	2017-134401	Social Services Manager	0	0	0	0	1	0	0	0	1	0	0	0	0	0	0	0	1	1	0
MANAGERS	2021-111203-1	City Administrator	0	0	0	0	1	0	0	0	1	0	0	0	0	0	0	1	0	1	0
MANAGERS		General Manager Local Authority	1	0	0	0	1	0	0	0	2	0	0	0	0	0	0	_	2	2	0
MANAGERS	2021-111203-5	Municipal Manager	0	0	0	0	1	0	0	0	1	0	0	0	0	0	0	1	0	1	0
MANAGERS	2021-111204-2	Secretary (Government Department)	1	0	0	0	0	0	0	0	1	0	0	0	0	0	0	1	0	1	0
MANAGERS	2021-111204-5	Spokesperson	0	0	0	0	1	0	0	0	1	0	0	0	0	0	0	1	0	1	0
MANAGERS	2021-112101-3	Managing Director	1	0	0	0	0	0	0	0	1	0	0	0	0	0	0	1	0	1	0
MANAGERS	2021-121101	Finance Manager	0	0	0	0	1	0	0	0	1	0	0	0	0	0	0	0	1	1	0
MANAGERS	2021-121101-	Financial Administration Manager	0	0	0	0	1	0	0	0	1	0	0	0	0	0	0	0	1	1	0
MANAGERS	2021-121101-7	Budgeting Manager	1	0	0	0	0	0	0	0	1	0	0	0	0	0	0	1	0	1	0
MANAGERS		Chief Financial Officer (CFO)	0	0	0	0	1	0	0	0	1	0	0	0	0	0	0	1	0	1	0
MANAGERS	2021-121202-1	Human Resources Development Manager	1	0	0	0	0	0	0	0	1	0	0	0	0	0	0	1	0	1	0
MANAGERS	2021-121301-1	Planning & Development Manager	1	0	0	0	0	0	0	0	1	0	0	0	0	0	0	1	0	1	0
MANAGERS	2021-121902	Corporate Services Manager	1	0	0	0	1	0	0	0	2	0	0	0	0	0	0	2	0	2	0
MANAGERS	2021-121908-6	Management System Auditor	1	0	0	0	0	0	0	0	1	0	0	0	0	0	0	1	0	1	0
MANAGERS	2021-122103-1	Marketing Manager	0	0	0	0	1	0	0	0	1	0	0	0	0	0	0	0	1	1	0
MANAGERS	2021-122201-3	Public Relations Manager	1	0	0	0	0	0	0	0	1	0	0	0	0	0	0	0	1	1	0
MANAGERS	2021-132104	Engineering Manager	1	0	0	0	0	0	0	0	1	0	0	0	0	0	0	1	0	1	0
MANAGERS	2021-132201-3	Mine Manager	0	0	0	0	1	0	0	0	1	0	0	0	0	0	0	1	0	1	0
MANAGERS	2021-132202- 11	Technical Services Manager (Mining)	0	0	0	0	1	0	0	0	1	0	0	0	0	0	0	1	0	1	0
MANAGERS	2021-132301-1	Construction Manager	0	0	0	0	1	0	0	0	1	0	0	0	0	0	0	1	0	1	0

MANAGERS	2021-132401- 12	Supply Chain Manager	1	0	0	0	0	0	0	0	1	0	0	0	0	0	0	1	0	1	0
MANAGERS	2021-134901	Environmental Manager	0	0	0	0	1	0	0	0	1	0	0	0	0	0	0	1	0	1	0
MANAGERS	2021-134904-1	Centre Manager	0	0	0	0	1	0	0	0	1	0	0	0	0	0	0	1	0	1	0
MANAGERS	2021-134919	Traffic and Law Enforcement Manager	0	1	0	0	1	0	0	0	2	0	0	0	0	0	0	1	1	2	0
MANAGERS	2021-143104	Arts / Culture Manager	0	0	0	0	0	1	0	0	1	0	0	0	0	0	0	1	0	1	0
MANAGERS	2021-143905-4	Call or Contact Centre Supervisor	0	0	0	0	1	0	0	0	1	0	0	0	0	0	0	1	0	1	0
MANAGERS Totals			12	1	0	0	17	1	0	0	31	0	0	0	0	0	0	22	9	31	0
PROFESSION ALS	2021-213201-6	Horticulture Consultant / Advisor	0	0	0	0	1	0	0	0	1	0	0	0	0	0	0	1	0	1	0
PROFESSION ALS	2021-214101- 13	Value Engineering	1	0	0	0	0	0	0	0	1	0	0	0	0	0	1	0	0	1	0
PROFESSION ALS	2021-214102-3	Supply Chain Technologist	0	0	0	0	2	0	0	0	2	0	0	0	0	0	0	2	0	2	0
PROFESSION ALS	2021-214502- 12	Fuel Technologist	0	0	0	0	2	0	0	0	2	0	0	0	0	0	0	1	1	2	0
PROFESSION ALS	2021-216101-3	Building Architect	1	0	0	0	3	0	0	0	4	0	0	0	0	0	0	3	1	4	0
PROFESSION ALS	2021-216401-1	Town Planner	1	0	0	0	2	0	0	0	3	0	0	0	0	0	0	3	0	3	0
PROFESSION ALS	2021-216401-9	Land Use Planner	0	0	0	0	1	0	0	0	1	0	0	0	0	0	0	1	0	1	0
PROFESSION ALS	2021-226301-3	Waste Management Practitioner	1	0	0	0	1	0	0	0	2	0	0	0	0	0	1	1	0	2	0
PROFESSION ALS	2021-226302-2	Occupational Health and Safety Advisor	1	0	0	0	1	0	0	0	2	0	0	0	0	0	0	2	0	2	0
PROFESSION ALS	2021-226904-3	Activities Coordinator	0	0	0	0	2	0	0	0	2	0	0	0	0	0	0	1	1	2	0
PROFESSION ALS	2021-241102-3	Budget Accountant	2	0	0	0	0	0	0	0	2	1	0	0	0	1	0	2	0	2	0
PROFESSION ALS	2021-241104-5	Public Accountant	0	0	0	0	1	0	0	0	1	0	0	0	0	0	0	1	0	1	0
PROFESSION ALS	2021-241107	Financial Accountant	10	0	0	0	3	0	0	0	13	0	0	0	0	0	0	12	1	13	0
PROFESSION ALS	2021-242102-1	Organisational Performance Manager / Practitioner	1	0	0	0	1	0	0	0	2	0	0	0	0	0	0	2	0	2	0
PROFESSION ALS	2021-242102- 11	Organisational Performance Improvement Manager	0	0	0	0	1	0	0	0	1	0	0	0	0	0	0	0	1	1	0
PROFESSION ALS	2021-242202- 13	Special Projects Analyst	0	0	0	0	1	0	0	0	1	0	0	0	0	0	0	1	0	1	0
PROFESSION ALS	2021-242202- 14	Risk / Planning / Review / Analyst	1	0	0	0	0	0	0	0	1	0	0	0	0	0	0	1	0	1	0
PROFESSION ALS	2021-242203	Company Secretary	3	0	0	0	0	0	0	0	3	0	0	0	0	0	0	3	0	3	0
PROFESSION ALS	2021-242208	Organisational Risk Manager	0	0	0	0	1	0	0	0	1	0	0	0	0	0	0	1	0	1	0
PROFESSION ALS	2021-242208-2	Organisational Development Manager / Practitioner	1	0	0	0	0	0	0	0	1	0	0	0	0	0	0	1	0	1	0

PROFESSION ALS	2021-242208-6	Organisational Risk Officer	1	0	0	0	0	0	0	0	1	0	0	0	0	0	0	1	0	1	0
PROFESSION ALS	2021-242211	Internal Auditor	2	0	0	0	2	0	0	0	4	0	0	0	0	0	2	2	0	4	0
PROFESSION ALS	2021-242301-5	Employment Services Practitioner	0	0	0	0	2	0	0	0	2	0	0	0	0	0	0	2	0	2	0
PROFESSION ALS	2021-242302	Skills Development Practitioner	0	0	0	0	1	0	0	0	1	0	0	0	0	0	0	1	0	1	0
PROFESSION ALS	2021-242303	Human Resource Advisor	1	0	0	0	0	0	0	0	1	0	0	0	0	0	0	1	0	1	0
PROFESSION ALS	2021-242303- 11	Human Resources Development Coordinator	0	0	0	0	1	0	0	0	1	0	0	0	0	0	0	1	0	1	0
PROFESSION ALS	2021-242304	Industrial Relations Advisor	1	0	0	0	0	0	0	0	1	0	0	0	0	0	0	1	0	1	0
PROFESSION ALS	2021-243103-3	Tourism Officer	0	0	0	0	1	0	0	0	1	0	0	0	0	0	0	1	0	1	0
PROFESSION ALS	2021-243103-4	Marketing Officer	0	0	0	0	1	0	0	0	1	0	0	0	0	0	0	1	0	1	0
PROFESSION ALS	2021-243201	Communication Coordinator	2	0	0	0	1	0	0	0	3	0	0	0	0	0	0	3	0	3	0
PROFESSION ALS	2021-243201-9	Public Affairs Advisor / Officer	1	0	0	0	2	0	0	0	3	0	0	0	0	0	0	2	1	3	0
PROFESSION ALS	2021-243204- 10	Sports Event Organiser	2	0	0	0	0	0	0	0	2	0	0	0	0	0	0	1	1	2	0
PROFESSION ALS	2021-251101-2	ICT Systems Advisor	0	0	0	0	1	0	0	0	1	0	0	0	0	0	0	1	0	1	0
PROFESSION ALS	2021-252901-2	Security Administrator	0	0	0	0	1	0	0	0	1	0	0	0	0	0	0	1	0	1	0
PROFESSION ALS	2021-261107	Legal Manager	0	0	0	0	1	0	0	0	1	0	0	0	0	0	0	1	0	1	0
PROFESSION ALS	2021-262201	Librarian	1	0	0	0	0	0	0	0	1	0	0	0	0	0	0	1	0	1	0
PROFESSION ALS	2021-262202-5	Records Administrator	1	0	0	0	2	0	0	0	3	0	0	0	0	0	0	1	2	3	0
PROFESSION ALS	2021-263101- 17	Economic Advisor	0	0	0	0	1	0	0	0	1	0	0	0	0	0	0	1	0	1	0
PROFESSION ALS	2021-263101- 18	Mineral Economist	1	0	0	0	0	0	0	0	1	0	0	0	0	0	0	1	0	1	0
PROFESSION ALS	2021-263501	Social Counselling Worker	1	0	0	0	3	0	0	0	4	0	0	0	0	0	0	3	1	4	0
PROFESSION ALS	2021-265405	Technical Director	0	0	0	0	1	0	0	0	1	0	0	0	0	0	1	0	0	1	0
PROFESSIONA Totals	ALS		37	0	0	0	44	0	0	0	81	1	0	0	0	1	5	66	10	81	0
TECHNICIANS AND ASSOCIATE PROFESSION ALS	2017-351101-6	ICT Systems Analysis Assistant	1	0	0	0	1	0	0	0	2	0	0	0	0	0	0	2	0	2	0
TECHNICIANS	2021-311201	Civil Engineering Technician	1	0	0	0	3	0	0	0	4	0	0	0	0	0	1	3	0	4	0

TECHNICIANS AND ASSOCIATE PROFESSION ALS	2021-311801- 10	Technical Draughtsperson	0	0	0	0	3	0	0	0	3	0	0	0	0	0	0	2	1	3	0
TECHNICIANS AND ASSOCIATE PROFESSION ALS	2021-331201- 11	Finance Clerk / Officer	4	0	0	0	1	0	0	0	5	0	0	0	0	0	4	1	0	5	0
TECHNICIANS AND ASSOCIATE PROFESSION ALS	2021-331501-6	Plant and Machinery Valuer	0	0	0	0	1	0	0	0	1	0	0	0	0	0	0	1	0	1	0
TECHNICIANS AND ASSOCIATE PROFESSION ALS	2021-351302	Geographic Information Systems Technicians	1	0	0	0	0	0	0	0	1	0	0	0	0	0	0	1	0	1	0
TECHNICIANS AND ASSOCIATE PROFESSION ALS	2021-351302-5	Geographic Information Systems Specialist	0	0	0	0	1	0	0	0	1	0	0	0	0	0	0	1	0	1	0
TECHNICIANS AND ASSOCIATE PROFESSION ALS	2021-351302-6	Technical Support Specialist	0	0	0	0	1	0	0	0	1	0	0	0	0	0	0	1	0	1	0
TECHNICIANS Totals	AND ASSOCIA	TE PROFESSIONALS	7	0	0	0	11	0	0	0	18	0	0	0	0	0	5	12	1	18	0
CLERICAL SUPPORT WORKERS	2021-411101- 11	Office / Field Assistant	1	0	0	0	0	0	0	0	1	0	0	0	0	0	0	1	0	1	0
CLERICAL SUPPORT WORKERS	2021-411101-5	Clerical Assistant / Officer	3	0	0	0	0	0	0	0	3	0	0	0	0	0	0	3	0	3	0
CLERICAL SUPPORT WORKERS	2021-411101-9	Administration Clerk / Officer	14	0	0	0	7	0	0	0	21	0	0	0	0	0	2	18	1	21	0
CLERICAL SUPPORT WORKERS	2021-413201-8	Data Capturer	2	0	0	0	1	0	0	0	3	0	0	0	0	0	0	2	1	3	0
CLERICAL SUPPORT WORKERS	2021-422501- 11	Customer Services Clerk / Officer / Reception Officer	0	0	0	0	1	0	0	0	1	1	0	0	0	1	0	0	1	1	0
CLERICAL SUPPORT WORKERS	2021-422601	Receptionist (General)	2	0	0	0	2	0	0	0	4	1	0	0	0	1	0	4	0	4	0
CLERICAL SUPPORT WORKERS	2021-431101- 10	Accounts Payable or Receivable Clerk	1	0	0	1	0	0	0	0	2	0	0	0	0	0	0	2	0	2	0
CLERICAL	2021_431101_5	Assets Clark / Coordinator	1	0	n	n	0	0	0	0	1	0	0	0	0	0	0	1	0	1	0

CLERICAL SUPPORT WORKERS	2021-431101-6	Accounting Clerk	1	0	0	0	0	0	0	0	1	0	0	0	0	0	0	1	0	1	0
CLERICAL SUPPORT WORKERS	2021-431301	Payroli Clerk	0	0	0	0	1	0	0	0	1	0	0	0	0	0	0	1	0	1	0
CLERICAL SUPPORT WORKERS	2021-432101-4	Stores Clerk / Officer	0	0	0	0	1	1	0	0	2	0	0	0	0	0	0	2	0	2	0
CLERICAL SUPPORT WORKERS	2021-441101	Library Assistant	3	0	0	0	0	0	0	0	3	0	0	0	0	0	0	1	2	3	0
CLERICAL SUPPORT WORKERS	2021-441101- 18	Records Coordinator / Officer	1	0	0	0	0	0	0	0	1	0	0	0	0	0	0	0	1	1	0
CLERICAL SUPPORT WORKERS	2021-441601	Human Resources Clerk	1	0	0	0	1	0	0	0	2	0	0	0	0	0	0	2	0	2	0
CLERICAL SUPPORT WORKERS	2021-441605-6	Exams Officer	0	0	0	0	11	0	0	0	11	0	0	0	0	0	1	7	3	11	0
CLERICAL SUPPORT WORKERS	2021-441903-1	Administration Officer	5	0	0	0	1	0	0	0	6	0	0	0	0	0	0	6	0	6	0
CLERICAL SUPPORT WORKERS	2021-441903- 12	Project Programme Specialist	2	0	0	0	0	0	0	0	2	0	0	0	0	0	0	2	0	2	0
CLERICAL SUF	PPORT WORKE	RS	37	0	0	1	26	1	0	0	65	2	0	0	0	2	3	53	9	65	0
SERVICE AND SALES WORKERS	2021-522302-3	Licensed Motor Vehicle Dealer	1	0	0	0	4	0	0	0	5	0	0	0	0	0	1	3	1	5	0
SERVICE AND SALES WORKERS	2021-523102-2	Cashier	2	0	0	0	1	0	0	0	3	0	0	0	0	0	0	3	0	3	0
SERVICE AND SALES WORKERS	2021-531201-2	Teachers' Assistant	0	0	0	0	1	0	0	0	1	0	0	0	0	0	0	1	0	1	0
SERVICE AND SALES WORKERS	2021-541201	Traffic Officer	10	0	0	0	18	0	0	0	28	0	0	0	0	0	3	22	3	28	0
SERVICE AND SALES WORKERS	2021-541201-3	Traffic Sergeant	1	0	0	0	2	0	0	0	3	0	0	0	0	0	0	2	1	3	0
SERVICE AND SALES WORKERS	2021-542203-6	Team Leader (Tm Ldr)	0	0	0	0	1	0	0	0	1	0	0	0	0	0	0	1	0	1	0
SERVICE AND Totals	SALES WORKE	RS	14	0	0	0	27	0	0	0	41	0	0	0	0	0	4	32	5	41	0

SKILLED AGR AND RELATED Totals	CULTURAL, FO	RESTRY, FISHERY, CRAFT KERS	0	0	0	0	1	0	0	0	1	0	0	0	0	0	0	1	0	1	0
PLANT AND MACHINE OPERATORS AND ASSEMBLER S	2021-711201- 33	Pumping Plant Operator	0	0	0	0	1	0	0	0	1	0	0	0	0	0	0	1	0	1	0
PLANT AND MACHINE OPERATORS AND ASSEMBLER S	2021-711201- 37	Plant Operator	0	0	0	0	1	0	0	0	1	0	0	0	0	0	0	0	1	1	0
PLANT AND MACHINE OPERATORS AND ASSEMBLER S	2021-711201- 39	Plant Monitor	0	0	0	0	1	0	0	0	1	0	0	0	0	0	0	1	0	1	0
PLANT AND MACHINE OPERATORS AND ASSEMBLER S	2021-717102- 12	Water Marking Operator	0	0	0	0	1	0	0	0	1	0	0	0	0	0	0	1	0	1	0
PLANT AND MACHINE OPERATORS AND ASSEMBLER S	2021-732101	Delivery Driver	0	0	0	0	1	0	0	0	1	0	0	0	0	0	0	1	0	1	0
PLANT AND MACHINE OPERATORS AND ASSEMBLER S	2021-732101-3	Taxi Truck Driver	0	0	0	0	3	0	0	0	3	0	0	0	0	0	0	2	1	3	0
PLANT AND MACHINE OPERATORS AND ASSEMBLER S	2021-732101-7	Driver-messenger	0	0	0	0	5	0	0	0	5	0	0	0	0	0	0	3	2	5	0
PLANT AND MACHINE OPERATORS AND ASSEMBLER S	2021-734201	Earthmoving Plant Operator (General)	0	0	0	0	4	0	0	0	4	0	0	0	0	0	1	2	1	4	0

PLANT AND M Totals	ACHINE OPERA	ATORS AND ASSEMBLERS	0	0	0	0	17	0	0	0	17	0	0	0	0	0	1	11	5	17	0
ELEMENTAR	2021-811201-4	Office Cleaner	3	0	0	0	1	0	0	0	4	0	0	0	0	0	0	4	0	4	0
OCCUPATION S																					
ELEMENTAR	2021-811201-7	Cleaner (Non-domestic)	10	0	0	0	11	0	0	0	21	1	0	0	0	1	0	12	9	21	0
OCCUPATION S																					
ELEMENTAR	2021-862103	Cloak Room Attendant	1	0	0	0	0	0	0	0	1	0	0	0	0	0	0	1	0	1	0
OCCUPATION S																					
ELEMENTAR	2021-862202-2	Handy Man	0	0	0	0	3	0	0	0	3	1	0	0	0	1	0	2	1	3	0
OCCUPATION S																					
ELEMENTARY Sub Totals	OCCUPATIONS	5	14	0	0	0	15	0	0	0	29	2	0	0	0	2	0	19	10	29	0
Totals			149	1	0	1	213	2	0	0	366	5	0	0	0	5	28	272	66	366	0

E1. Planned Training Budget for 1 May 2023 - 30 April 2024

Planned Training Budget						
Funding Source	Planned Training Budget - Employed	Planned Training Budget - Unemployed	Actual Expenditure - Employed	- Unemployed	Expenditure -	Committed Expenditure - Unemployed
Mandatory Grant Funds	200000	100000			850000	0
Outstanding Mandatory Grant funds from previous year	0	0			0	0
Discretionary Grants funds	150000	10000			10000	10000
Additional funding (Municipality/entity, donor funds, other government funds etc)	2000000	350000			0	0
Totals	2350000	460000	0	0	860000	10000

2.11. Good Governance and Public Participation

The municipality has established the Ward Committee structures across the 39 wards who are working collaboratively with Community Development Workers (CDWs) and other community foot soldiers to identify, refer and report on ward issues to enable planning, budgeting and implementation processes. This assist in deepening democracy and serve a linkage role between the Municipality and its communities. To date, the Municipality has a functional ward committee structure which reports quarterly to Council. The functionality of the structure has contributed immensely in the reduction of service delivery protests by Communities.

The following stakeholders are applicable in the Ward Committee network

2.11.1. Stakeholder Relation Analysis

STAKEHOLDER	FUNCTION	
Fetakgomo Tubatse Local	Prepare process plan for IDP Revision.	
Municipal Council (FTLM)	Undertake the overall management, coordination, and	
	monitoring of the integrated Development Plan (IDP) process	
	as well as the drafting of the local IDP.	
	Approve IDP within the agreed framework.	
	Submit necessary documentation on each phase of the IDP	
	to the District.	
	Ensure strategic and participatory planning	
Sekhukhune District	Compile IDP framework for whole district.	
Municipality (SDM)	Ensure alignment of IDPs in the District.	
	Prepare joint strategy workshops with local municipalities,	
	provincial & national role players & other subject matter	
	specialists.	
Office of the Premier (OTP)	Ensure Medium Term Frameworks and Strategic Plans of	
	Provincial Sector Departments and alignment with local	
	plans.	
	Supports and monitors CoGHSTA on the IDP alignment	
	responsibilities.	
	Intervenes where there is a performance problem on the side	
	of provincial departments	
	Investigates issues of non-performance of provincial	
00011074	government as may be submitted by any municipality	
COGHSTA	Ensures horizontal alignment of IDPs of various	
	municipalities.	
	Ensures vertical/sector alignment between provincial sector	
	departments/provincial strategic plans and IDP process at	
	local level	
	Ensures alignment between provincial departments and	
	designated parastatals	

STAKEHOLDER	FUNCTION
Sector Departments (service	Identify and coordinate IDP in the Sector Departments (a
authorities)	consistent, knowledgeable person and responsible for all IDP
·	related issues in the Department)
	Contribute technical knowledge, ideas and sector expertise to
	the formulation of municipal strategies, projects and sector
	plans
	Actively participate in the various Task Teams established for IDP processes
	Provide departmental operational and capital budgetary
100 4	information
IGR structures	Provide dialogue between sectors for holistic infrastructure development
	Promote inter-governmental dialogue to agree on shared priorities & interventions
	Harness and enhance the objectives and principles of the
	National Development Planning and District Development
	Model
LEDET (regulatory)	Providing advice on environmental, economic development
, , , ,	and trading issues.
Department of Mineral and	Provides support in monitoring implementation of social
Energy	labour plans of the Mining houses
Treasury (regulatory)	Provides support to ensure that FTLM complies with
	legislations regulating and governing the municipal
	environment such as the MFMA, Municipal Structures Act,
	Municipal Systems Act and others.
Traditional leaders	Interest groups such as Magoshi, CBOs, NGOs, may be
	involved in the local IDP Representative Forum. The aim
	being to ensure democratic, consultative, accountable and
	participatory governance
Private/Business Sector	Submit their projects in the IDP of the Municipality
	Provides information on the opportunities that the
	communities may have in their industry
Mining Houses	Corporate social responsibility/investment through SLPs
Service providers	To be contracted to provide specified services
Civil society (CBOs, NGOs,	Inform and consult various interest groups of the community
Organisations for youth,	
women and people with	
disability, tertiary and	
research institutions)	Identify community woods
Communities	Identify community needs Discuss and comment on the draft IDP review
	Monitor performance in the implementation of the IDP
Ward Committees	Participate in the IDP Representative Forum Articulate the community needs
waru commutees	Articulate the community needs

STAKEHOLDER	FUNCTION			
	Participate in the community consultation meetings			
	Help in the collection of the needed data/research			
Community Development	Help in the generation of the required data, thereby providing			
Workers	requisite support to Ward Committees.			
	Escalate socio-economic plight of the communities to the			
	sector departments and public representatives for			
	intervention			
Political Parties	Provide inputs in the drafting and formulation of the IDP			
Media	Inform the public about the municipal activities and enhance			
	Municipal Marketing.			

2.11.2. Customer Care

Fetakgomo Tubatse Local Municipality has a developed customer care system as assisted by Development Bank of South Africa together with Anglo through programme funding A well-equipped call centre has been established and is yet to be replicated in other areas of Fetakgomo municipality. Residents and customers alike are given opportunities to raise their complaints and compliments in the suggestion boxes Presidential and Premier Hotlines queries that are attended within a month.

Those that visit the municipality are given the opportunity to raise their concerns and their compliments. Complaints are registered and attended-to within 5 working days. However, it has been realised that some of the cases reported are repeated while others are referred to Sekhukhune District Municipality in line with amenable powers and functions.

2.11.3. Public Participation

The Municipality has a functional Public Management Unit that regularly reaches out to different stakeholders, communities, and wards to promote democratic, consultative and participatory governance. The municipality consults different stakeholders and interest groups on Municipal activities such as the IDP, Budget and Annual report and other processes. Community development workers and ward committees are linked to this unit for reporting purposes and alignment. Public participation strategy is in place to guide activities that have to be undertaken by the unit. The Unit has also established clusters for the purpose of public participation processes for the IDP and the Budget. Public gatherings are the sole responsibilities of the public participation unit including handling applications for protests marches.

2.11.4. Fraud and Corruption

From a good governance and public participation point of view, it is worth mentioning that the Municipality has Fraud Prevention Strategy which includes Fraud and Corruption Prevention Plan, Internal Audit Charter, Audit Committee Charter, Internal Audit Unit as well as Audit Committee and Risk Committee. At present, the Risk Management Framework which includes Risk Management Policy framework exists. The above seek to address a plethora of audit, anti-

corruption, and risk management challenges. The Municipality is responsible for the latter, thereby making the Municipality to utilise its hotline, presidential and Premier hotline to afford whistle-blowers to report amongst others, the following: to report amongst others, the following: to report amongst others, the following:

- Non-Compliance to all relevant laws, regulations, and strategies of the Municipality.
- Third Party Contractual Disputes.
- Health and safety of employees and the public.
- Inadequate enforcement of contract management.
- Inadequate records management.
- Environmental Pollution.
- High electricity backlog and service delivery challenges.
- Minimal funding towards the SMMEs Support Programs.
- Huge backlog of road infrastructure.
- non-Compliant financial statement (AFS submitted with misstatements

2.11.5. Internal Audit

Internal auditing is an independent, objective assurance and consulting activity designed to add value and improve an organization's operations. It helps an organization accomplish its objectives by bringing a systematic, disciplined approach to evaluate and improve the effectiveness of risk management, control, and governance processes.

Internal Audit is established:

- In terms of section 216 (1)(c) of the Constitution of South Africa, (Act 108 of 1996), national legislation must prescribe measures to ensure both transparency and expenditure control in all spheres of government by introducing uniform treasury norms and standards.
- The Municipality's Internal Audit Unit is governed by the Municipal Finance Management Act No. 56 of 2003 (MFMA) which provides for the establishment of the Internal Audit Unit so as to regulate the function; and to provide for matters incidental thereto within municipality.
- The Municipal Council is required by section 165(1) of the Municipal Finance Management Act No 56 of 2003 to implement and maintain a system of internal audit under the control and direction of an audit committee subject to subsection (3) of the said act.
- The Municipality's Internal Audit Unit subscribes to the IIA standards including the Code of Ethics.

Types of audits

Risk-based audits

 Given the results from the risk assessments performed (which generally indicate only adequate-to-weak control environments) it may be appropriate for internal audit to focus its attention on the high-risk areas by ensuring that key controls are in place and adhered to.

Compliance And Limited Regularity Audit

- Internal audit may decide to focus its attention on certain medium to lower risk areas, in order to achieve general or specific improvements in the control environment or culture.

Compliance Auditing

 This kind of audit is performed after the internal controls have been evaluated and is defined as a test of controls. The overall objective of this audit is to express an opinion i.e., satisfactory, needs improvement, or unsatisfactory on the achievement of the control objectives of each significant system.

Performance Auditing

The promotion of economy, efficiency and effectiveness depends on adequate overall management arrangements for planning, budgeting, authorization, control, and evaluation of the use of resources. Whereas accounting officers are responsible for the implementation of proper functioning of such overall management arrangements, the responsibility of performance audit is to confirm independently that these measures do exist and are effective and report to the management and the Audit Committee on these issues.

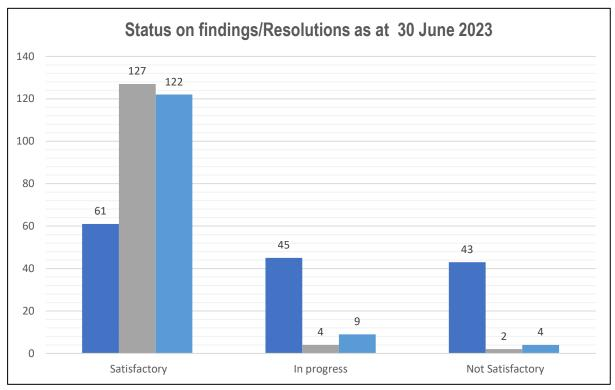
Computer Review

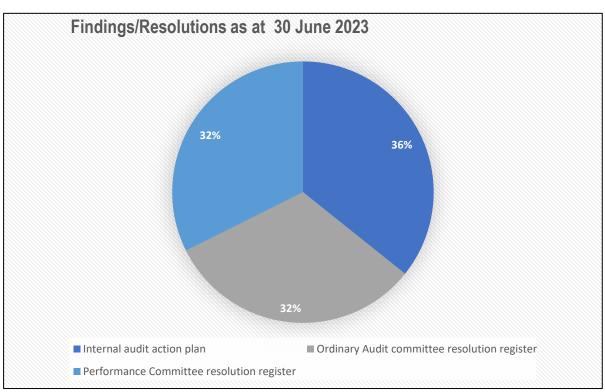
Information Technology (IT) controls are reviewed to obtain an understanding of the control
environment, to support the audit risk assessment and to ensure that proper IT controls
are in place in such a way as to ensure that IT supports the business objectives of the
organization.

Ad hoc Assignments

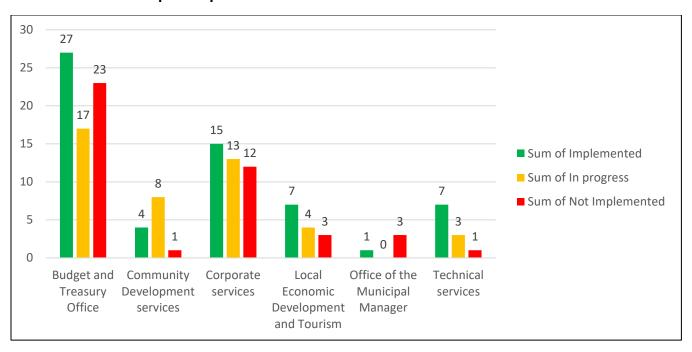
The Audit Committee and Accounting Officer can instruct Chief Audit Executive to conduct investigation / audit on their behalf even though the area under review was not scheduled to be reviewed in the current operational internal audit plan, but such requests should flow from the written authorised charter and with the approval of the audit committee. However, before accepting these requests the chief audit executive should assess the requests against the planned audits and prioritise them based on how much value can be added prior to deciding whether to accept the requests or not.

Internal Audit Monitoring tools





Internal Audit Action plan implementation



2.11.6. Audit and Performance Committee

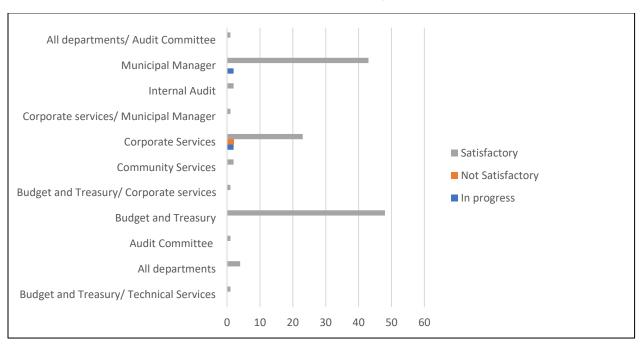
The Audit and Performance Committee (APC) of Fetakgomo Tubatse Local Municipality is an independent committee established by the Municipal Council in terms of Section 166 (2) of the Municipal Finance Management Act no.56 of 2003, as amended and Section 14(2)(3) and (4) of Municipal Systems Regulation of 2001. This charter is referred to as written terms of reference which guide the Audit and Performance Committee with regard to its membership, authority, duties and responsibilities and details the manner in which the Committee shall operate.

The audit and performance committee is comprised of 5 members with vast experiences in various disciplines:

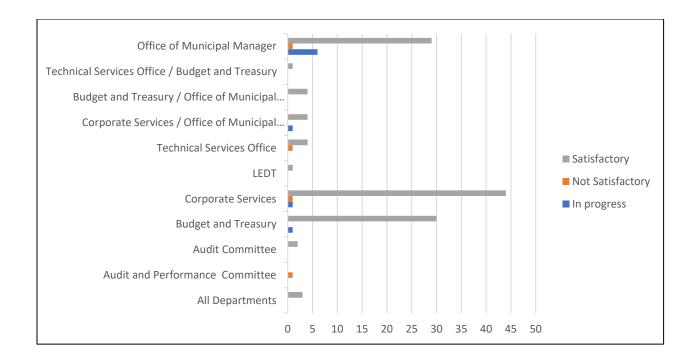
- Information and Communication Technology
- Performance management
- External and internal audit
- Financial Management
- Legal services



Audit Committee Resolution implementation.



Performance Committee Resolution implementation



2.11.7. Audit Opinions

DESCRIPTION	Movement	22-23	21-22	20 - 21			
Audit opinions	Audit opinions						
Qualified audit opinion	(A)						
Predetermined objectives (PDO's): Con	clusions						
KPA 3: - Qualified with findings	•						
Compliance							
Financial statements (material findings)	>	Х	Х	Х			
Expenditure management (material findings)	>	X	Х	х			
Consequence management (material findings)	(A)	-	х	х			
Procurement and contract management (material findings)	(Х	х	х			
Revenue management (material findings)	•	-	-	-			

Strategic Planning and performance	\bigcirc	X		
management (material findings)	V		-	X

The overall audit outcome of the municipality is unqualified with findings. This is an improvement from the previous year's audit outcome.

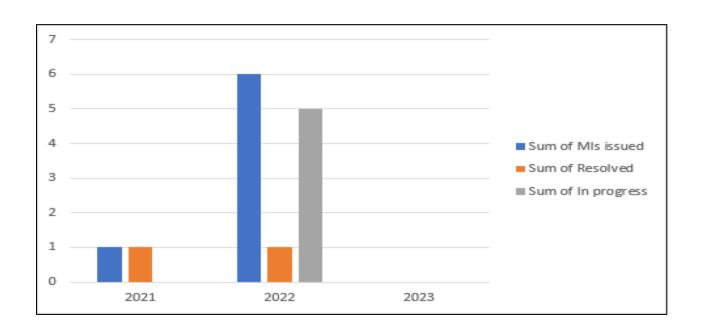


Movement from the previous year is depicted as follows:



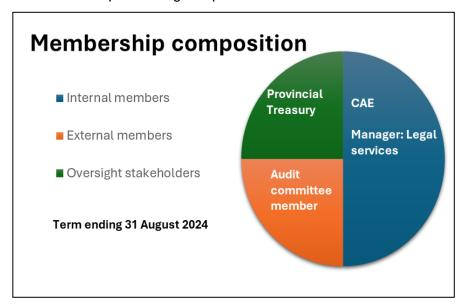
2.11.8. Material irregularities Committee

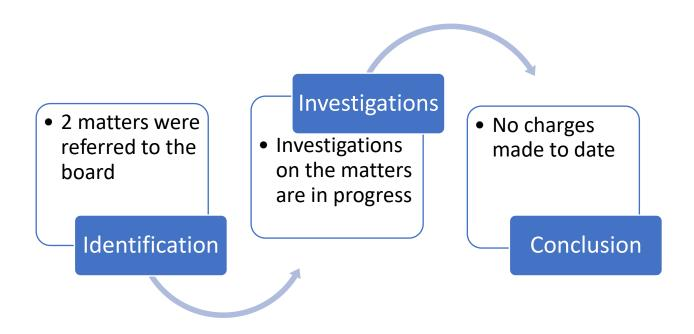
Material Irregularity Committee established to deal with all irregularities identified and reported by Auditor General South Africa. The committee comprises of the MM, Internal audit, Legal services unit and external stakeholders.



2.11.9. Financial Misconduct board

Financial Misconduct Board established in terms of municipal regulation on financial misconduct procedures and criminal proceedings as per sec 168 and 171 of MFMA.





2.11.10. Skills Development

Fetakgomo Tubatse Municipality as an employer is required in terms of the Skills Development Act No 97 of 1998 to develop a plan that addresses the training and development needs of employees. Skills audit is conducted on an annual basis to inform the Workplace Skills Plan which guides all the training needs to be conducted throughout the year. The Workplace Skills Plan and Annual Training Reports are then submitted to the LGSETA annually.

2022/2023 Annual Training Report (ATR)

LEARNING	TOTAL	GEN	STATUS			
PROGRAMME	NO. OF DELEGAT ES ATTENDE D	MALE	FEMALE			
CPMD – Municipal Finance	21	10	11	Completed		
Systems Desk Analysis	02	02	00	Completed		
Internal Audit and Risk	08	03	05	Completed		
Examiners of Drivers Licence (EDL)	03	02	01	Completed		
WIL Programme	20	04	16	Completed		
Commissioner s Course	01	01	00	Completed		
Initiating and Chairing Disciplinary Hearings	06	03	03	Completed		
Disaster Management	02	01	01	Completed		
Records Management Workshop	02	01	01	Completed		
Excel Workshop	02	01	01	Completed		
Plumbing - General Handyperson/man	04	02	02	Completed		
Individual Performance Management (PMS)	25	14	11	Completed		
Capacity Building Programmes for Municipal Councillors						
Workshop on Municipal Policies	74	30	44	Completed		

2.11.11. Labour Relations

Fetakgomo Tubatse Local Municipality subscribes to all legislations regulating employment relations within the workplace. Labour relations sub-unit has been established with the sole mandate of ensuring a balance regarding employment practices within the workplace and enhancing sound working relations between the employer and employees. Reports on Grievances, Disciplinary hearings and Disputes are forwarded to the Municipal Council for consideration on quarterly basis. Fetakgomo Tubatse Local Municipality has a functional Local Labour Forum constituted. The forum works in line with the South African Local Government Bargaining Council's (SALGBC) main collective agreement. The committee sits on monthly basis to discuss issues relating to employment relations.

2.11.12. <u>Occupational Health and Safety and Employee Assistance</u> <u>Programmes</u>

The Municipality is required in terms of Section 7 (b) Of Occupational Health and Safety Act to prepare a written policy concerning the protection of the Health and Safety of his employees at work, including a description of his organization and the arrangements for carrying out and reviewing that policy.

Section 17(1) of the Act requires every employer who has more than 20 employees in his employment at any workplace to designate in writing for a specified period the health and safety representatives for such workplace. Designated Health and safety representatives shall therefore, form part of the committee which will perform certain tasks in terms of Sec 18(a)-(f) of the Act.

2.11.13. Performance Management System

As the integration phase highlights, the municipality has approved and implementing the PMS framework which is using the logic approach to assess both institutional and individual performance. The cascading of the PMS is tied to the introduction of performance commitments. The PMS was implemented until section 56/57 managers in 2021/2022. It was cascaded further to first level managers during 2022/2023 financial year with plans to cascade to all municipal employees in future. In addition, regional office managers will also be included in the performance management system going forward. The FTLM's PMS Consummates with its financial resources. Thus, every financial year, the institution is budgeting for the performance bonuses to cater for the reward of those deserving informed by the performance reports.

2.11.14. Employment Equity

The human resource plans including the Employment Equity Plan (EEP) which were recently reviewed to address the above shortcomings are listed in the IDP integration phase. The main challenge at present revolves around implementation of the Plan. The Municipality is 52:25

grappling with the employment equity challenge of ensuring that its structures reflect equitable representation of all groups, particularly the people with disability. The male-female ratio stands at 49:22 excluding interns. This translates into the municipality having 43% of its workforce being women while men contribute 57% of the workforce. Thus, the municipality has a variance of 7% to achieve the gender balance amongst its workforce.

2.11.15. Corporate Administration

Section 3(c) of the National Archives and Records Services Act, 43 of 1996 indicates that the objects and functions of the national archives is to ensure proper management and care of municipal records. The Fetakgomo Tubatse local municipality has in line with this act, established the facilities and records management unit to preserve the municipal records and to make them available whenever they are needed.

The facilities and records management unit are also guided by the approved internal control measures, namely, records management policy, municipal file plan and registry procedure manual. The municipality has again, in terms of Section 14 of the Promotion of Access to Information Act, 2 of 2000, developed the Promotion of Access to Information manual to regulate access of information to all stakeholders. Page 645 of Staff Regulation, Government Gazette 45181 (2021) indicates that records management is associated with the knowledge of record management practices and registry activities.

In terms of the applicable legislative framework, the municipal redundant records are disposed annually in terms of the Council Resolution and the Disposal Authority Certificate issued by the Limpopo provincial archives.

2.11.16. Facilities Management

Section 5(1) (f) of the Municipal Systems Act No. 32 of 2000 indicates that members of the local community have the rights to demand that the proceeding of the municipal council and those of its committees must be to the use and enjoyment of public facilities. In line with this act, Fetakgomo Tubatse local municipality established facilities and records management unit to repair and maintain municipal facilities.

In terms of page 252 of Municipal Staff Regulation 45181 (2021), facilities management performs routine and basic functions relating to maintenance of community buildings. There are internal control measures such as facility management policy and facilities maintenance policy developed to regulate the provision, maintenance, and repairs of municipal facilities.

2.11.17. Fleet Management

Chapter 2 of the Bill of Rights in the Constitution of the Republic of South Africa, Act No.108 of 1996, as the supreme law of the country, charges the state with the obligation to provide basic

service to everyone who lives in the country, including provision of roads, etc. The municipality is currently providing service delivery to most of the areas within the jurisdiction of FTLM through ad hoc rentals managed by the appointed service provider. The service level agreement which actualises the SDBIP makes provision for the delivery and supply of yellow machines, trucks and vehicles. This responds directly to the provision of the Local Government: Municipal Systems Act, No.32 of 2000 on the objects of local government and Section 152 of the Constitution. Fleet Management Policy amongst other policies is legislated by the National Roads Traffic Act, Act No.93 of 1996 which intends to provide for road traffic matters which shall apply uniformly throughout the Republic of South Africa and for matters connected therewith including Administrative Adjudication of Road Traffic Offences Act, Act 46 of 1998.

2.11.18. <u>Legal Services</u>

The objective of the legal service unit is to provide of pro-active legal and administrative solution-driven services to both the Council and the Administrative arm of the municipality and to entrench a culture of accountability, ethics, and transparency. The legal services objectives and requirements need to be aligned with the IDP to address challenges of legal nature within the organization, effective budget management in line with operational budget provision and improvement on the quality of delivery targets and interaction with all relevant stakeholders. The unit is to conduct legal audit on all legislation having an impact on the municipality in the next financial year to be able to strictly monitor compliance of each relevant department and further ensure effective, accountable, and clean local government that works together with the alignment of regulations adopted both by national, provincial government and local.

2.11.19. Information and Communication Technology

Information and Communication Technology (ICT) is playing an ever-increasing role as a strategic enabler of public service delivery. It enables political and strategic leadership to embrace ICT as an enabler of business continuity. The DPSA in collaboration with the Government Information Technology Officer Council (GITOC) developed the Corporate Governance of ICT Policy Framework and the implementation guideline. The following ICT policies were developed and adopted by the Municipal Council on the 30th of June 2023 in terms of Council Resolution OC148/2023 to give effect to the ICT policy framework:

- ICT Governance Framework- enable organisations to manage their IT risks effectively and ensure that the activities associated with information and technology are aligned with their overall business objectives.
- ICT Incident and Problem management Policy ensures that unexpected disruptive events are managed and responded to with the objectives of controlling the impact to FTLM business within acceptable levels.
- ICT Change Control Management Policy this policy and its associated procedures apply to scheduled changes as well as changes resulting from unplanned and emergency situations to all municipal information and communication technology.

- ICT Cyber Security Procedure focuses on recovery and business continuance from a serious disruption in activities due to non-availability of the municipal's facilities as a result of cyber-attacks and related events.
- ICT User Accounts Management Policy addresses management and creation of passwords to ensure protection on electronic data, information and system access.
- ICT Backup Policy defines control that will enforce regular backups and support activities so that any risk associated to the management of data backups and recovery are mitigated.
- Disaster Recovery Plan ensures that the municipality has backup systems in place in the event of a disaster of any kind (e.g., firebreak, power surge or building damage, floods, etc.) to restore services. It is required to restore a system, service or data to its prior to a disaster or the closest achievable stat of depending on the success of the disaster recovery operations.
- ICT Data Centre Physical Access and Environment Control Policy provides guidelines and procedures relating to access control, environmental control, and operations of the municipal ICT Data Centre.
- ICT Security Policy provides the municipality with minimum rules, guideline and standard in order to apply an effective and consistent level of security to all information and communication systems that process municipal's information.
- ICT Equipment Usage Policy provides the municipality with an ICT equipment Usage Policy in order to apply an effective and consistent standard for the ICT equipment and software in use by the Municipality.
- ICT Network Management Policy establishes standards and directives for the allocation, administration and usage of IP Addresses throughout the municipality's network infrastructure.
- ICT Service Catalogue for Information Management it clearly defines what services are available from the IT organization and aligns those services with the business goals and needs.
- ICT Service Continuity plan the plan is designed to enable the execution of a recovery plan during a business or IT service disruption.
- ICT Firewall Policy this policy defines the essential rules regarding the management and maintenance of firewalls at municipality and it applies to all firewalls owned, rented, leased, or otherwise controlled by the municipal's employees.
- The division has a functional ICT steering committee which sits quarterly to ensure governance and accountability for the municipality's ICT environment and that ICT conforms to legislation.
- The ICT unit is in the process of developing the ICT Strategy, Implementation and operational plans to plan for future ICT investment as well to improve the current ICT environment in order to assist the municipality in carrying out its service delivery mandate. One of the primary benefits of having an ICT strategy is that it helps align ICT with the Municipal's business goals. Without a strategy, IT initiatives may be pursued in isolation, without regarding to how they fit into the broader Municipal's goals.

2.11.20. Communication

The Fetakgomo Tubatse Local Municipality (FTLM) has developed its communication strategy and is reviewed on annual basis. There are several means of communications used e.g. print media, electronic media and social media. The municipality also uses its website for communication purposes. Several structures such as Ward Councillors, Ward committees, Community Development workers and Traditional are also used as vehicles for communication and dissemination of information. The Municipality communicates its planning processes and the implementation of both the IDP and Budget using the media for both internal and external stakeholders.

The following channels are also used for internal communication and dissemination of information, namely:

- Notices
- WhatsApp group pages
- Facebook pages
- Emails

2.12. KPA SYNTHESIS:

KEY PERFOMANCE AREAS	PROGRAMME AREAS	KEY CHALLENGES	CAUSE	SOLUTION
Spatial	Spatial Planning	Scattered spatial	- Lack of inclusive planning	- Rural and Urban
Rationale		patterns – Not	(e.g. rural integration, lack of	Development Strategy (will
		compacted	focus on neglected areas,	have a stakeholder
		development	affordable housing): Historic	engagement strategy -
			legacy of exclusive planning.	particularly traditional
			- Terrain (very mountainous).	authorities).
			- Lack of focus on the entirety	- Spatial planning approach
			of the municipality (many	needs to be specifically for
			areas neglected).	urban and rural.
			- *Lack of full implementation	- Develop the relationship
			of the wall-to-wall land use	between technical services,
			scheme (especially in rural	community services, and
			areas) > Resistance from	finances when doing
			chiefs, already rigid	planning (strengthening
			structures are difficult to	internal
			change.	communication/committees).
				- *Implementation of proper
				planning tools: (Approved

KEY PERFOMANCE	PROGRAMME AREAS	KEY CHALLENGES	CAUSE	SOLUTION
AREAS	AREAS	CHALLENGES		
				Precinct plans and Wall to
				Wall scheme, 2020 SDF,
				City Strategy, Precinct plans,
				Densification policies and
				urban regeneration policies).
		Incomplete spatial	- The lack of internal	Addressed by other
		picture of the	referencing within the	interventions.
		municipality and a	municipality (operating in	
		lack of a shared	silos) > Too much focus on	
		vision of the	external stakeholders and	
		municipality's	not enough on internal	
		growth path	stakeholders.	
	Human	Land Invasion in	- People want services, but	- Currently working on
	Settlements/	key nodal areas and	where is the gap in the	township establishment to
	Property	mining areas.	strategy?	address backlog (operation).
			Possibly a lack of law	- Data on migration is
			enforcement (law	needed.
			enforcement does not	- There needs to be a land
			address the core);	invasion task force (focused
				on municipal owned land as
				that is the most targeted).

KEY	PROGRAMME	KEY	CAUSE	SOLUTION
PERFOMANCE	AREAS	CHALLENGES		
AREAS				
			Lack of resources (what is	
			the lack of resources holding	
			back?	
			lack of proactiveness).	
			- Incomplete strategy (e.g.,	
			lack of restructuring zones).	
			- Is there enough data on	
			migration (GIS)?	
			- Corrupt Politics (certain	
			groups encouraging land	
			invasion, illegal	
			authorisation, clash with	
			tribal authority).	
			- TA – authorising allocation	
			of land that belongs to	
			government.	
			- Lack of Housing	
			accreditation (why did it fail	
			last time?) > COGSTA has	
			been approached and FGLM	
			is part of a forum to advise.	

KEY	PROGRAMME	KEY	CAUSE	SOLUTION
PERFOMANCE	AREAS	CHALLENGES		
AREAS				
		Lack of proper	Department exists on paper,	- Capacitation of department
		designated work on	but no one is employed in the	(especially important with the
		human settlements.	unit.	amalgamation of Spatial
				Department with LED
				Department into
				"Development Planning and
				Human Settlements".
		Inadequate		Human Settlement Strategy.
		Affordable Housing		
		Options.		
	Land Use	Illegal Land Use (of	-	- Converting the current
	Management	land within		manual land application
		Municipal		system into an electronic
		Jurisdiction).		system (Land Use and
				Buildings Application).
				- Develop and implement an
				efficient integrated by laws
				and (to accompany) a smart
				and responsive by-law
				system with efficient records

KEY PERFOMANCE AREAS	PROGRAMME AREAS	KEY CHALLENGES	CAUSE	SOLUTION
				for monitoring (ties into an anti-invasion strategy). - Integrating by-laws between planning and law enforcement (i.e., contravening a by-law carries the same weight).
	Land Administration	Large swaths of land are owned by the Traditional Authorities and State Entities and private entities. Slows down development (negotiating permissions and rights).		Develop a Land Acquisition Strategy.

KEY	PROGRAMME	KEY	CAUSE	SOLUTION
PERFOMANCE	AREAS	CHALLENGES		
AREAS				
		- Hindered operations and inefficient land use	- Lack of knowledge/data on Land Availability and	- Up to date mini-land audit on state owned land
		administration and planning.	Developable Land (lack of a unified data set across the municipality).	(availability and developability of <u>prioritised</u> land).
				- GIS related study to investigate constraints on state owned land (prioritised).
	Building Control/	Not following	Lack of Manpower (building	- Develop taskforce/law
	Property?	building regulations:	inspectors):	enforcement unit alongside
		Illegal building, lack	- Lack of continuous	taskforce for land invasion.
		of quality control,	Monitoring	
		lack of law enforcement etc.	- Inadequate law enforcement	
		Lack of filing	- Building plans archived	
		systems for building	manually, no software to	- Integrated this into the
		plans	archive building plans electronically.	overall smart monitoring
			electionically.	system (scan the existing
				documents into this system to not lose data).

KEY	PROGRAMME	KEY	CAUSE	SOLUTION
PERFOMANCE	AREAS	CHALLENGES		
AREAS				
	GIS	Lack of GIS		- Revamped GIS System:
		integration with		- Linking GIS with the billing
		other systems		system that is in progress.
				- IT has reserved a server for
				GIS backup.
				- GIS policy and standards
				are in progress.

KEY PROGRAMME KEY PERFOMANCE AREAS CHALLENGES AREAS	CAUSE SOLUTION
Development and Municipal Transformation Resource Management Management municipality Transformation Resource municipality Transformation Resource municipality - Long management recruitm - Long vacant - Salar staff more	nentation of ment processes. g history of unfunded positions ry disparity led to low

KEY PERFOMANCE AREAS	PROGRAMME AREAS	KEY CHALLENGES	CAUSE	SOLUTION
		Bloated organizational structure	-Amalgamation of the erstwhile Fetakgomo and Tubatse Local municipalities.	Embark on organizational re- engineering process
		Inadequate HR records management.	HRM & Records Management units interface lacking.	Employee records profiling Digitalization of records
		Inadequate	Limited records storage facilities	Acquisition of additional paper-based storage facilities POPIA implementation plan Centralisation of photocopying and printing machines Access control system in the records management unit Development of
		implementation of Human Resource Management	Lack of implementation plan for Human resource management related policies	implementation plan for Human resource management related
		policies Uncoordinated	Fragmented record keeping	policies. Centralization of records
		records management activities	. ragmented record recepting	Digitalization of records
		Skills mismatch	Historical appointments	Conduct skills gap analysis. Implementation of Municipal Staff Regulations

KEY PERFOMANCE AREAS	PROGRAMME AREAS	KEY CHALLENGES	CAUSE	SOLUTION
		Remuneration	Aftermath of the merger of the erstwhile Fetakgomo and Greater Tubatse Municipality Amalgamation of the two	Benchmarking initiatives with
		disparity	erstwhile municipalities Implementation of the wage curve scale as informed by job evaluation processes and task grade system.	municipalities of similar nature
	Human Resource Training and Development	Low skills base Loss of funds.	Inadequate implementation of the Work skill base (WSP) plan and inadequate budget for bursaries	Increased budget allocations Improve implementation of WSP
		(Mandatory grant) Insufficient funds for training	Unauthorised training initiatives by departments. More training demands	Centralize all training and development initiatives to HRD Mobilisation of skills development funds
	Labour relations	Non -adherence to municipal code of conduct	Non – Attendance of arranged workshops on Code of Conduct Not all employees have signed code of conduct	Implementation of the provisions of Municipal Systems Act and Employees Contracts of Employment.

KEY PERFOMANCE AREAS	PROGRAMME AREAS	KEY CHALLENGES	CAUSE	SOLUTION
		Non -adherence to municipal policies	By - passing of Corporate Services Department when concluding terms and conditions of service of Employees	Centralization of the function of conditions of service to Human Resources Management
		Limited EAP interventions		Implementation of findings from mandatory OHS audit. Continuous EAP awareness Conduct Employee Comprehensive wellness interventions
	Information Technology	Inadequate disaster preparedness and timeous responses (inadequate internal systems).	Inadequate disaster recovery and business continuity plans	Reviewal of disaster recovery and business continuity plans
		inadequate incident and problem management processes	No IT service desk (system) and a lack of proper recording of incidences	Monitor the implementation of the developed manual IT service desk. Procure ICT Service desk system
		Outdated IT equipment/assets Outdated Council Chamber Audio visual system	Aged IT equipment / assets Aged Council Chamber Audio visual system	Procurement of new IT equipment's /assets Procurement of Council Chamber Audio and Video,

KEY PERFOMANCE AREAS	PROGRAMME AREAS	KEY CHALLENGES	CAUSE	SOLUTION
				conference and translation system
	Executive and council support	Lack of support to traditional councils and Eminent persons	Lack of policy on Support to Traditional Councils and Eminent persons.	Development of Support to Traditional Councils and Eminent people policy
		Poor implementation of council schedules	Non -adherence to Rules of order and Municipal Structures Act	Adherence to approved scheduled of meetings.
	Records and Facility management	Dilapidated municipal facilities	Lack of integrated facility repairs and maintenance plan	Development of facilities repairs and maintenance plan
		Inadequate office accommodation	Poor planning Centralisation of services at Head office	Acquisition of additional office space Decentralisation of services to other municipal facilities
		Inadequate office furniture and equipments	Aged office furniture Additional office space	Acquisition of office furniture and equipment
		Inadequate air conditioning equipments	Aged air conditioning equipments	Acquisition of air conditioning equipments
		Disruption of municipal operations	Load shedding	Acquisition of alternative energy supply equipments

KEY PERFOMANCE AREAS	PROGRAMME AREAS	KEY CHALLENGES	CAUSE	SOLUTION
	Fleet management	Uncoordinated management and maintenance of municipal fleet and yellow machinery. Shortage of vehicles and plant	Aging municipal fleet and yellow machinery Fragmented authorization of vehicles Turnaround time in the repairs and maintenance of vehicles Centralisation of yellow machinery at head office Lack of reviewal of fleet management plan Inadequate interface between Technical services department and Fleet management unit	Disposal of obsolete vehicles Acquisition of new municipal fleet and yellow machinery Development of integrated repairs and maintenance Fleet and yellow machinery plan Implementation of fleet management solution system Decentralisation of yellow machinery to clusters Reviewal and implementation of fleet management plan Coordination of functions between Technical Services department and Fleet management unit Leasing of vehicles and plant with intention to own

KEY PERFOMANCE AREAS	PROGRAMME AREAS	KEY CHALLENGES	CAUSE	SOLUTION
Infrastructure Development and Basic Service Delivery	Water and Sanitation	High water backlogs.	Municipality has no mandate for water service authority and water service provider	For Municipality to attain water service authority, we need to follow Section 78 of Municipal Systems ActEstablish a task team to facilitate the acquisition of water service authority and water services provider
			Influx of people into high services strategic areas resulting in to Scattered spatial patterns.	-There must be law enforcement and bylaws.
	Energy/ Electricity	High backlog with (over 28 000 households unelectrified).	Scattered spatial patterns, Capacity constraints from Eskom and high settlement rate due to the mining activities.	Master planning, Minister intervention to Normalize all illegal connections and energize completed projects. DMRE/ESKOM intervention to build infrastructure
	Roads and Stormwater	Inadequate road network for easy mobility	Scattered spatial patterns.	Infrastructure Master planning
		No dedicated public transport lanes/laybys on main roads.	High traffic volumes	Expand the roads by adding dedicated public transport lanes.

KEY PERFOMANCE AREAS	PROGRAMME AREAS	KEY CHALLENGES	CAUSE	SOLUTION
		Surfaced roads backlog is at 68% (unpaved)	Scatted settlement	
		Rural Access roads and bridges backlogs (362 bridges backlog)	Settlements are laying on mountainous terrains.	Rural roads master planning.
			Ineffective implementations of risk management policy Lack of continuous risk assessment	Work on a pre-emptive risk mindset instead of dealing with risks after the fact.
			Ineffective implementation of business continuity management	

KEY PERFOMANCE AREAS	PROGRAMME AREAS	KEY CHALLENGES	CAUSE	SOLUTION
Local Economic Development	Economic	Scattered Investment, Poor economic diversification, and Poor social mobility. Lack of integration of development plans	 Restricted education and skills levels. Lack of data sets for investors. Lack of capacity (not economist). 	 Working on appointing to work on datasets to direct investment. datasets will elaborate on nodes and highlight areas where activities happen? Doing a drive with investors within the LM. Target mines as investors

KEY PERFOMANCE AREAS	PROGRAMME AREAS	KEY CHALLENGES	CAUSE	SOLUTION
		FTLM needing to take the lead in directing investment.		- Need to have a strategy to attract investment
		Over reliant on mining sector but poor beneficiation High unemployment levels	Lack of an investment strategy	establishment of Fetakgomo Tubatse business chamber
		Certain sectors have high GVA and disproportionately low employment e.g., mining, while others have low GVA but high employment e.g., Retail		
	Tourism	Dormant tourism sector (no night economy despite young population).	No marketing and promotion strategy (rebranding). No financial and technical support	
	Mining and industrialisation	Fragmented development agenda Limited investment impact	Municipality not leading the mining houses on overall development No alignment with mining and municipal planning	

KEY PERFOMANCE AREAS	PROGRAMME AREAS	KEY CHALLENGES	CAUSE	SOLUTION
		Poor socio- economic mobility	No communication policy between the mines and municipality Lack of coordination between government and mining houses	Development of SLP framework
			No strategy for the assessment/ approval of Social Labour Plans (No committee)	LM leadership to have a process of assessing SLPs in accordance to the needs of the LM.

KEY PERFOMANCE AREAS	PROGRAMME AREAS	KEY CHALLENGES	CAUSE
Financial Viability	Revenue	Limited revenue	Reliance on Conditional Grants
	Management	base	Inaccurate indigent information
			Government departments not paying (Historical Debts)
			Low collection
			Dissatisfaction with municipal services
			Non-payment of property rates
			Limited Sources of Revenue
	Budget	Inadequate	Budget not adequately monitored by line managers and
		implementation of	director.
		Budget and	Early warning system not effective on spending
		Management	
		Unspent conditional	Inadequate information reported on conditional grants
		grants	

KEY PERFOMANCE AREAS	PROGRAMME AREAS	KEY CHALLENGES	CAUSE
		Limited understanding of	Lack of awareness on MSCOA
		MSCOA	Bank reconciliations not timely performed
	Financial Reporting	Negative Audit outcome	Inadequate monitoring and implementation of the financial control system
			Inadequate capacity
		Compilation and timely submission of	Delayed preparation of financial reports
		accurate financial reports	Delayed submission of financial reports to stakeholders.
	Supply Chain Management	Noncompliance to SCM Policy	Inaccurate implementation and maintenance of Supply Chain Management System
			Irregularity in procurement processes
			Delayed procurement processes and Delay in payment of service providers
			Unauthorised access to SCM offices
			Consequences Management not applied
			Leakage of confidential information
			Inadequate monitoring of contract performance Report
			Non vetting (screening) of suppliers
	Expenditure	Late payment	Late submission of invoices by user department
	management	creditors Reduced creditors payment period	Incorrect invoices (e.g., VAT amounts)

KEY PERFOMANCE AREAS	PROGRAMME AREAS	KEY CHALLENGES	CAUSE
	Asset Management	Non-compliant to asset register (Generally Recognised Accounting Practice (GRAP))	Inadequate capacity and training

KEY PERFOMANCE AREAS	PROGRAMME AREAS	KEY CHALLENGES	CAUSE	SOLUTION	KPI
Good governance and public participation	Public Participation	No assessment on the effectiveness of public participation	Lack of Public participation Policy	Development of public participation Policy	% Developm ent of public participatio n Policy
		No report back to the stakeholders on issues raised	Lack of/ineffective ward committee report back to communities. Report back in the annual report (even more throughout the year). Improve awareness on the quarterly report and ensure wards go back to their communities to present.	Development of public participation policy	% Developm ent of public participatio n policy

KEY PERFOMANCE AREAS	PROGRAMME AREAS	KEY CHALLENGES	CAUSE	SOLUTION	KPI
			Ward committees not fully utilised	Development of terms of reference for Ward Committee members	% Developm ent of terms of reference for Ward Committee members
		Marginalisation of special groups	Lack of Special Programme Strategy (Elderly, youth, children, gender, People leaving with disability, moral regeneration and HIV and Aids)	Development of Special Programme Strategy	% Developm ent of Special Programm e Strategy
			Lack of special programme committees	Establishment of special programme committees	# of special programm e committee s establishe d

KEY PERFOMANCE AREAS	PROGRAMME AREAS	KEY CHALLENGES	CAUSE	SOLUTION	KPI
	Internal Audit	Negative Audit findings by Auditor General (AG)	Delay on department reporting leading to (1) Noncompliance of the Auditor General action plan and (2) Noncompliance with internal audit action plans.	Implementation of operational Clean Audit strategy	% implement ation of operationa I Clean Audit strategy
		Non response on Audit issues by management	Lack of awareness on the impacts/importance of Auditing by internal stakeholders	Conducting of Audit awareness campaigns	# of Awarenes s campaigns conducted
	Risk	Ineffective management of risks	Limited understanding of risk management processes by internal stakeholders Ineffective implementation of business continuity	Conducting of risk management awareness campaigns Implementation of business continuity management plan	# of risk managem ent awareness campaigns conducted % implement ation of
	Community Services	Environmental and Waste M	management plan	3	business continuity managem ent plan

KEY PERFOMANCE AREAS	PROGRAMME AREAS	KEY CHALLENGES	CAUSE	SOLUTION	KPI
		Illegal Dumping	insufficient waste disposal sites	Establishment of new Burgersfort landfill site	% Establish ment of new Burgersfor t landfill site
				Facilitation of new landfill sites	% Facilitation of new landfill sites
			Lack of waste transfer stations	Establishment of transfer stations	# of Establish ment of transfer stations
			Inadequate waste collection	Extension of inhouse waste collection to rural areas	# village services extended
			Delay on Gazetting of waste management by-law	Facilitation for Gazetting of Waste Management By-law	% Facilitation on Gazetting of Waste Managem ent By- laws
			Lack of Illegal Dumping, clean-up,	Development of illegal Dumping,	% developm ent of

KEY PERFOMANCE AREAS	PROGRAMME AREAS	KEY CHALLENGES	CAUSE	SOLUTION	KPI
			and eradication strategy	clean-up and eradication strategy	Illegal Dumping , clean-up and eradicatio n strategy
			Lack of recycling facility	Establishment recycling facilities	# recycling facilities establishm ent
			Insufficient waste management fleet	Procurement of waste management fleet	# of waste managem ent fleet procured
		Outdated integrated waste management strategy	Lack of review of integrated waste management strategy	Review of integrated waste management strategy	% review of integrated waste managem ent strategy
		Climate change: Lack of documentation of specific issues	Lack of climate change and adaptation strategy	Development of climate change and adaptation strategy	% Developm ent of climate change and adaptation strategy
		Air Quality: No data on air quality	Lack of Air quality monitoring plan	Development of Air quality monitoring plan	% Developm ent of Lack

KEY PERFOMANCE AREAS	PROGRAMME AREAS	KEY CHALLENGES	CAUSE	SOLUTION	KPI
					of Air quality monitoring plan
			Delay on Gazetting of Air quality by-law	Facilitation for Gazetting of Air quality by-law	% Facilitation on Gazetting of Air quality By- law
		Too many excavations and non-rehabilitations	Lack of Environmental management plan	Development of Environmental management plan	% Developm ent of Environme ntal managem ent plan
		Biodiversity: Loss of ecosystems services	Rapid Development in nodal areas Lack of awareness programmes Lack data to quantify the current biodiversity and extent of the biodiversity loss	Development of Bioregional plan	% Developm ent of Bioregiona I plan
		Parks, cemetery, crematoria Proposed Name: Parks, rec			
		Unsustainable Parks and recreational facilities	Lack of Parks and recreation strategy	Development of Parks and recreation strategy	% Developm ent of

KEY PERFOMANCE AREAS	PROGRAMME AREAS	KEY CHALLENGES	CAUSE	SOLUTION	KPI
			Insufficient yellow plant (TLB) for maintenance of Parks and cemeteries	Procurement of yellow plant for maintenance of Parks and cemeteries	Parks and recreation strategy # Yellow plant procured for maintenan ce of Parks and cemeterie
		Lack of social amenities	Lack of land for social amenities	Establishment of social amenities	# of social amenities establishe d
		Social Services Ineffective utilisation of Thusong service centres	Lack of maintenance plans	Development of Maintenance plan	% Developm ent of Maintenan ce plan
			Lack of operational plan	Development of Operational Plan	% Developm ent of Operation al Plan
			Inadequate awareness by both Internal and External stakeholders	Conduct community awareness	# of community awareness campaigns

KEY PERFOMANCE AREAS	PROGRAMME AREAS	KEY CHALLENGES	CAUSE	SOLUTION	KPI
		Disaster Management:			
		Inadequate disaster	Lack of Disaster	Development of	%
		management responses	Management	Disaster Strategy	Developm
			Strategy		ent of
			Disaster prone area		Disaster Strategy
			Lack of Disaster	Development of	%
			management centre	Disaster	Developm
				management centre	ent of
					Disaster
					managem
			Dyafrantianal	Revival Disaster	ent center % Revival
			Dysfunctional Disaster	Management	% Revivai Disaster
			Management	Committee	Managem
			Committee	Committee	ent
					Committee
		Sports, Arts and Culture:			
		Inability to participate in all	Lack of Sport, arts	Development Sport,	%
		sporting codes, arts and	and culture Strategy	arts and culture	Developm
		cultural activities		Strategy	ent of
					Sport, arts
					and
					culture
		Troffic Low enforcement and	d licensing.		Strategy
		Traffic Law enforcement and		Enforcement of	# Traffic
		Inadequate traffic law enforcement	Escalating Traffic violations	Traffic laws	# Traffic Law
		GINOICEINEIR	violations	Traffic laws	enforceme
					nt

KEY PERFOMANCE AREAS	PROGRAMME AREAS	KEY CHALLENGES	CAUSE	SOLUTION	KPI
					activities conducted
			Delay on Gazetting	Facilitation for	%
			of Traffic	Gazetting of Traffic	Facilitation
			management by-law	management by-law	on
					Gazetting
					of Traffic
					managem
		Licensing:			ent by-law
		Insufficient vehicle testing	Inaccessible vehicle	Establishment of	%
		stations	testing station	one stop traffic	Progress
		Stationic	toothing ottation	stations	on
					establishm
					ent of one
					stop traffic
					station
	Communication	Outdated Communication	Communication	Alignment of	%
		strategy	strategy not aligned	Communication	Alignment
			to organisational	Strategy to	of Communic
			processes	organisational processes	ation
				processes	Strategy to
					organisati
					onal
					processes
		Slow turnaround time in	Lack of Customer	Establishment of	%
		resolving service delivery	care centre	Customer care	Establish
		issues		centre	ment of
					Customer
					care
					centre

KEY PERFOMANCE AREAS	PROGRAMME AREAS	KEY CHALLENGES	CAUSE	SOLUTION	KPI
	Legal Services	High number of litigations	Lack of Legal Management Strategy	Development of Legal Management Strategy	% Developm ent of Legal Managem ent Strategy
			Poor Contract management	Establishment of Contract Management System	% Establish ment of Contract Managem ent System
		Performance of incompatible functions	Lack of Delegation of Powers	Development of Delegation of Powers	% Developm ent of Delegation of Powers
		Inadequate powers and functions	Delayed provision of services	Acquisition of powers and functions	% Acquisition of powers and functions
		Noncompliance to laws and regulations	Non-Compliant environment	Implementation of Compliance Framework	% Implement ation to Complianc e Framewor k

2.13.COMMUNITY NEED ANALYSIS

The Municipal Systems Act No.32 of 2000 stipulates that the local community following from public participatory engagements of Fetakgomo Tubatse Local Municipality (FTLM) with communities and stakeholders' issues repeatedly surfaced as overarching needs of the community and thus are recognised as ward priority in this IDP/Budget.

The municipality applied the ward-based planning approach to allow ward committees, community development workers and ward councillors to deliberate on issues affecting their respective wards. Furthermore, this approach was implemented to include the local community in decision-making, planning and generally allowing them to play an active part in their own development. This process culminated into the Regional Integrated Development Plans where the municipality was divided into regions that are made of homogeneous wards. This process culminated into six (6) regions, namely:

Ohrigstad Region: The Agriculture and Tourism hub

Burgersfort Region: Economic hubSteelpoort Region: Industrial hubApel region: Innovation hub

- Atok Region: Platinum hub

- Praktiseer Region: Light industrial hub

The table below shows the community workshops that were held in the different regions:

CLUSTER	WARDS	DATES	3	VENUE
Orighstad	01, 24, 26	7 A	August	Leboeng Community Hall
		2023		
Praktiseer	04, 05,16, 22, 30, 23	8 <i>A</i>	August	Burgersfort Council chamber
		2023		
Steelpoort	02, 06, 27, 28, 29, 31	10 A	August	Masha Disability Centre
		2023		
Atok	09, 10, 14, 15, 17, 32, 33,	14 <i>A</i>	August	Seokodibeng community hall
	34	2023		
Apel	03, 35,36,37,38,39	16 <i>A</i>	August	Apel Council Chamber
		2023		
Praktiseer (2)	07, 08, 11, 12, 19	17 <i>A</i>	August	Sekiti Community Hall
		2023		

The following table is the synthesis of issues raised in the regional workshops.

Water	Roads	Sanitation	Electricity	Health	Housing
KE HLOBA BOROKO	Complete "Bermuda" roads	Need to install more VIPs in extensions	New connections	Operations of existing clinics to be 24hrs	Allocation of RDP
Infrastructure not in good condition	Build roads that link villages	Maintain and drain the existing VIPs	Speed up the post connections	Mobile clinics	Geotechnical investigations
				Resuscitate home based care	
	Build roads that gives access to social facilities	Maintain the sewer treatment works	Provide Public lighting to curb crime	Mobile clinics visitation times to be communicated	

These issues were discussed with the following forums:

- Ward councillors and Political parties' whips
- Senior management team
- IDP rep forum

The following stakeholders participated in the public participation processes conducted during the month of April 2024 by the municipality:

- Councillors
- Ward committees
- Community Development Workers
- Tribal Authorities (Magoshi)
- Business
- IDP rep-forum stakeholders
- People living with Disability

The ward priorities list was submitted by ward councillors on the 31^{st of} July 2023, in preparation to the development of Regional Integrated Development Plans workshops. The management held IDP-Technical committee session at the ranch from $03^{rd} - 04^{th}$ August 2023 for the main purpose was for the alignment of the strategic plans developed by all internal departments with the development of the status quo of the 2024/25 IDP. The IDP committee consists of senior management and broader management, and it is

chaired by the Municipal Manager. In terms of the Standard Chart of Accountant Specific to Local government (mSCOA Version 6. 5) of the regional segments allows the local municipality to develop regional plans to fastrack service delivery therefore below is the scheduled of workshop undertaken in preparation of the RIDP:

The Regional workshops were cluster as follows:

CLUSTER	WARDS	DATES	VENUE
Orighstad	01, 24, 26	7 August 2023	Leboeng Community Hall
Praktiseer	04, 05,16, 22, 30, 23	8 August 2023	Burgersfort Council
			chamber
Steelpoort	02, 06, 27, 28, 29, 31	10 August 2023	Masha Disability Centre
Atok	09, 10, 14, 15, 17, 32, 33,	14 August 2023	Seokodibeng community
	34		hall
Burgersfort	13,18,20,21,25	15 August 2023	Burgersfort Council
			Chamber
Apel	03, 35,36,37,38,39	16 August 2023	Apel Council Chamber
Praktiseer	07, 08, 11, 12, 19	17 August 2023	Sekiti Community Hall
(2)			

On the 09th -10th of November 2023 the IDP unit with the support of the Anglo-American Municipal Capability Partnership Programme (MCPP) held councilors' capability workshop and Regional Integrated Development Plans (RIDP) and summary of City Development Strategy (CDS) vision 2043 presented to all councillors including all the Chief Whips. The ward-based planning IDP desktop status quo analysis is an ongoing process whereby the municipality continuously retrieves information from various sources and integrates such information in the document. This process is conducted by the IDP unit mostly assisted by stakeholders such as COGHSTA and the Sekhukhune District Municipality.

On the 05th of December 2023, IDP REP Forum session was conducted whereby EXCO members together with management ward councilors; Community Development Workers, and Ward committee members attended and other stakeholders. Purpose for this session was to allow stakeholders to confirm the information contained in the 2024/2025 status quo analysis report and summary of RIDP and City Development Strategy vision 2043 (CDS).

Extensive public participation processes were conducted for the Draft 2024 / 2025 IDP/Budget documents. The municipality dedicated 11 – 25 April 2024 for public participation programs. The IDP/Budget public participation report is generated and comments from stakeholders is attached to IDP document for noting as annexure.

The following sessions were undertaken for community consultation:

Please find the proposed Regions/ Cluster/ Dates/ Venues and Time for the 2024 2025

Draft Public Participation as follows:

Target Cluster (Group)	Date	Venue	Time
Magoshi Meeting	11 April 2024	Thaba Moshate Resort	11:00am
2. ALL Cllrs /CDWS/ Representative of Ward Committee	12 April 2024	Council Chamber Burgersfort	11:00am
3. Ohrigstad Region/Cluster	15 April 2024	Leboeng Community Hall	11:00am
Apel Region/ Cluster Joint with SDM	18 April 2024	Pelangwe Communuty Hall	11:00am
5. Steelport region/ Cluster	19 April 2024	Malekane tribal office	11:00 am
6. Atok Region/ Cluster	22 April 2024	Ga-Manyaka Community Hall	11:00am

7. Praaktiseer Region / Cluster	25 April 2024	Batubatse School	Primary	11:00am
8. Burgersfort Region	25 April 2024	Burgersfort Chamber	Council	11:00am

On the 07th -10th of May 2024 the IDP /Budget session was held at The Ranch hotel, main purpose was to align the public comments to the final draft of 2024/25 IDP and Budget. The final draft IDP and Budget served before audit committee on the 20th May 2024 to play oversight and advise before the document is presented to council for approval and adoption.

2024/2025 ward priorities WARD SERVICE DELIVERY PRIORITIES

WARD NO	PRIORITIES	VILLAGES				
01	Water	Maepa Need reservoir and water pipes extensions to Ramakgae section				
		Maintenance of Ohrigstad Reservoir and old infrastructure				
		Need boreholes and pipes at Pureplaas				
		Mokutung no underground water community can benefit from the neighboring farms				
		Mapareng need addition boreholes with pipes extension and connect to Moshate				
		Malaeneng need electrification of the borehole with pipes extensions				
		New stands need additional boreholes with pipe extensions and				
		maintenance of the steel reservoir				
		Ga-Mabelane need additional borehole to cater the whole sections				
		Makgalane need additional borehole with pipe extensions				
		Makopung need additional borehole with pipe extensions and				
		removal of the trapped steel pipes inside the borehole				
		Need water at Mapareng Maxemong section				
	Access roads	Paving at Maepa,Ohrigstad x3 internal				
		streets,Mokutung,Mapareng,Malaeneng,New Stands,Ga				
		Mabelane, Makgalane and Mokutung				
		5km tar / paving road D4160 from R36 to Makgalane				
		Need access bridge at mapareng next to R36				

WARD	PRIORITIES	VILLAGES
NO		
		Paving of Mapareng access road
	Bridges	Access bridges next to Mokutung Primary
		Mapareng after R36 road
		Need access bridge Makgalane next to Makgalane primary and
		Makopung cemetery
	Sanitation	Need an allocation of 250 VIP Toilets at Maepa, Mokutung,
		Mapareng, Malaeneng, New Stands, Ga-Mabelane, Makgalane and
		Makopung
	Electricity	About 450 household without electricity, Need post connections
	Network	Makopung no network
	Tower	Maepa no Vodacom tower
	Schools	Need a secondary school at Maepa
		Mareologe primary at Ga-Mabelane need renovations.
		Mokutung Primary also need renovations
	Cemeteries	Fencing of Mokutung cemeteries
		Need fencing and toilets at Maepa cemetery
		Fencing of Makgalane Cemetery
	RDP Houses	Need RDP Houses at Mapareng ,Makgalane
	Employment	Need EPWP /CWP at Mapareng
02	Water	Mahlakwena, Malaeneng, Tukakgomo
		Garagopola, Molawetsi, Mapodile, Legabeng, Shushumela, Mshengo
		ville,Dingi Ndoda
	Roads	Mahlakwena, Malaeneng, Tukakgomo
		Garagopola, Molawetsi, Mapodile, Legabeng, Shushumela, Mshengo
		ville,Dingi Ndoda
	Electricity	Mahlakwena, Malaeneng, Tukakgomo
		Garagopola, Molawetsi, Mapodile, Legabeng, Shushumela, Mshengo
		ville,Dingi Ndoda
	RDP Houses	Mahlakwena, Malaeneng, Tukakgomo
		Garagopola, Molawetsi, Mapodile, Legabeng, Shushumela, Mshengo
		ville,Dingi Ndoda
	VIP Toilets	Mahlakwena,Malaeneng,Tukakgomo
		Garagopola, Molawetsi, Mapodile, Legabeng, Shushumela, Mshengo
		ville,Dingi Ndoda
	School	Mahlakwena,Malaeneng,Tukakgomo
		GaragopolaMolawetsi,Mapodile,Legabeng,Shushumela,Mshengo
		ville,Dingi Ndoda
	Mobile Clinic	Mahlakwena,Malaeneng,Tukakgomo

WARD	PRIORITIES	VILLAGES
NO		
		Garagopola, Molawetsi, Mapodile, Legabeng, Shushumela, Mshengo
		ville,Dingi Ndoda
	School	Mahlakwena,Malaeneng,Tukakgom
	Transport	Garagopola, Molawetsi, Mapodile, Legabeng, Shushumela, Mshengo
		ville,Dingi Ndoda
	Storm water	Mahlakwena, Malaeneng, Tukakgomo
	control	Garagopola,Molawetsi,Mapodile,Legabeng,Shushumela,Mshengo ville,Dingi Ndoda
	Access Bridge	Need 4x access bridges
		Mahlakwena, Malaeneng, Tukakgomo
		Garagopola,Molawetsi,Mapodile,Legabeng,Shushumela,Mshengo ville,Dingi Ndoda
03	High Mast	Maebe, Makola, Leshwaneng, Maroteng Tsate, Tswereng
	Lights not	
	working	
	New High	2* Maebe, 2* Matebeleng,3* Malekaskraal. 2* Rite. 2* Sekateng
	masts needed	
	in the ward	
	Internal .	Community hall to Mohlaletse Taxi rank.
	access roads	Completion and corrections of Tebeila to Mohlaletse internal road
	Pavements/tir	Maebe Primary School
	ed roads	Mohlaletse High School
		Maebe Cemetery
		Matji Pay point.
		Mohlaletse Community Hall
	Bridges	D4206 (Bridge to Maroteng)
	-	(D4206) Bridge from D4190 to Maroteng
		Matebeleng to Ga Phasha
		Rite Ga-Maile Shop
		Mogohlwaneng Bridge
		Mmakopa bridge
		Phukubjane Bridge
	D Roads	Completion of (D4204) Lerajane to Tswereng Pemuda road.
	Need for	Maebe Mountain
	Storm water	

WARD	PRIORITIES	VILLAGES
NO		
	Broken gate, fence the hall windows	Mohlaletse Community hall, Mohlaletse thusong centre
	Sports complex	Ward 03
	Cemeteries	Mmakopa, Tswereng, Thete, Matji and Ga-Phasha, Matebeleng
	RDP houses	Ward 03
04	Electricity	-Legabeng Section] -Matxianeng Section
	Road	-Legabeng Section,-Matxianeng Section,-Madithongwane,- Malaineng Section
	Apolo Lights	-Legabeng Section,-Matxianeng Section,-Madithongwane
	RDP	-Legabeng Section,-Matxianeng Section,-Malaineng Sections
	Access Bridges	-Matxianeng Section
	Storm Water	-Matxianeng Section
	Water	-Madithongwane
	Clinic	-Malaineng Sections
	Community Hall	-Malaineng Sections
05	Pavement-	-London,Stasie,Lepakeng,Mandela
	main street from London via Nthame Primary school to Mandela and Crosson	crossing,Madiseng,Pomping,Morewane
	Access	-Between London sethokgeng and Mosebu
	bridges	-Mandela Lepakeng -Makgemeng
	Storm water drainage	- London,Stasie,Lepakeng Mandela 1,2,Lepakeng

WARD	PRIORITIES	VILLAGES
NO		
	Apollo lights	-Mandela 1,2,-Lepakeng,Stasie,London,Madiseng,Morewane and Sedibaneng
	RDP Houses	-Mandela 1,2,Stasie,Lepakeng,Sedibaneng,London,Madiseng,Thabaneng and Morewane
	Fencing of Cementry	-London,Sethokgeng,Stasie,Sedibaneng
	Electrification	-Sedibaneng,Morewane,London Sethokgeng,Madiseng Sethokgeng
06	Water	Ga-Phasha and Mampuru
	Electricity	Ga-Phasha and Mampuru Newstands connection
	RDP Houses	Ga-Phasha and Mampuru
	Sanitation	VIP Toilets Ga-Phasha and Mampuru
	Access Bridges	Ga-Phasha and Mampuru
	High Mast Lights	Ga-Phasha and Mampuru
	Library	Ga-Phasha and Mampuru
	Paving of cemeteries	Ga-Phasha 1 and Mampuru 3
	Grading of sports ground	Ga-Phasha 8 and Mampuru 9
	Regravelling of Internal street	Ga-Phasha and Mampuru
07	Water	Mooihoek need maintenance and extensions
		Frans, Gowe,Legonong,Kampeng,Boitumelo and Holong need connection Tsidintsi no infrastructure
		Mashibishane no infrastructure and electrification of borehole
	Housing	Mashibishane 26,Tsidintsi 35,Mooihoek 95,Kampeng 30,Hollong 40 Gowe 28,Frans 53,Legononong 24,Mogoleng 10,Boitumelo 10
	Roads	All sections need regravelling of roads and tar roads
	Electricity	Mooihoek need 560 house to house connection
	Sports Centre	Mooihoek and Frans section need sports centre
	Library	Needed at Frans
08	Paved Road	-Madikane to Frazer Dam

WARD	PRIORITIES	VILLAGES
NO		
	Apolo Lights	-Madikane,Legabeng,Seuwe,Tsokung,Makhwae,Modimolle,Kalane -Magabaneng,Nyakela,Mashibiring Makete,Manjekane
	RDP	-Madikane,Legabeng,Seuwe,Tsokung,Makhwae,Modimolle,Kalane -Magabaneng,Nyakela,Mashibiring Makete,Manjekane
	Regravilling	-Seuwe to Tsokung
	Electrification of boreholes	-Tsokung and Dipatsi
	Water Storage	-Diphale and Makete
	Electrification	-Mashibiring Road community next to Matjageng Clinic -Mmotong, Ditianeng, Modimolle
	Access Bridge	- Tsokung to Seuwe,Molapa Phiri,Manjekane,Modimolle and Magabaneng
09	Roads	Phase 2 of Tar/Pavement road from Ga-Phala to Sehweting, Modubeng Extension of Tar Road from end of the Tar Malokela via Maakubu to Mabotsha(Morulaneng) Tar road/Pavement from R37 Thokwane Cross via Shakung to Sehunyane Re-graveling of internal road in Modubeng Village, Ga-Phala village, Malokela village, Sehunyane village, Shakung village(Ga-Letolwane),Thokwane village Pavement/Tar for internal roads to Meshate for all villages
	Fencing	Fencing for all cemeteries in the wards as there is no one fenced Fencing of all Sporting grounds Fencing of Agricultural farms in the wards Fencing of all building of old ages and home base care facilities in the ward 09
	Community Halls	Community Halls in Modubeng Village, Ga-Phala village, Malokela village, Sehunyane village, Shakung village, Thokwane Village

WARD	PRIORITIES	VILLAGES
NO		
	RDP Houses	Modubeng village(Sehweting, Makgwahla and Senyatho) Ga-Phala village(Semaneng, Molalaneng, Mafokubje and Matshelapata) Malokela village(Ga-Mampa, Molapong, Phukubjeng, Sekwakwaile and Matshelapata) Sehunyane village(Ka morago Ga-Thaba, Super castle and new stands) Shakung village(Ga-Letolwane Thokwane village
	Health and welfare needs	Mobile clinic to all villages to service old age and other sick people Shelter for patients at Mmutlane clinic Mmutlane clinic be in operation 27 hours 7 day a week
	Electricity	Modubeng Extension and new houses Ga-Phasha Matshelapata Malokela Matshelapata and new houses Sehunyane extension and new houses Thokwane new stand and new houses Shakung new houses extension
	Apollo lights	Energizing of Apollo at Modubeng next to Mmakanaga café, Re- Energizing of Apollo at Ga-Motloulela cross next to Mmutlane clinic Apollo lights requested Modubeng Moshate, Ga-Phala, Sehweting, Malokela end of tar road, Malokela Moshate ka Molapong village, Ga-Mampa village, Thokwane cross to Shakung and Thokwane Moshate, Shakung main cross to Sekopung and to Sehunyane, Sehunyane next to Mabu primary school and Sehunyane ka Morago Ga-Thaba Moshate
	VIP Toilets	Modubeng village(Sehweting, Makgwahla and Senyatho) Ga-Phala village(Semaneng, Molalaneng, Mafokubje and Matshelapata) Malokela village(Ga-Mampa, Molapong, Phukubjeng, Sekwakwaile and Matshelapata) Sehunyane village(Ka morago Ga-Thaba, Super castle and new stands) Shakung village(Ga-Letolwane Thokwane village
	Water	Phase 2 Malokela(all villages affected)and Ga-Phala(all villages affected) Malokela part of and Malokela Matshelapata, Ga- Mampa and Molapong

WARD	PRIORITIES	VILLAGES
NO		
		Ga-Phala part of and Ga-Phala Matshelapata Modubeng all village including extension Sehunyane all villages including extension Sehweting all villages including extension Thokwane part of it Shakung all village
	Libraries	Modubeng village(Sehweting, Makgwahla and Senyatho) Ga-Phala village(Semaneng, Molalaneng, Mafokubje and Matshelapata) Malokela village(Ga-Mampa, Molapong, Phukubjeng, Sekwakwaile and Matshelapata) Sehunyane village(Ka morago Ga-Thaba, Super castle and new stands) Shakung village(Ga-Letolwane Thokwane village
	Sport and Recreation facilities	Building of state of art sport facilities including indoors sport activities in the ward Ga-Phala and Modubeng Re-grading/graveling for all sport field in all villages Recretional park at Modubeng Village, Ga-Phala village, Malokela village, Sehunyane village, Shakung village, Thokwane Village
	EPWP	From Ga-Phala to Modubeng road is too bushy From Magobadung to Malokela Ga-Mampa Thokwane via Shakung to Sehunyane ka Morago Ga-Thaba
	Bursaries internship and skills development	All matriculated in Modubeng Village, Ga-Phala village, Malokela village, Sehunyane village, Shakung village, Thokwane Village to be assisted
10	Access bridge	Mongatana Marapong section Dithabaneng access bridge Tjate need 2 access bridges at Makete Makgopa access bridge Madifahlane need 2 access bridges
	Electricity	Electrification of all sections in the whole ward
	Roads	Regravelling of all internal roads
11	Network Towe Roads	Need Network towers Garagopola Mathuleng street need regravelling and paving of 3 km
		access road Morokadieta completion of the access road Phogole access road to Moshate need regravelling and paving

WARD	PRIORITIES	VILLAGES
NO		
		Mooihoek 01 need regravelling and paving at King Princess
	Electricity	Garagopola Sekutlong Ga Molapo 100 households need electricity
		extensions
		Morokadieta need electricity
		Phogole need electricity at new stands
	Bridges	Maroga-Maputle need a bridge
		Mooihoek 01 Difataneng to Sehlaku need bridge
	Skip Bins	At Legabeng Marooga Cross
		At Garagopola Nonyana cross and Javels Taven
		At Maroga-Phalatseng Molopeng and Chotas next to Moshate
		At Moeng busy corner
12	Water	Need boreholes at Mamphahlane, Hwashi
		(Difagate),Swale,Komana,Mpuru
		Sekiti,Mahubane,Sehlaku,Molongwane &Balotsaneng
	Reservoirs	Pelaneng (1)Mogoleng (1)Motayane (1)Upgrade recent reservoir
		Komana (1)Taleng Hill (1)Motomelane (1)Upgrade old reservoir
		Phokathaba (1)Balotsaneng Hill (1)
		, , , , , , , , , , , , , , , , , , ,
	Sanitation	Vip Toilets needed as follows:
		Mamphahlane – 1200
		Hwashi – 200
		Swale - 600
		Komana - 20
		Motomelane – 500
		Mpuru – 600 (Taleng, Mabilu & Makhwaye)
		Sekiti – 400
		Mahubane – 1200 (Crossing and Middelburg)
		Sehlaku – 500
		Molongwane & Balotsaneng – 800
	Bridges	Mamphahlane Village
		Mowa access bridge (joining mamphahlane and sehlaku village)
		Mamphahlane Crech access bridge (joining Mamphahlane sports
		ground)
		Mokgase access bridge (joining Mamphahlane sport ground and
		Moripane ZCC church main road)
		Swale Village
		Makwakwa access bridge (joining Setlopong primary / Sun City and
		Swale Village)
		oware vinage)

WARD	PRIORITIES	VILLAGES
NO		
		Downstairs access bridge (joining Mohlala Tuck Shop, Motomelane (Ratau Primary School) and Phutinare Secondary School) Bohlankana access bridge (joining swale sports ground and Phutinare Secondary School) Komana Village Putimogolodi / Maleswielane, Motse / Mategeng access bridges (joining Phutimogolodi Secondary School, Makobote Primary School
		and Pitsaneng) Hwashi (Difagate)
		Mpitikwane access bridge (joining Mamphahlane and Hwashi Village)
		Mabudubutswane access bridge (joining Hwashi and Mamphahlane Village) Balotsaneng
		Maletle access bridge joining Sehlaku 1 graveyard Lepakeng access bridge (joining Sehkaku 2 / Banareng graveyard) Sehlaku Village
		Leopeladitshipa access bridge need upgrading joining Mahubane Village
	Roads and Storm water	Mamphahlane Village Baroka Ba Mamphahlane via Mamphahlane Crech, Makabing to Sehlaku and Balotsaneng
		Hlalamething / Leporoganeng to Mamphahlane sports ground connecting Mamphahlane crech and the road from Mamphahlane sports ground to Muripane joining Maandagshoek mainroad.
		Mampahahlane apostolic church to Ratau bottle store and Mahlakeng tavern; Monyakeng passing Mogoleng to Ragane and Skotipola connecting
		Nkosi and Mokoena. Monyakeng to Manopeng connecting Setlopong st. engenas ZCC Moruti to Legohlong joining Jordan at Sun City Mogiba / Leshaba to Maelane and Malepe
		Hwashi Village Acces road from Mabuza to gaMamphahlane Access road from Modikwa plant to Makgapeng connecting
		Balotsaneng. Swale Village Access road from

WARD	PRIORITIES	VILLAGES
NO		
		Suncity to Mashishi shop, Sekutu,Lekgwareng, Bohlankana, Down stairs passing Mohlala Tuckshop connecting Mpuru
		Komana Village Construction of new road from Mpuru (Ratauw) via Mohlake, Seolomathebo to Komana and Pitsaneng. Access road Mailamapitsane (Mokadi), Seolomathebo to Komana and Pitsaneng
		Mpuru Village Access road from Taleng to Mabilo and Makhwaye Internal road from Tlapa la Modikologo to Madingwane Tuckshop The road from Pita/Taleng sport ground to Mabilo cemetry. Sekiti Village The road to Sekiti Cemeteries and Kgwapa/Score to Khutwaneng. Sekiti Community hall to Molaka primary. The road from Mokwena to Mawela and New Stand Mahubane Village D4167 Crossing circle to Sebopela, Nonyana to Modutubyane joining main road at Leope La Ditshipa. Access road to Mahubane new stand.
		Sehlaku Village Internal road from Mootlweng to Phokathaba and from Sehlaku bus stop to Phokathaba 2. Access road from Sehlaku Cemeteries to Mamphahlane and Balotsaneng.
		Balotsaneng Village D4l67 Mankgaganyane to Molopeng, Letsopeng, Musurukusu and Madibanyaneng Molopeng to Banareng cemetery (Sehlaku 2) connecting St. Engenas ZCC and Maandagshoek sport field Selahle to Maletle connecting Sehlaku 1 cemetry D4167 Madigage butchery to old Mologwane sport ground connecting Makola shop and Mankgaganyane
	RDP Houses	RDP Houses needed for 2024/25 Mamphahlane 130,Hwashi 60, Swale 90,Komana 46,Mpuru 90, Sekiti 50, Mahubane 60, Sehlaku 42 Balotsaneng 20, Molongwane 20

WARD	PRIORITIES	VILLAGES
NO		7,33,630
	Halls	DP Houses needed for 2025/26 Mamphahlane 70,Hwashi 30, Swale 90,Komana 23,Mpuru 590, Sekiti 30, Mahubane 30, Sehlaku 42, Balotsaneng 16, Molongwane 16 RDP Houses needed for 2025/26 Mamphahlane 65,Hwashi 30, Swale 45, Komana 23, Mpuru 45, Sekiti 25, Mahubane 30, Balotsaneng 15, Molongwane 15 Need community halls at
	Traile	Mamphahlane,Hwashi,Swale,Komana,Mpuru,Sehlaku,Balotsaneng
	Cemeteries	Need fencing and toilets at Sehlaku 1and 2 ,Mamphahlane,Mabilo and Swale graveyards
	Electricity	Post connection, and or pole strengthening 30 Mamphahlane,36 Hwashi 25 Swale,30 Mpuru,34 Sekiti,30 Mahubane,45 Balotsaneng. Free Basic Electricity 250 Mamphahlane, 100 Hwashi, 100 Swale, 50 Komana, 250 Motomelane, 300 Mpuru/Mabilu/Makhwaye, 100 Sekiti, 100 Mahubane, 150 Sehlaku, 50 Molongwane, 150 Balotsaneng.
	High Mast Lights	Maphahlane Village Suncity, Manopeng / Lebenkeleng, Makabing, Sekotiphola. Swale Village Mashishi, Juniour sport field, Setentsheng/Palace, Phutinare, Separakong Mpuru Village Moshate, Modukologo, Taleng sport field, Mabilu/Thankeng Sekiti Village Khutwaneng, Kgwapa, Sekiti community hall, Maraganeng Mahubane Village Phokathaba/Maahlo, Mahubane bus stop, Mahubane sport field. Sehlaku Village
		Khulong tarven / Maahlo coalyard Balotsaneng Village Molopeng/Lepakeng, Selahle/Madibanyaneng, Balotsaneng sport field, Musurukusu, Old Molongwane sport ground

WARD	PRIORITIES	VILLAGES
NO		
	Schools	Grading and re-gravelling of all sport fields; Ratau Primary school, Setlopong Primary School, Molaka Primary School, Moruladilepe Primary school, Phutinare Senior and Secondary School, Morole High school. Grading and re-gravelling of sports grounds in all villages as follows: Mamphahlane, Hwashi, Swale, Mpuru, Komana, Sekiti, Crossong, Mahubane, Sehlaku and Balotsaneng
		School that needs rebuilding or new construction Setlopong Primary School
		Ratau Primary school
		Phutinare Sen Secondary School
		Marole High School
		Schools need extension of blocks / upgrading
		Molaka Primary school
		Moruladilepe Primary School
	Network	No SABC TV, Radio,MTN,Cell C,Telkom and Vodacom telecommunication Need a network tower at Ga-Mamphahlane to cover
	Health	Hange of HC Boshoff Health Centre into hospital
	Health	Need a mobile clinic at Hwashi and Komana
13	High Mast	Need 1 At Ramaube section
	Lights	Need 3 at Ext 2,3and 4
		1x High mast light at the intersection of roads D2537 and D4550
	Storm water control	Storm water control at Ramaube
	Skip bins	Next to Itirele Primary School
		Next to Blue Moon tarven
		Ext 3 next to Marebane Tuckshop
	Access	Access bridge on the road to Leolo Technical High School
	bridges	Access bridge next to Big Palace tarven
14	Electricity	Electrification at Magobading for 600 household
		Post connections at all villages extensions
	Roads	Regravelling of roads
		Tarring of Moshira Access road
	Water	Water at all villages
	Bridges	Need (3) access bridges

WARD	PRIORITIES	VILLAGES
NO		
		Need access bridges at Magobading
	Refuse	Need skip bins at Magobading and Seokodibeng
	Removal	
	RDP	Need RDP to all villages
	EPWP	Need EPWP for the whole ward
	High mast	At Magobading
	Lights	
	Sports	Need recreational facilities at Magobading sports ground
15	Water	Ditoebeleng, Masete, Mphogo, Shakung, Kgoete and Mashishi
	challenges	
	Access Road	Morapaneng from Pitsi courner to Ga-Napea
		Thokwane to Shakung, Ditwebeleng
	Access bridge	Morapaneng
		Shakung
	Sanitation VIP	Morapaneng 400
	Toilet	Shakung 800
		Kgoete Malaeneng 200
		Kgoete and Mphogo 800
		Ditoebaneng 1000
	Schools	Moroke and Makofane need additional block
	Cemeteries	Fencing of Ditoebeleng cemeteries and toilet
	-	N LEDWD (OMD LED)
	Employment	Need EPWP/CWP at Ditoebeleng and Molapaneng
		Masete and Mphogo
	RDP House	Molapaneng 400, Ditwebeleng 600, Masete and Mphogo
	RDP House	Molapaneng 400,Ditwebeleng 600,Masete and Mphogo 400,Shakung 700,Kgoete 250
	De Creveline	
	Re-Graveling	Morapaneng, Thokwane to Shakung
	Roads internal	Masete, Ditoebeleng
	Paved road	Ditoebeleng via Morapaneng
	Electricity	All villages
	Mobile clinic	Morapaneng
	Analla Balata	Kgoete
	Apollo lights	Masete via Shakung
	Community	Morapaneng, Ditoebeleng
	hall	

WARD	PRIORITIES	VILLAGES
NO		
16	Access bridges	Small access bridge at Ga-Mokgotho,Ga- Motshana,Lefahla,Moraba,Maretlwaneng,Penge Access bridge to Newtown and between Newtown to Penge Hospital
	Fencing of cemeteries	Ga-Mokgotho
	Learnership and Internship	Ga-Mokgotho,Ga-Mamogolo
	Sports Ground	Grading and regravelling of sports ground Ga-Mokgotho,Ga-Malepe,Ga-Motshana,Lefahla,Ga-Moraba, Need sports ground Ga-Mokgotho,Lefahla,
	RDP	Ga-Mokgotho 100,Maretlwaneng 65, Mamogogolo 126, Lefahla 35 Ga-Malepe,Penge,Kgopaneng,Maakubu,Ga-Motshana,Moraba,
	Water	Purification and monitoring of water at Ga-Mokgotho Water crisis at Penge Centre A and B and Gaishe sections Kgopaneng, Maakubu, Moraba,
	Roads	Regravelling, grading of internal road Ga-mokgotho,Ga-Malepe,Maakubu,Kgopaneng,Moraba, Maretlwaneng, Regravelling road from the bridge to Moshate Lefahla Access road from 4(four) way to Stadium Penge Access road from Police Station to Hospital Penge Need 2 small access bridge to Lekgwareng sections Tarring of roads at Kgopaneng
	Electricity	Need 165 post connections Ga-Mokgotho,75 connections Maretlwaneng, Ga-Malepe, Moraba, 15 household without electricity Lefahla
	Sanitation	350 Ga-Mokgotho,Ga-mamogolo 160 toilets, Ga-Malepe,Maakubu, Kgopaneng, Ga-Motshana, Moraba,
	High Mast Lights	Need high Mast Lights Maakubu, Motshana, Moraba and Ga- Mamogolo Energizing of Kgopaneng,Maretlwaneng high mast lights
	Network	No network at Ga-Motshana,Ga-Moraba,Maretlwaneng,Ga-Mamogolo
17	Road	Need access road R37 to Moshate, Hlololo and Ditholo need regravelling
	Electricity	Hlololo and Ditholo Ga-Maapea Diphukubjeng Mokgare Maapero Ga-Mphethi No. 05 section and Angola Mahlokwane
	Bridges	Naume to Ntoshang Ga-mahlokwane

WARD	PRIORITIES	VILLAGES
NO		
		Diphukubjeng Monokwaneng -Ga-Mphethi between mamogege and
		Rasupi next to makofane Café
	Water	Diphukubjeng Ga-Mphethi
		Hlolo and Ditholo Ga-maapea
		Leshwaneng and Maatadi Ditxhosaneng Ga-Manyaka
		Dikwateng Ga-Selala
		No.05 section Mahlokwane Natlela
	Community halls	Selala, Mahlokwane, Maapea
	Network	Mpheti,Mahlokwane,Maapea
	RDP Houses	Mahlokwane 200 units,
		Maapea 200 units
		Manyaka 200units
		Selala 200 units
		Mpheti 200 units
	Sanitation	Mahlokwane 800 units
		Mpheti 400 units
		Maapea 400 units
		Selala units 300 units
		Manyaka 100 units
	Schools	Selala village
	Waste	Manyaka,Mahlokwane,Selala
	Removal	
	Sports	Between Mahlokwane and Selala
	Complex	
18	Roads	Tarring of road D4425 at Manoke
		Tarring or paving of Segorong internal road
		Tarring or paving of Tswelopele park internal road
		Tarring or paving of Mashamothane B1 and Zone1
		Tarring or paving of Burgersfort Ext 10
		Upgrading of internal roads Magaba Township
	Water	Water reticulation at Segorong, Tswelopele, Mashamothane B1 and
		Zone1,Burgersfort Ext 10,Magaba Township,
	High Mast	Segorong,Tswelopele,Burgersfort Ext 10,Mashamothane B1and
	Lights	Zone 1,Aapiesdooring
	Community	Need community hall at Aapiedooring
	Hall	
	Electricity	Electrification of 450 household at Mashamothane B1 and Zone 1
		Electrification of 750 household at Magaba Township

WARD	PRIORITIES	VILLAGES
NO		
	Recreational Facilities	Sport center at Manoke
	Library and Wifi	Need Library and Wifi hub at Manoke
19	High Mast Lights	At Ga-Riba due to high crime rate
	Access Road	At Ga-Komane – Ga-Riba to connect schools, clinic and main road D446 to Burgersfort town
	Electricity	Electrification of 200 households at Ga-Sekome Electrification of 300 households at Riba school Post connection at Ga-Riba(Moretele section)
	Water	Most section experienced water shortage
	RDP Houses	Backlog of RDP Houses
	Network	Poor Network link at Mohlophi and Polaseng
	Unemployme nt	High rate of unemployment
	Bridges	-Ga-Komane bridge to access schools and life in particular that connects the tarring road,D446 and clinics -Barcelona to Ga-Maroga assisting learners from point one to point B -Sehlaku to Difataneng village
20	Water	We need the transformer to be connected so that we can get water from our old infrastructure(Tubatse). We need the infrastructure to be checked if there are any leakages or burst pipes since they last worked all sections
	Roads	Santeng/Mashemong/Sofaya section tarring of road from Mahubahube clinic to Mokgabudi primary school
	Bridges	Pologong to Phukubjeng access bridge. Dithabaneng to Pologong access bridge. Pakaneng to Phelindaba access bridge. Mmiditdsi high school to Riverside gravesite.
256 Dogg	Electricity	Sofaya Naledi Section 65 Post connections needed. khalanyoni section 50 post connections needed. Legabeng section 60 Post connections needed. Pologong 60 Post connections needed. Pologong New Stands 100 need new project

WARD	PRIORITIES	VILLAGES
NO		
		Dithabaneng 100 Post connections needed.
		Dithabaneng New stands 400 need new project
		Phelindaba new stands 480 need new project
	High Mast	Riverside sports grounds.
	Lights	Santeng Tumi's tavern.
		Dithabaneng Two for joy.
		Sofaya Sebitsi Taxi stop
	Community	Community hall at Doornkop section
	Library	Doornkop Section building of a Library at Old Mahlagaume Primary
		school
	RDP	350 RDP backlog
21	Road,storm	Motlolo Tribal office to Mafolo Primary school need access bridge
	water and	Ga-Podile access bridge to Legoleng
	Access Bridge	Tarring of road Morulaneng to sekopung village
		Access bridge at Ga-Makofane (Wela O hwe) section
	Water	Motlolo-Mabeng and Taung section need pipe connections and four
		installation of pipes
		Sekopung Extension of Dam
		Ga-Makofane Matswale section need water pipes connection
		Pidima Stars section need drilling of boreholes
	Education	Sekopung (Ntibaneng Sec school need additional block,sanitation,
		Nkgomeleng (Ga-Podile) lack of educators and Rootse Primary
		overcrowded
		Pidima – Kgomatau primary need two additional blocks
	Housing	1190 RDP Houses needed
	Sanitation	2700 VIP toilets needed
	Hall	Need community hall at ward 21
	Electricity	Sekopung Lewaneng section 66 household
		Pidima 55 household
		Ga-Makofane 80 household Mmatswale section New stands
	EWP/CWP	-Ga-Makofane,Sekopung,Motlolo,Ga-Podila,Pidima
	High Mast	-Ga-Makofane,Sekopung,Motlolo,Ga-Podila,Pidima
	light	
	Network	-Pidima,Ga-Makofane,Sefalemo
	Unemployme	-Ga-Makofane,Sekopung,Motlolo,Ga-Podila,Pidima
	nt	
22	Access road	Road D4150

WARD	PRIORITIES	VILLAGES
NO		
	Access bridge	Motodi from moshate to graveyard, taung from magokolotsaneng to ntlaisheng primary school, ext 11 motodi to shushumela, ext 11 specific main road for paving, monganeng to Morena access road, matokomane morolong to st Engenas, Stasir ring road and Mabelane section,
	Water	-Taung, Makotaseng,Matokomane,Motodi,Shushumela ext 11
	School	-Extention 11
	Electricity	Motodi Morena section, Moshate, Ga-Mabelane, Stasie and Matokomane
	High Mast light	Taung, Makotaseng,Matokomane,Motodi,Shushumela ext 11
	Cemeteries	Fencing of cemetery at Taung
23	Access road	Alverton and Motlailane, Mafarafara access road to town
	Electricity	Kgotlopong, Mahlashi, Motlailane & Alverton
	High Mast lights	Kgotlopong, Mahlashi, Motlailane, Mafarafara & Alverton
	Access Bridge	Access Bridge at Lehlabile Secondary School, Mathafeng Secondary School, Access Bridge to access town and other villages
24	Water	Rehabilitation of pipelines and reservoir at Paeng Lebalelo section,Ga-Kgwedi,Masakeng and Gamolai Rehabilitation oof pipeline and reservoir at Makgwareng,Matsiretsane, and Phadishanong Rehabilitation of pipeline at Dresden
	Roads and Bridges	Access road from Matshiretsane via Moshate to Makgopa Dresden access road Access road to Maakgongwane Access road to Ga-Molai Access bridge at Legoleng Primary Access road to Lebalelo and Setswinyane
	Sanitation	VIP Toilets 350 Dresden Kgautswane 500 Majaditshukudu 250
	Electricity	Post connections at Makgwareng Dresden,Phadishanong and Paeng Electrification new project at Majaditshukudu
	Cemeteries	Fencing of cemeteries at Lebalelo, Majaditshukudu, Paeng, Makgopa and Dresden

WARD	PRIORITIES	VILLAGES	
NO			
25	Water	Madiseng zone 1 & 2 no water, Mashemong, Mashamothane zone 2	
		to 8 all zones need reservoirs to supply water across the village, Mareseleng	
	Housing	Need for RDP Houses at Mareseleng (206), Mashifane (25),	
	riousing	Mashamothane zone 2 to 8 (366), Mashemong (29), Madiseng zone	
		1 &2 (94),	
	Sanitation	All villages need sanitation	
	Electricity	Mashamothane zone 7&8 need post connection, Madiseng zone	
		1&2, Mareseleng and Mashemong new electricity project	
	Roads	All sections need regravelling, Steelbridge Mashifane to R555 to	
		connect Makgemeng road via Mareseleng	
	Access bridge	Zone 7 SkotiPhola to London, madiseng zone 2 to mashemong	
	High Mast	Lehlaba scrapyard mashifane, Mareseleng next to sports ground and	
	lights	next to Riba double storey, next to Batau high, Malatjie tuckshop,	
	Community	Mashemong next to Vuma tuck shop, Madiseng zone 1 OJ tarven Ward 25	
	Community hall	ward 25	
	Library	Madiseng and Mashifane Park	
26	Water	Rutseng,Ga-Nkwana,Phiring,Moraba,Tswenyane,Banareng,Lepelle	
	RDP	Rutseng,Ga-Nkwana,Phiring,Moraba,Tswenyane,Banareng,Lepelle	
	Cemeteries	Fencing of cemeteries Nkwana, Phiring, Moraba, Tswenyane, Lepelle	
		Access road to the cemeteries	
		Rutseng, Ga-Nkwana,Banareng, Tswenyane,	
		Access bridge to the cemeteries Banareng, Tswenyane,	
	Degraptional	Access road Phiring, Moraba, Lepelle	
	Recreational facilities	Rutseng	
	Library	Rutseng	
	Roads and	Access road to the cemeteries	
	bridges	Rutseng, Ga-Nkwana,Banareng, Tswenyane,	
		Access bridge to the cemeteries Banareng, Tswenyane,	
		Access road Phiring, Moraba, Lepelle	
	High Mast	Rutseng, Ga-N	
	Lights	kwana, Phiring, Moraba, Tswenyane, Banareng,Lepelle	
	Waste	Skips bins Phiring, Rutseng, Moraba, Ga-Nkwana, Lepelle,	
	Management	Tswenyane & Banareng	
	Network	Lepelle Rest corrections needed at Kallifortain for 200 beyonded and 250.	
	Electricity	Post connections needed at Kalkfontein for 300 households and 250	
		dithamaga	

WARD	PRIORITIES	VILLAGES		
NO				
	sanitation	Phiring, Rutseng, Moraba, Ga-Nkwana, Lepelle, Tswenyane & Banareng Phiring, Rutseng, Moraba, Ga-Nkwana, Lepelle, Tswenyane & Banareng		
27	Electricity	Post connections needed at Kalkfontein for 300 households and 250 dithamaga		
	RDP houses	The whole ward needs RDP houses		
	Clinic	Clinic needed for Kalkfontein, Moletsi, Ga-mawela and Buffelshoek. People travel long distance to Ga- Rantho clinic		
	Access bridge and Roads	Roads from Kalkfontein to Buffelshoek needs regravelling and 02 access bridges; Dithamaga need access bridge to cemetery, road from R555 to Thorncliffe has potholes need to be maintained		
	Network tower	Tsakane and Buffelshoek need network tower		
	Water	Kalkfontein, Dithamaga and Buffelshoek needs water		
	High mast lights	The whole ward need high mast lights		
	Clinic Clinic needed for Kalkfontein, Moletsi, Ga-mawela ar People travel long distance to Ga- Rantho clinic			
	Access bridge	Roads from Kalkfontein to Buffelshoek needs regravelling and 02		
	and Roads	access bridges; Dithamaga need access bridge to cemetery, road from R555 to Thorncliffe has potholes need to be maintained		
	Network tower	Tsakane and Buffelshoek need network tower		
	Water	Kalkfontein, Dithamaga and Buffelshoek needs water		
	High mast lights	The whole ward need high mast lights		
28	Sanitation	Ga-Rantho, Ga-Rantho Ntswaneng, Ga-masha, Ga masha matikiring		
	RDP houses	Ga-Rantho, Ga-Rantho Ntswaneng, Ga-masha, Ga masha matikiring		
	High mast lights	Ga-Rantho, Ga-Rantho Ntswaneng, Ga-masha, Ga masha matikiring		
	Regravelling roads	Ga-Rantho, Ga-Rantho Ntswaneng, Ga-masha, Ga masha matikiring		
	Access bridge	03 access brige Ga-Rantho Ntswaneng, Ga-masha access bridge from Sedibeng to Masago primary school, access bridge from road D 2219 to Matikiring		
	boreholes	Ga-Rantho, Ga-Rantho Ntswaneng, Ga-masha, Ga masha matikiring		
29	Electricity	Magohlong new stand, Makua new stand, Ratau and Maepa new stand, Maseven new stand and Maphopha		

WARD	PRIORITIES	VILLAGES			
NO	Motor	Manaklana nawatand			
	Water	Magohlong new stand			
	Roads	Magohlong new stand			
		Regravelling of roads at Maepa,Ratau,Ntake,Mamphopha,Makua			
	and Magolego Maseven Access Maphopha access bridge next to Mphosa Mmakololwane				
	Bridges	Maphopha access bridge next to Mphosa Mmakololwane Makua access bridge from Madiete and Mashego schools to the			
	Driuges	graveyard			
		Ratau access bridge to graveyard and Dikgageng primary school			
		Ratau access bridge to graveyard and Dikgageng primary school Ratau access bridge to the graveyard and Dikgageng primary school			
		Maepa Motsetladi access bridge and Mpelegane, Moshate Ga-			
		Maepa			
		Magohlong Ntake access bridge at mmangwane Creche			
		Access bridge at Magolego Maseven graveyard to Tribal office			
30	Water	Need water reticulation, reservoir and 6x jojo tankers, extension of			
		pipes at MabochaMapareng,Malayeneng,Magabe Park and			
		Mokobola			
	Electricity	Post connections at Mabocha			
		MalaenengMorulaneng,Thabakhulwane,Hlahlaneng			
		Illegal connections at Malayeng			
	Access	Magabe Park, Malayeneng, Mapareng, Matsintsi, Mokobola,			
	bridges	Mountain Square, Mountain View, Vodaville, Mabocha			
	Clinic	Mabocha			
	Roads	Regravelling and grading of all internal roads for the whole ward			
	Community	Mabocha and Praktiseer			
	hall				
	High Mast	For the whole ward			
	Lights	000 DDD ('			
	RDP Houses	900 RDP allocation			
	Sports Ground	Whole ward			
	Sanitation	1500 VIP toilets			
	Roads and	Mabocha, Thabakhulwane, Mokobola, Sehloyi, Vodaville, Mountain			
	Storm water	Square			
	drainage	Square			
	Multipurpose	Mabocha			
	Centre	madoona			
31	Electricity	Makgemeng Matshelapata and Post connections at Mangabane &			
		Makgemeng			
	Water	All villages			
	water	All villages			

WARD	PRIORITIES	VILLAGES	
NO			
	Access bridge	Makgemeng, Mangabane and Kopie	
	Clinic	Ward 31	
	High school	Mangabane	
	Cemetery	Steelpoort	
	Skip bins	Mangabane & Makgemeng	
		Mangabane & Makgemeng	
	Roads	Regravelling of roads at Kopie, Makgemeng and Mangababe	
32	Road to be	-Mooihyk, Rostock, Mahlabeng, Shubushubung	
	Upgraded to	-Ga Phasha	
	tyre road	-Ga-Mampa	
		-Ledingwe	
	Water	-Seokodibeng,Taung,Segololo,Ga-Phasha	
	Challenges	-Malaineng	
	Access	-	
	Bridges	Seokodibeng,Mooilyk,Rostock,Mahlabeng,Taung,Segololo,Serisha	
		ne	
		-Ga-Phasha,Ledingwe,Tjibeng	
	RDP Houses	-	
		Rostock,Mahlabeng,Mooihyk,Ledingwe,Shubushubung,Seokodiben	
		g,Ga-Phasha37	
	Electrification	-Rostock,Mahlabeng,Mooihyk,Taung,Segololo,Tjibeng,Ga-	
		Phasha,Ga-Mampa	
	Fencing of	-Rostock,Ga-Malatji,Shubushubung,Mooihyk,Taung	
	Cemetery		
	Community	-Rostock	
	Hall	Mahlahana	
	Clinic	Mahlabeng	
33	Access roads	Roads that need to be tarred:	
33	700033 10au3	Ga-selepe moshate access road	
		Manotwane access road	
		Mosotsi moshate to Motsatsane access road	
		Phashaskraal Ramooko through to moshate	
		Seelane moshate access road	
		Mashegeng access road	
	Access bridge	Ga-matsiana at ga selepe, Seduma at seelane, Mashegeng	
	, toooos bridge	phashaskraal	
		pridoridar	

WARD	PRIORITIES	VILLAGES	
NO			
		Malaeneng ga selepe	
		Sekutlong gravesite	
	Highmast	Ga-selepe Madingwane	
	lights	Ga-selepe Madingwane, seelanesekoti, Matsiana, Manotwane	
		moshate, Ga-selepe malaeneng, Phashaskraal modilaneng, Ga-	
	Facilities	selepe kgoladitshehlo, Manotwane checkers, Mogabane	
	Facilities	Mosotsi community hall, Ga-selepe drop in centre, Mogabane old age centre, Mogabane high school, Manotwane mobile police	
		station, Ga selepe Lefakgomo sports complex	
34	RDP Houses	-Sefateng,Monametse,Ga-Mokgotho,Bogalatladi	
	Access	-Mokgotho/Monametse access bridge to Gaselepe	
	Bidges	-Mafeane to Malomanye route	
	High Mast	-Mabulela,Sefateng,Mohlahlaneng	
	Light		
	Storm Water	-Maruping and Mafeane	
	Control	Manualian Mafagan Malanana Managan taga Oa Malanatha	
	Electricity	-Maruping,Mafeane,Malomanye,Monametse,Ga-Mokgotho	
	Water	-Mafeane,Maruping,Bogalatladi	
	Sanitation	-Bogalatladi,Mohlahlaneng,Monametse	
	Fencing of	-Sefateng,Bogalatladi,Malomanye	
	Cemetries		
	Regravelling	-Mafeane,Monametse,Ga-Mokgotho,Malomanye,Maruping	
	of access		
	routes		
35	Roads	D4190 to Maesela mahlabaphooko, Madithame sec school, Mphaaneng cross, D4124 to Takaneng	
	Bridges	Access bridges needed at makgathe village Pelangwe, behind	
		Nkoana clinic, Ga Matheba Ga Nkoana, behind Morokalebole high	
		school, behind Madithame school, Mahlabaphooko and Hlapo	
		section and Mokgwanyane infront of Moleme cafe	
	Water	New pipe line at Madithame new stand, Malogeng new stand,	
	100	extension of water pipes from existing boreholes	
	Waste	Skip bins needed across the entire sections in the ward	
	Management		

WARD	PRIORITIES	VILLAGES	
NO			
	High Mast lights	High mast lights needed at Pelangwe primary, Boloba and Segabeng sections, Mabodutwane and takaneng India, Malogeng new stand and Phutitlou sec school, Ga-nkoana makushwaneng, Mahlabanaselong, Mapulaneng sekhutlong and Mapodi godimo, Gamaesela section and madithame, Maesela mahlabaphooko	
	Clinic	Clinic needed at Pelangwe, People from malogeng, modimolle, India and Pelangwe travel long distance to access health facilities, increase number of Home based care givers in the ward	
36	Access roads	-Ga-Nkwana Mashung -Apel Mooiplaas -Strykraal A	
	VIP Toilets	-Ga-Nkwana Mashung	
	Electricity	-Ga-Nkwana Mashung, Apel Mooiplaas, Strykraal A, Ga-Nchabeleng	
	RDP Houses	-Ga-Nkwana,Apel Mooiplaas,Nchabeleng and Strykraal	
	High Mast Light	-Strykraal A,Ga-Nkwana,Ga-Nchabeleng,Apel Mooiplaas	
37	Water	Extension of pipeline across villages,additional dam needed at Seraganeng,Ga-Matebane,Malaeneng A & B,Moshate,Mototolwaneng,Matamong,Magagamatla,Strykraal B,Sepakapakeng and Ga-Matlala	
	Bridges	Sepakapakeng section 2 bridge at cemetery, I bridge at makelepeng sec school, 1 bridge between sepakapakeng and makgwane Magagamatala section 1 bridge mabetha supermarket, 1 bridge at cemetery, 1 bridge at Maboe primary Matamong section	

WARD	PRIORITIES	VILLAGES	
NO			
		1 bridge Mphanama primary school, 1 at Ga-Ngwato tarven, 1 at cementry, 1 at Ga-Khotjo, 1 at Ga-Mantjike <u>Seleteng section</u>	
		1 bridge at Ga-Inkhora, 1 at Ga-Moitsane, 1 at Ga-Mothwane Ga-Matebane section	
		1 bridge Ga-Mohloba driving school	
		3	
	Ga Matlala 1 bridge Thabanaseshu, 2 bridge Ga-Mashabela		
		Strydkraal B	
		1 bridge at Mabokotswane community hall, 1 at Mphanama	
		community hall Malaeneng B.	
	Electricity	150 households need post connections at Moshate morakong and	
	_	Nthagathaba/masweneng, need for high mast lights	
	Clinic	Mobile clinic needed at Sepakapakeng at Thabane school	
	Schools	Primary schools needed at Sepakapakeng and Ga matebane,	
		extension of offices at Mphanama primary, Makelepeng secondary,	
		Strydkraal B and Thobehlale primary schools	
	Community hall	No electricity, toilets and water	
	Sanitation	Need for VIP toilets at moshate morakong, Nthagathabana moshate, Mapshikologane	
38	Water	Boreholes, extension of pipes and addition reservoir needed at Mashilabele, Phahlamanoge, Masehleng, Matlou Ga-seroka Phageng, Ga-mmela and Ga-radingwana	
	Roads	From Ga-radingwana to Sekhukhune TVET and Mphanama, Gaseroka, Mashilabele, Phageng, Masehleng, Phahlamanoge and Radingwana, D4220 road from Ga-Oria via R37 Ntswaneng	
	Electricity	Mashilabele 600 households without electricity	
	Housing	800 households needs RDPs and 16 incomplete houses since 2016	
	Sanitation	Ga-	
		Seroka,Manoge,Mashilabele,Masehleng,Phageng,Radigwana,Ga- Mmela,Phahlamanoge	
	Community	Ga-	
	Hall	Seroka, Manoge, Mashilabele, Masehleng, Phageng, Radigwana, Ga-	
		Mmela,Phahlamanoge	
	Sports	Needed at Phahlamanoge, Seroka and Mashilabele	
	complex		
	Clinic	Needed at Mashilabele, Masehleng, Radingwana	
	Network tower	ashilabele and Masehleng	

WARD NO	PRIORITIES	VILLAGES		
	School	Secondary at Mashilabele and Primary at Manoge/Matlou		
	Grading of	Ga-		
	sports ground	Seroka, Manoge, Mashilabele, Masehleng, Phageng, Radigwana, Ga-		
		Mmela,Phahlamanoge		
	Waste	Skip bins needed in all villages		
	collection			
	Job creation	Ga-		
		Seroka, Manoge, Mashilabele, Masehleng, Phageng, Radigwana, Ga-		
		Mmela,Phahlamanoge		
39	Roads	Tladi and Sekuhkhune tvet & internal streets		
	Access bridge	Mamokalatsane dibilwaneng		
		Sekubeng and Maroteng		
	High mast	Dibilwaneng, Makgaleng, Mohlaletsi bridge, corner lerajane		
	lights			
	Electricity	Dibilwaneng, Ditlokwe & Sehweleshane/Masehlaneng		
	Water	Extension of water pipes at Ditlokwe, Dibilwaneng,		
		Masehlaneng/Sehweleshane		
	Dam	Magotwaneng		
	Sanitation	VIP toilets at Sehweleshane/masehlaneng, Dibilwaneng & Ditlokwe		
	Clinic	Need for mobile at Sehweleshane/Masehlaneng		
	Housing	Dibilwaneng,Maroteng, sedulamarabe, Ditlokwe &		
		Sehweleshane/Masehlaneng		

CHAPTER 3: STRATEGIC INTENT

3.1. Introduction

Section 35(a) and (b) of the Municipal Systems Act 32 of 2000 stipulates thus ,the principal strategic planning instrument which guides and informs all planning and development, and all decisions with regard to planning management and development, in the municipality; binds the municipality in the exercise of its executive authority, except to the extent of any inconsistency between a municipality's integrated development plan and national or provincial legislation, in which case such legislation prevails.

The IDP process is meant to drive decision making on areas such as municipal budgets, land management, promotion of local economic development and institutional transformation in a consultative, systematic, and strategic manner. The IDP, however, must guide the activities and investment decisions and service delivery of other spheres of government, government agencies, corporate service providers, Non-Government Organisations (NGOs) and the private sector within the municipal area.

3.2 The Strategic Approach

To develop the IDP, the Fetakgomo Tubatse Local Municipality embarked on a process that involved all departments, external stakeholders, labor movements and other spheres of government. The involvement of these stakeholders was geared towards the establishment of a common understanding of the internal and external environment in the municipality. The process began after the approval of the process plan in July 2022.

This strategic phase encompassed both the review of the performance of the municipality in the 2021 – 2022 financial years and the assessment of the municipal bio-physical, socio-economic, physical infrastructure. These were synthesised into key performance areas (KPA). Thereafter, began a process of developing the strategies and objectives for the 5-year term (2022-2027) taking into consideration of the situational analysis of the municipality.

Strategic intent for Fetakgomo Tubatse LM is expressed in terms of a hierarchy of strategies or a framework within which the municipality will operate, adopt a predetermined direction, and attempts to achieve its strategic goals. The hierarchy of strategic intent covers the vision, mission, value system, priorities, Key performance areas, strategic objectives, problem statements

emanating from the situational analysis, key interventions, outcomes, impact and key performance indicators (KPIs).

3.2.1. The Vision

A vision is a big picture and has many components that make up what you want to look like in future. It can be said that a vision statement describes what you desire to achieve in the long run, generally in a time frame of five to ten years, or sometimes even longer. In the deliberation on what is the ideal vision for Fetakgomo Tubatse LM should be, a decision was taken to retain the current vision, thus the vision for Fetakgomo Tubatse is:

"THE DEVELOPED PLATINUM CITY FOR SUSTAINABLE HUMAN SETTLEMENTS"

The slogan/ Motto: "Setšhaba se tla buna"

3.2.2. The Mission

Subsection 1 and 2 of section 152 of the Constitution is prescriptive in what the municipality must strive to achieve. It prescribes that the municipalities must plan and implement the objectives of local government within its financial and administrative capacity. The mission statement must ensure that the municipality adheres to the intent of the constitution for local government organisations. It was resolved that the mission for Fetakgomo Tubatse must be retained, thus the mission for Fetakgomo Tubatse LM is:

"Committed to providing efficient integrated services, radical socio-economic transformation, industrialization and enabling environment through partnerships for sustainable development".

This will be achieved through the following principles:

Accountable through active community participation.

Economic enhancement to fight poverty, inequality, and unemployment.

Render accessible, sustainable, and affordable service.

Municipal transformation and institutional development; and

Sustainable livelihoods through environmental management.

3.2.3. The Values

Values are individual beliefs that motivate people to act one way or another. They serve as a guide for human behaviour. The Fetakgomo Tubatse adopted the following values:

VALUES	DESCRIPTIVE ANALYSIS
High standard of professional ethics	Professionalizing local government is identified as essential tenet of transformation of the sector. The Municipality upholds high standard of professional ethics as enunciated in the Constitution. Hard work, service to the people, humility, honesty, and respect are integral components of professional values. Respect not only the laws of the land but also one another in a performance relationship - this emphasises mutual respect and regard for dignity of a person or his/her responsibility.
Community Driven	Operating on the principles of transparency, participation, developmental local empowerment, demand-responsiveness, greater downward accountability, and enhanced local capacity
Integrity	Having integrity means doing the right thing in a reliable way. It's a personality trait that we admire, since it means a person has a moral compass that doesn't waver
Courtesy	Behavior marked by polished manners or respect for others
Honesty	Honesty or truthfulness is a facet of moral character that connotes positive and virtuous attributes such as integrity, truthfulness, straightforwardness, including straightforwardness of conduct, along with the absence of lying, cheating, theft, etc
Openness and Transparency	Tell people how the Municipality runs, its departments cost and who oversees what function and services.
Accountability	Accountability means showing up and setting out to accomplish the things you'd said you'd do. It's about taking personal responsibility for your work
Transparency	Transparency is the quality of being easily seen through, while transparency in a business or governance context refers to being open and honest

3.2.4. The Strategy

The Fetakgomo Tubatse strategy is developed from a combination of the Logic Frame and the Theory of Change methodology. In the methodology followed, the strategic objectives and developed from the priority area and KPAs. These strategic objectives are the big picture goals 269 | Page

for the municipality. In their nature, strategic objectives describe what the municipality will do to try to fulfil its mission. Therefore, strategic objectives are performance goal. These strategic goals include specific financial and non-financial objectives and results a municipality aims to achieve over a specific period, usually the next three to five years.

Fetakgomo Tubatse decided on the following strategic objectives. These objectives are aligned to the municipal priority areas and KPAs. The table 3.4 depicts the alignment of the priority areas, KPAs and the Strategic Objectives.

PRIORITY AREA	КРА	STRATEGIC OBJECTIVES
Access to Basic Services	Basic Services Delivery & Infrastructural Development	To facilitate basic services delivery and infrastructural development / investment
Job Creation	Local Economic Development	To create an environment that promotes growth and development thereby facilitating job creation
Spatial Rationale	Spatial Rationale	To promote integrated human settlements and agrarian reform
Organisational Development	Municipal Transformation and Organisational Development	To build municipal capacity by way of raising institutional efficiency, effectiveness, and competency
	Community Services/Development	Promote sustainable environmental management and mitigation of environmental impacts
Financial Viability	Financial Viability	To improve overall municipal financial management
Good Governance	Good Governance & Public Participation	To promote a culture of participatory

The table below provides a broad conceptual overview of Outcome Nine (09) which has profound bearing on local government, "A responsive, accountable, effective and efficient local government system" with seven (07) outputs:

OUTPUT A	AND MEASURES / CONCEPTUA	L OVERVIEW
Output 1	Implement a differentiated approach to municipal financing, planning & support	Credible & simplified IDPs for delivery of municipal services. Entail revenue management & plan/strategy. Ensure that critical posts (MM, CFO, Engineer/Technical Services, Town Planner) are audited & filled by competent & suitably qualified individuals.
Output 2	Improving access to basic services	In respect of this output, the following targets are set for 2023 and beyond: Water (100% supply), sanitation (100%), refuse removal (75%), electricity. Establish Bulk Infrastructure Fund to unlock delivery of reticulation services.
Output 3	Implementation of the Community Work Programme	Initiatives that provide work opportunities to communities at local level e.g. through functional cooperatives and EPWP.
Output 4	Actions supportive of the human settlement outcome	Procure well located land. Release of land for low income & affordable housing to support delivery of housing units. The objective is to create a well-functioning, integrated & balanced rural settlements
Output 5	Deepen democracy through a refined Ward Committee model	Strengthen people-centred approach to governance & development (i.e. community participation, ward committees etc.)
Output 6	Administrative & financial capability	Sustain clean audit. Monthly average collection rate on billing to rise to 90%. Reduce debtors (should not be more than own revenue)
Output 7	Single widow of c o-ordination	Finalization of changes on powers & functions. Review of legislation & policies (implementation more by national & provincial government)

3.2.5. Municipal Swot Analysis

STRENGHTS	WEAKNESSES
Adequate systems in place, i.e., plans, policies procedures	Non-implementation of By-Laws, policies, and systems (plans and policies, etc.)
Improving financial management and viability of municipality	No compliance to existing policies, management, and High level of grievances amongst staff
Good relationship with Magoshi	Unavailability of budget to accommodate the structure, high level of vacancies, loss of institutional memory, duplication municipal functions by appointing service providers
Substantive appointments in key municipal positions	No electronic record system
Financial viability	High unemployment and especially amongst youth
	Volatile community procurement
	Departmental By-Laws not published
	Delayed appointment of consultants and limited capability for expenditure
	Communities have insufficient access to social facilities, and there is a lack of social facilities planning and partnership
	High levels of unemployment of the youth
	Inadequate coordination of Skills Interventions, youth, and other development policies in municipality
OPPORTUNITIES	THREAT
Community radio stations and newspapers in place and functional (Good for communication and outreach)	Inadequate infrastructure such as roads, bridges
Job Creation opportunities	inadequate water provision/water shortages
SEZ – Special Economic Zone	political interference in day-to-day municipal operations
Water Source development	Acting officials in key municipal functions

Minerals reserves and presence of mining	Dependence on external service providers
industry in the municipality	·

Based on the aligned priority areas, KPAs and the strategic objectives, the municipality identified and developed the following areas:

The strategic problems (Problem statements): These problem statements are the identification of the issue(s) and causes that prohibits the municipality from achieving their objectives. Sometimes these could include the effects of the problem in the running of the municipality or effect on the services delivery mandate.

The key intervention(s): Key interventions are high level programmes and projects that the municipality need to embark upon to address the strategic problems identified. This could be one intervention that addresses several problems.

Outcome statement: The outcomes are an indication of what will happen if the intervention is implemented.

Impact statement: The impact draws the municipality to their core mandate. This is usually customer/ citizen oriented and is long term effect of the implementation of the interventions.

The Key Performance Indicators: This is the measurement that will be used to assess if the objective / intervention/outcome has been met. The strategic indicators could be an index (made of several indicators).

The tables below depict the alignment the problem identified in the analysis phase and the strategies employed to address these.

	КРА	STRATEGIC OBJECTIVES	PROBLEM STATEMENT	KEY INTERVENTION(S)	OUTCOME	IMPACT
Output 3	Spatial Rationale	Creating and promoting integrated human settlements.	Scattered spatial patterns – Not compacted development	Densification of settlements Regenerate urban and rural areas Integrated transportation Urban design of urban and rural areas Implementation SPLUMA (wall to wall)	Spatial restructuring-Clear view on the needs of the urban and rural strategy development process and needs of the Local Municipality.	Improved spatial structure and compact and accessible settlements. Sustainable human settlement for better living

	КРА	STRATEGIC OBJECTIVES	PROBLEM STATEMENT	KEY INTERVENTIO N(S) (STRATEGIC PROJECT(S))	OUTCOME	IMPACT
Output4	Municipa I Transfor mation and Organisa tional Develop	To build municipal capacity by way of raising institutional efficiency, effectiveness, and	Inadequate institutional governance systems	Review & implementatio n of municipal planning frameworks, e.g. IDP/Budget	integrated planning frameworks	Implementa ble IDP
	ment	competency	High vacancy rate	implementatio n of municipal staffing regulations (MSR)	Organizational efficiency	service delivery
			Bloated organizational structure	Embark on organizational re-engineering process	Aligned organizational structure	Implementa ble organization structure

KPA	STRATEGIC	PROBLEM	KEY	OUTCOME	IMPACT
	OBJECTIVES	STATEMENT	INTERVENTIO N(S) (STRATEGIC PROJECT(S))		
		Inadequate implementatio n of HR management policies Inadequate HR	Reviewal of organizational structure Capacitation of employees on HR policies Conduct	Aligned organizational structure Compliant workforce	Improved organization al structure Improved institutional reputation and performance Improved
		records management	Employee audit. Embark on digitalization of employee records	employee records management	Employee records managemen t system
		Remuneration disparity	Benchmarking with municipality of similar nature	Equalization of Employee remuneration	Improved service delivery
		Limited Employee Assistance Interventions	Develop effective employee assistance programme	Productive workforce	Improved service delivery
		Inadequate compliance to Occupational Health and Safety Act	Conduct OHS audit	Health and safe working environment	Healthy and safe workspaces
		Skills mismatch	Conduct skills gap analysis	Productive employees	Improved service delivery
		Low skills base	Improved implementatio n of Work based Skills Plan	Skilled Employees	Improved service delivery
		Forfeiture of mandatory grants	Conduct awareness campaigns	Improved financial health	Improved service delivery

KPA	STRATEGIC	PROBLEM	KEY	OUTCOME	IMPACT
	OBJECTIVES	STATEMENT	INTERVENTIO		
			N(S)		
			(STRATEGIC		
			PROJECT(S))		
		Insufficient	Mobilization of	Increased	Improved
		funds for	external	funds for	service
		training	funding	training	delivery
			sources		
		Uncoordinated	Training on	Improved	Retained
		records	records	institutional	institutional
		management	management.	records	memory
			Digitalization of	management	
			Digitalization of records		
		Inadequate	Acquisition of	Effective	Accessible
		records	additional	records	retrieval of
		management	paper-based	management	files.
		storage	storage	managomoni	11100.
		otorago	facilities		
		Dilapidated	Management	Habitable	
		municipal	of municipal	municipal	Prolonged
		facilities	facilities	facilities	lifespan
			Maintenance		
			of municipal		
			facilities		
		Inadequate	Acquisition of	Conducive	Improved
		office space	modular offices	working	productivity
			Decentralization to other office	environment	
			space		
		Uncoordinated	Training on fleet	Reliable fleet	Improved
		management	management of	management	service
		and	municipal fleet		delivery
		maintenance of	Maintenance of		
		municipal fleet	municipal fleet		
			Implementation of Fleet		
			management		
			software system		
		Inadequate	Reviewal of	Business	Safeguard
		disaster	disaster	continuity and	reputation of
		preparedness	recovery plan	sustainability of	the
		and timeous	Establishment of	municipal	municipality
		responses	disaster	operations	
			recovery site		

KPA	STRATEGIC	PROBLEM	KEY	OUTCOME	IMPACT
	OBJECTIVES	STATEMENT	INTERVENTIO		
			N(S)		
			(STRATEGIC		
			PROJECT(S))		
		Inadequate	Monitor the	Effective	Improved
		incident problem	implementation	incident	service
		management	of the developed	reporting system	delivery
			manual IT		
			service desk		
			Procure		
			electronic IT		
			service desk		
		Outdated IT	Procurement of	Enhanced IT	Improved
		equipment	IT equipment	environment	service
					delivery
		Inadequate IT	Development of	Improved IT	Improved
		governance	IT policies	Environment	regulatory
		frameworks	A oguje iti o o	Daliahla	environment
		Shortage of	Acquisition of	Reliable	Improved
		municipal fleet	municipal fleet	municipal fleet	service delivery
		Outdated	Procurement of	Conducive IT	Improved
		municipal	council chamber	environment	service
		chamber audio –	audio - visual	CHVIIOIIIICIIC	delivery
		visual systems	systems		donvory
		Lack of multi-	Lea	Conducive	Improved
		functional	multifunctional	working	serviced
		printers	printers	environment	delivery
		Inadequate ICT	Procurement	Improved IT	Improved
		Infrastructure	and	environment	service
		and	maintenance of		delivery
		maintenance	additional ICT		
		support	infrastructure		
		Uncoordinated	Develop	Integrated	Improved
		planning	integrated IDP/	service delivery	quality of life
		between the	PMS and Budget		
		municipality and	process plan	Coordinate -	Important d
		other stakeholders	Develop credible IDP	Coordinated	Improved
		SIGNETIVIUEIS	וטר	service delivery	quality of life
		Inadequate	Timeous and	Improved	Improved of
		implementation	quality	service delivery	quality of life.
		of performance	performance		
		management	reporting		
		framework			
		Inadequate	SDBIP/ IDP/	Improved	Improved
		implementation	Budget	service delivery	quality of life
		of performance	alignment		

KPA	STRATEGIC OBJECTIVES	PROBLEM STATEMENT	KEY INTERVENTIO	OUTCOME	IMPACT
	OBJECTIVES	STATEMENT	N(S)		
			(STRATEGIC		
			PROJECT(S))		
		management	TROOLOT(O))		
		framework			
		Inadequate	Approval of	Improved audit	Improved
		implementation	SDBIP by the	outcomes	quality of life
		of performance	Mayor		
		management framework			
		Inability to	Development	Responsive	Sustainable
		respond to rapid	and	Local	Development
		urbanization,	Implementation	Governance	
		pressure to	of City		
		develop socio-	Development		
		economic	Strategy. (Vision		
		infrastructure,	2043)		
		threat to			
		environment and inability to			
		provide			
		Engineering			
		Infrastructure.			
Municipal	To build				
Transform	municipal				
ation and	capacity by way				
Institution	of raising				
al	institutional				
Developm	efficiency, effectiveness,				
ent	and competency				
	To continue to	Inadequate	To promote	Strengthen	Enhanced
	be responsive	community	effective good	relations with	and informed
	and maintain	platforms for	governance	stakeholders,	citizens
	good and	feedback on		and	
	transparent	municipal		communities	
	relationship with	process and			
1	our communities	service delivery			

	KPA	STRATEGIC	PROBLEM	KEY	OUTCOME	IMPACT
		OBJECTIVES	STATEMENT	INTERVENTIO N(S) (STRATEGIC PROJECT(S))		
1.	Basic Services Delivery & Infrastruct ure Developm ent	To provide and facilitate basic service delivery and infrastructure development/investment.	High vacancy rate resulting in high reliance on external service providers to overcome internal capacity challenges	Make budget provisions for all Vacant positions. Ensure that all Vacant positions are filled.	Well capacitated department with no vacant position Improved project infrastructure delivery and quality Efficient reporting	1.Sustainable human settlements 2. Building a capable municipality
			Lack of approved processes and policies to govern infrastructure	Expedite the approval of Infrastructure development and technical service SOP and ensure implementation.	Approved polity and process	
			Skills gaps between officials' capabilities and functional requirements of the Technical Services Department.	Development and implementation of skills transfer from external service providers to internal staff. Conduct skills audit of officials within the Technical Services Department and develop the Technical Services Skills Development Programme, inclusive of a professionalizati on plan.	Comprehensive understanding of municipal infrastructure asset management and development of foundation skills towards establishing and managing a municipal infrastructure management improvement programme	

KPA	STRATEGIC	PROBLEM	KEY	OUTCOME	IMPACT
	OBJECTIVES	STATEMENT	INTERVENTIO		
			N(S)		
			(STRATEGIC		
			PROJECT(S))		
		Lack of	Recruit	Skills gaps in the	
		professionally	registered/certifi	Technical	
		registered/certifie	ed personnel in	Services	
		d personnel.	the department	Department	
		'	and develop and	identified and a	
			implement	skills	
			professional	development	
			registration	plan, inclusive of	
			program.	а	
			INTEGRATED	professionalizati	
			SKILL	on plan	
			TRANSFERS	1	
		Inability to spend	Institute	Achieve	
		grant funding	adequate and	spending targets	
			efficient	and	
			planning	attract more	
			measures.	funding	
		Lack of master	Prepare	Identified capital	
		planning to	infrastructure	projects for	
		identify strategic	master plan	funding, detailed	
		projects for	'	design, and	
		funding and		delivery,	
		budget		Reduce	
		development,		infrastructure	
		engineering		backlogs	
		design and		Optimization of	
		construction.		infrastructure	
				investment	
		Lagging ability to	Prepare green	Transition to a	
		mitigate the	infrastructure	lower carbon	
		impacts of	plan and this	economy while	
		climate change	plan should be	that responds to	
		adaptation, to	prepared	climate change	
		deliver resilient	together with		
		infrastructure	and		
		and to benefit	incorporated into		
		from funding for	the strategic		
		green	asset		
		infrastructure	management		
			plan		

	KPA	STRATEGIC	PROBLEM	KEY	OUTCOME	IMPACT
		OBJECTIVES	STATEMENT	INTERVENTIO N(S) (STRATEGIC PROJECT(S))		
			Lack of operations and maintenance plan (practices and responses, resulting in community dissatisfaction and accelerated infrastructure asset degradation) Lack of customer reporting system for infrastructure development and reporting of faults and incidents	Develop infrastructure and operations maintenance plan. (Utilization of 5% MIG) Develop and implement a citywide customer app accessible to ward councillors to log and report ward-based service delivery priorities for infrastructure development as well reporting of infrastructure faults and incidents including FBE. To facilitate infrastructure investment/deve lopment and basic services delivery for water and sanitation (district function) and electricity (Eskom	Improved infrastructure and services through improved operation and maintenance Improved infrastructure and service delivery through improved reporting system	
	KPA	Strategic Objectives	Problem Statement	function) Key Intervention(s) (Strategic Project(s))	Outcome	Impact
2	Local Economic Developm ent	To create an environment that promotes investment	Low Investments confidence within Fetakgomo Tubatse LM	Finalization of Local Economic Development Strategy	Strategy to accelerate local economic development	Informative data for possible investor s and

KPA	STRATEGIC	PROBLEM	KEY	OUTCOME	IMPACT
	OBJECTIVES	STATEMENT	INTERVENTIO		
			N(S)		
			(STRATEGIC		
			PROJECT(S))		
	confidence				key strategic
	within				partnerships
	Fetakgomo		Fetakgomo	Strategy to direct	Developed
	Tubatse		Tubatse	and plan	thriving long-
			Development	economic	term
			Long Term-	growth within the	economic inclusive
			Growth Strategy	municipality	communities
			Fetakgomo	Stimulation of	Readily
			Tubatse	FTLM local	available
			Investment	economic	economic
			Promotion	activity informal	sectors data
			Strategy	and formal	sets for
				sectors	promotion
					investment
					and start
					investment
					drives/roadsh
					ows within
					RSA and
					outside. The
					development of key Foreign
					direct
					investment
					(FDI's) to
					FTLM.
			Fetakgomo	Consolidated	%Developme
			Tubatse SLP	Infrastructure	nt in
			Policy	Projects with the	Fetakgomo
				municipality and	Tubatse
				mining houses	Social Labour
					Plan Policy
			Create strategic	Creditable real	The
			partnerships	strategic data	municipality
			with educational	that has been	will be able to
			entities.	verified by higher learning	have key
			(Universities, Seta's,	higher learning institution	strategic data that has been
			Accreditation		validated by
			Bodies	applying academic data	universities
			Dodies	collection	and contribute
				techniques	towards
				tooriiiquoo	informative
					inomiative

KPA	STRATEGIC	PROBLEM	KEY	OUTCOME	IMPACT
	OBJECTIVES	STATEMENT	INTERVENTIO N(S) (STRATEGIC PROJECT(S))		
			T KOOLOT(O))		educational
					papers.
			Commercializati on of Local Economic Development Trading Facilities	Request for proposals for the development of Commercializati on of Local Trading Facilities	The institution will save on appointments of service providers. Stimulation of economic development within Fetakgomo – Tubatse
	To create an environment that promotes growth and facilitation of job creation	High unemployment rate	Fetakgomo Tubatse Socio- Economic Status Strategy	The correct socio-economic community's data, indicating (unemployment,	Valid socio- economic data of Fetakgomo Tubatse local municipality
			Fetakgomo Tubatse Township Rural Economy Strategy	The establishment of economic hubs and new centers of economic activity within rural and township areas. The creation of new mining nodal precincts.	This information will form part of the local precinct plans to be developed by the municipality
			Fetakgomo Tubatse Financial Inclusion Strategy *shopping malls (hairdressers pay less rent)	The inclusion of SMME's within various economic sectors.	The inclusion of local SMME's into the private sector spaces at negotiated affordable prices (e.g., renting of spaces within shopping malls)

KPA	STRATEGIC	PROBLEM	KEY	OUTCOME	IMPACT
	OBJECTIVES	STATEMENT	INTERVENTIO		
			N(S)		
			(STRATEGIC		
			PROJECT(S))		
			Development of	Th facilitation on	Rapid jobs
			enhancement	reducing	creation with
			mass	unemployment	the private
			Employment	rate	sector and
			Strategy		encourage
			(EPWP)		contractors to
					register for
					EPWP
					incentives
					and claim back from the
					department DPWP
			Job Creation	Creation of jobs	An increased
			and Skills	through DPWP	number of
			Development	EPWP initiatives	temporary
			Facilitation	with various	and seasonal
				government	jobs created
				stakeholders	
			Fetakgomo	Participation and	Guided and
			Tubatse Local	expansion of	controlled
			Municipality	Jobs creation	EPWP
			(FTLM)	through DPWP	programmes
			Extended Public	EPWP	within
			Works Program	programmes	Fetakgomo
			(EPWP) Policy		Tubatse
			Development of	Development of	Creation of
			Fetakgomo	organised	latest
			Tubatse Unemployment	unemployment data base that	municipal unemploymen
			Database	web-based	t data- base
			Database	(system based	1 data- base
				on the municipal	
				cloud space)	
	Catalytic	Development of	Fetakgomo	The	Increased
	Programs -	Catalytic	Tubatse Special	development of	reediness in
	Projects	Economic	Economic Zone	the SEZ with	bulk
		Projects	Institutional	precise	infrastructure
			Framework	emphasis on	towards the
				bulk	establishment
				infrastructure	of the
					Fetakgomo-
					Tubatse SEZ
			Fetakgomo	Conduct	Establishment
			Tubatse	feasibility study	of a municipal

KPA	STRATEGIC	PROBLEM	KEY	OUTCOME	IMPACT
	OBJECTIVES	STATEMENT	INTERVENTIO N(S) (STRATEGIC PROJECT(S))		
			Municipal Abattoir (Slaghuis) Feasibility Study Fetakgomo Tubatse Fresh- produce Market Study	towards the establishment of a municipality abattoir and create SMME initiatives Conduct feasibility study towards the establishment of a Fresh-produce market and tap	abattoir (slaghuis) to address livestock farming end- chain process Establishment of a municipal Fresh- produce market to tap into the fresh
			Fetakgomo Tubatse Tourism Destination Plan	into the agricultural economy within the municipality. Stimulation and development of untapped tourist destinations	produce market supply-chain process The stimulation of tourism within the municipality
			Establishment of FTLM Business chamber of Commerce (manager LED)	*Facilitation of establishment of FTLM Chamber of Commerce (every included within the chamber agriculture, mining, transportation, development planning ect.)	This will encourage the various economic sectors to be linked with each other and have synchronized development with the municipality.
			Development of MOU and transfer of LIBRA function to Fetakgomo Tubatse Development of Tjate Heritage Site.	Increased revenue from providing licenses to local SMME' Facilitation for resuscitation of the Tjate	Increase in revenue better control on local trading within the municipality The preservation heritage of

KPA	STRATEGIC	PROBLEM	KEY	OUTCOME	IMPACT
	OBJECTIVES	STATEMENT	INTERVENTIO		
			N(S)		
			(STRATEGIC		
			PROJECT(S))		
				Heritage site through the creation of strategic partnerships	King Sekhukhune II battle site located at Tjate
			Strategic Partnership and transfer of Potlake Nature reserve to Fetakgomo Tubatse	The resuscitation of tourism and Potlake Nature within Fetakgomo Tubatse	This will stimulate local job creation with the municipality through tourism initiatives.
			Strategic partnerships with educational entities/bodies. (Universities, Seta's, Accreditation Bodies)	Number of Strategic Partnerships created with educational entities	The enhance of data collection and data cleansing towards various projects that will be embarked on the municipality (think tank)

KPA	Strategic Objectives	Problem Statement	Key Intervention(s) (Strategic Project(s))	Outcome	Impact
Financial Viability	To improve overall municipal financial management	Untapped revenue base	Adopted existing revenue enhancement strategy for implementation. Adopted new revenue enhancement	Anticipated additional new revenue	Financial Sustainability

KPA	Strategic	Problem	Key	Outcome	Impact
	Objectives	Statement	Intervention(s)		
			(Strategic		
			Project(s))		
			strategy for		
			implementation.		
		Non-adherence	If an invoice is	Compliance with	Financial
		to 30 days	received 25 days	section 65(2)(e)	Sustainability
		payment period	or later by	of the MFMA	Odotainability
		norm	Accounts Payable	or the ivii ivii t	
		1101111	it must be backed		
			by valid		
			motivation letter		
			from the relevant		
			end user		
			department,		
			failure to submit		
			will lead to		
			consequence		
			management by		
			Director of the		
			Department.		
		Low spending	Implement	100% spending	Improved
		on conditional	forward planning	on all conditional	Service
		Grants	and structured	grants	delivery
			procurement		
			strategy		
		Poor Liquidity	Improvement of	Maintained a	Financial
			cash surplus to	minimum cash	Sustainability
			meet the national	coverage of 4	
			treasury norms on	months	
			cash coverage		
			High UIF&W	Enforcement of	Clean
			expenditure	full compliance	governance
				to SCM	
				prescripts and	
				other related	
		Negative Audit	Stricter	legislations Unqualified	
		outcomes	adherence of	report /clean	
		Outcomes	financial	audit	
			principles and	addit	
			legislative		
			framework		
			Stricter		
			adherence to		
			GRAP to ensure		
			no material		

KPA	Strategic Objectives	Problem Statement	Key Intervention(s) (Strategic Project(s))	Outcome	Impact
			misstatement on AFS Useful and reliable KPI's and KPA's		
		Inadequate contract management	Implementation of digital contract management solution and enforcement	Clean governance	
		Unfunded non credible budget	Proper budget plan to ensure that the budget is fit for purpose and align to the strategic objectives.	Funded budget	

	КРА	STRATEGIC OBJECTIVES	PROBLEM STATEMENT	KEY INTERVENTION(S) (STRATEGIC PROJECT(S))	OUTCOME	IMPACT
1.	Good Governa nce & Public Participa	To promote a culture o participatory democracy		public	Improved public participation	Effective public participation
	tion		No report back to the stakeholders on issues raised	Development of public participation Policy	Standardized public participation processes	Informed Stakeholders
			Marginalization of special groups	Development of Special Programme Strategy	Standardized Special Programme processes	Inclusive participation
				Establishment of special programme committees	Standardized Special Programme processes	Effective special programs
			Negative Audit findings by Auditor General (AG)	Implementation of operational Clean Audit strategy	Improved audit outcome	Clean administration

KPA	STRATEGIC	PROBLEM	KEY	OUTCOME	IMPACT
	OBJECTIVES	STATEMENT	INTERVENTION(
			S) (STRATEGIC		
			PROJECT(S))		
		Nonresponse	Conducting of	Informed	
		on Audit issues	Audit awareness	management on	
		by management	campaigns	Audit issues	
		Inadequate			
		safety and	Provision of	Improved safety	Safe municipal
		security	security	and security	environment
		management	resources	management	0.1
			Development of	Safe municipal	Safer
			safety and	environment	communities
			security master		
			plan Review of safety	Improved safety	Safe municipal
			and security	and security	environment
			management	management	enviioninent
			policy	anagomont	
		Ineffective	Conducting of risk	Informed	Effective Risk
		management of	management	management on	Management
		risks	awareness	Risk Issues	o o
			campaigns		
			Implementation of	Prompt business	Effective
			business	recovery	Business
			continuity		continuity
			management plan		management
Commu	Promote	Non-	Establishment of	Clean	Improved
nity	sustainable	compliance to	new Burgersfort	Environment	health
Services	environmental	Environmental	landfill site		environment
/Develop	management.	Laws	Facilitation of new	Safe disposal of	Improved
ment			hazardous landfill	waste	health
			sites		environment
			Establishment of transfer stations		
			Extension of		
			waste collection		
			to rural areas		
			Facilitation for	Regulated	Effective
			Gazetting of Air	environment	Compliance
			Quality		
			Management By-		
			law		
			Implementation of	Clean	Improved
			Waste	Environment	health
			Minimisation		environment
			Strategy		
			Establishment	Clean	Improved
			recycling facilities	Environment	economy

KPA	STRATEGIC	PROBLEM	KEY	OUTCOME	IMPACT
	OBJECTIVES	STATEMENT	INTERVENTION(
			S) (STRATEGIC		
			PROJECT(S))		
			Provision of waste	Clean	Improved
			management fleet	Environment	health
					environment
		Volatile climatic	Implementation of	Safe	Adaptation to
		conditions.	climate change	environment	climate
			and adaptation		change
			strategy		
		High	Implementation of	Reduced	Improved
		atmospheric	Air quality	emission	quality of life
		emissions	monitoring plan		
		Poor	Implementation of	Rehabilitated	Safe
		rehabilitation of	Environmental	Environment	environment
		land	management plan		
		Loss of	Implementation of	Conserved	Improved
		ecosystems	Biodiversity plan	biodiversity	biodiversity
		services			
		Lack Parks and	Implementation of	Standardized	Improved
		Recreational	Parks and	management of	service
		management	recreation	Parks and	delivery
		Strategy	management	recreation	
			strategy	services	
		Incomplete	Development of	Reliable	Improved
		cemetery	Cemetery	cemetery	service
		information	Management	information	delivery
			Plan		
		Inadequate	Establishment of	Social Cohesion	Improved
		social amenities	social amenities	Social Coriesion	Improved social lives
		Ineffective		Standardized	
			Implementation of		Improved
		utilisation of Thusong	Thusong Service Centre	Operations of Thusong	quality of life
		service centres	Operational Plan	Service Centres	
		Inadequate	Development of	Reduced	Safer
		disaster	Disaster	Vulnerability	communities
		management	management plan	vaniorability	Johnnandes
		responses	Development of	Accessibility	Rapid
			Disaster	. 1000001011111	response to
			management		incidence
	1	1	_		
			centre		
			centre Training of	Effective	Safer
			Training of	Effective Disaster	Safer communities
			Training of Disaster	Disaster	Safer communities
			Training of		
			Training of Disaster Management	Disaster Management	

K	PA	STRATEGIC	PROBLEM	KEY	OUTCOME	IMPACT
		OBJECTIVES	STATEMENT	INTERVENTION(S) (STRATEGIC PROJECT(S))		
			Lack of sports, Arts and Culture Strategy	Development of Sport, Arts and Culture Strategy	Improved participation in Sports, Arts and Cultural programmes	Increased social cohesion.
			Inadequate traffic law enforcement	Gazetting of Traffic Management By law	Regulated environment	Effective Compliance
				Implementation of Integrated Transport Plan (ITP)	Reduced road Carnages	Safer communities
				Implementation of Traffic management by- law	Regulated environment	Safer communities
			Insufficient licensing services	Establishment of one stop traffic stations	Accessibility to services	Improved service delivery
				Provision of additional licensing equipment	Accessibility to services	Improved service delivery
			Lack of Community facility master plan	Development of community facility master plan	Accessibility to services	Improved service delivery
				Implementation of community facility master plan	services	Improved service delivery
			Outdated Communication strategy	Alignment of Communication Strategy to organisational processes	Improved Communication	Informed communities
			Slow turnaround time in resolving service delivery issues	Establishment of Customer care center	Prompt response to community issues	Improved customer relations
			High number of litigations	Development of Legal Management Strategy	Draft legal management strategy in place	Effective legal management services

КРА	STRATEGIC OBJECTIVES	PROBLEM STATEMENT	KEY INTERVENTION(S) (STRATEGIC PROJECT(S))	OUTCOME	IMPACT
		Performance of	Development of	Final draft	Improved
		incompatible	Delegation of	delegation of	Accountability
		functions	Powers	powers in place /	
				Segregation of	
				duties	
		Inadequate	Acquisition of	Devolution of	Improved
		powers and	powers and	powers	service
		functions	functions		delivery
		Noncompliance	Implementation of	Improved	Clean
		to laws and	Compliance	governance	administration
		regulations	Framework		
		Combat land	Development of	Draft land	To combat
		invasion	anti – land	invasion	land invasion
			invasion strategy	strategy in place	

CHAPTER 4: PROJECT PHASE

This chapter depicts key projects for the coming year as aligned to the budget. A mixture of both top layer and some departmental programmes and project. The top layer and departmental programmes and projects are aligned with the status quo analysis report which was adopted by council around December 2023 and the report stated the challenges emanating from all 39 wards. The strategies were also developed trying to present solutions linked to challenges, and therefore projects and programmes that are in turn linked to budget for the coming 3-year cycle (MTREF). Great effort has been taken to align the projects with the interventions proposed in the Back-to-Back Strategy and Action Plan. All the below projects are divided according to Key Performance Areas, projects description/name, strategic objectives smart indicators and targets.

The projects/programmes identified and approved by council will then be aligned to the Service Delivery Budget Implementation Plan (SDBIP) for the council and administration to monitor quarterly implementation or progress of the projects/programmes. Furthermore, the chapter will outline projects from other stakeholders as part of alignment and integration of programmes to be undertaken within our Municipal jurisdiction.

The main purpose of this chapter is to ensure that there is service delivery programmes and projects which are aligned with indicators and targets for the next financial for smooth implementation processes. In terms of Section 25(1: a) of Local Government: Municipal Systems Act No.32 of 2000(as amended) stipulates that a municipality links, integrates and coordinates plans and takes into account proposals for development of the municipality.

KPA1. Spatial Rationale

The Objective: To promote integrated human settlements (Output 04)

PROJECT NO.	PROJECT/PRO GRAMME	BASELINE	PERFORMANCE INDICATOR	2024/25 TARGETS	BUDGET & TA	ARGET		OVERALL TOTAL	WARDS	VILLAGES	RESPONSIBLE DEPARTMENT
					2024/25	2025/26	2026/27				
TOP LAYER	R PROJECTS: SPATI	AL RATIONALE	•								
SPT/1	Development of Ohrigstad Regional Precinct Plan	New indicator	# Ohrigstad Regional Precinct Plan developed	1 Ohrigstad Regional Precinct Plan developed by June 2025	R1 800 000	R0.00	R0.00	R1 800 000	1,24	Ohrigstad, Kgautswana,	DVP
SPT/2	Development of Burgersfort Regional Precinct Plan	New indicator	# Burgersfort Regional Precinct Plan developed	1 Burgersfort Regional Precinct Plan developed by June 2025	R2 800 000	R0.00	R0.00	R2 800 000	18, 31	Burgersfort	DVP
SPT/3	Development of Steelpoort Regional Precinct Plan	New indicator	# Steelpoort Regional Precinct Plan developed	1 Steelpoort Regional Precinct Plan developed by June 2025	R2 400 000	R0.00	R0.00	R2 400 000	31,27,2	Steelpoort. Mapodile, Mampuru, Tukakgomo, Malekana	DVP
SPT/4	Development of Apel Regional Precinct Plan	New indicator	# Apel Regional Precinct Plan developed	1 Apel Regional Precinct Plan developed by June 2025	R2 000 000	R0.00	R0.00	R2 000 000	35, 36	Apel, Ga- Nkwana, Ga- Nchabeleng, Mohlaletse, Strydkraal	DVP
SPT/5	Development of Integrated Public Transport Network	New indicator	# Integrated Public Transport Network Plan developed	1 Integrated Public Transport Network plan developed by June 2025 (Document)	R1 500 000	R1 500 000	R0.00	R3 000 000	All	All	DVP
SPT/6	Development of feasibility study for International Convention Centre (ICC)	New indicator	# Feasibility study for International Convention Centre (ICC) developed	1 Feasibility study for International Convention Centre (ICC) developed by June 2025	R 1 500 000	R 1 000 000	R0.00	R 2 500 000	18	Burgersfort	DVP

PROJECT NO.	PROJECT/PRO GRAMME	BASELINE	PERFORMANCE INDICATOR	2024/25 TARGETS	BUDGET & TA	ARGET		OVERALL TOTAL	WARDS	VILLAGES	RESPONSIBLE DEPARTMENT
					2024/25	2025/26	2026/27				
TOP LAYER	R PROJECTS: SPATI	AL RATIONALE									
SPT/7	Development of feasibility study for government precinct	New Indicator	# Feasibility study for government precinct	1 Feasibility study for government precinct developed by June 2025	R 1 500 000	R 1 000 000	R0.00	R 2 500 000	18	Burgersfort	DVP
SPT/8	Development of Burgersfort Urban Design Framework	New indicator	# Burgersfort Urban Design Framework developed by June 2025	1 Burgersfort Urban Design Framework developed by June 2025	R 2 300 000	R 2 000 000	R0.00	R 4 300 000	18	Burgersfort	DVP
SPT/9	Due diligence reports for Land acquisition and consolidation	New indicator	# of due diligence reports for land acquisition and consolidation completed	10 due diligence reports for land acquisition and consolidation completed by June 2025	R 1 000 000	R1000000	R0.00	R 2 000 000	All	All	DVP
SPT/10	Application for restructuring zone	New indicator	# Application for restructuring zone completed	1 Application for restructuring zone completed by June 2025	R500 000.00	R0.00	R0.00	R500 000.00	18, 31, 35	Burgersfort, Steelpoort, Apel	DVP
SPT/11	Stakeholder engagement on Formalization of rural settlements	New indicator	# Stakeholder engagements on formalization of rural settlements facilitated	4 Stakeholder engagements on formalization of rural settlements facilitated by June 2025	R 30 000.00	R31 380.00	R32 792.00	R94 172.00	All	All	DVP
SPT/12	Application for Housing Accreditation	New Indicator	# Application for Housing Accreditation	1 Application for Housing Accreditation completed by June 2025	R 500 000.00	R0.00	R0.00	R500 000.00	All	All	DVP
SPT/13	Sourcing and mobilization of resource support	New Indicator	# potential funders mobilized for land development by June 2025	4 potential funders mobilized for land development by June 2025	R3 000 000.00	R0.00	R0.00	R3 000 000.00	All	All	DVP

295 | Page

PROJECT NO.	PROJECT/PRO GRAMME	BASELINE	PERFORMANCE INDICATOR	2024/25 TARGETS	BUDGET & TA	ARGET		OVERALL TOTAL	WARDS	VILLAGES	RESPONSIBLE DEPARTMENT
					2024/25	2025/26	2026/27				
TOP LAYER	R PROJECTS: SPATI	AL RATIONALE			•	<u> </u>	<u> </u>				
	for land development										
SPT/14	Strategic land release for development	New Indicator	# strategic land released for development by June 2025	4 strategic land released for development by June 2025	R0.00	R0.00	R0.00	R0.00	All	All	DVP
SPT/15	Land Acquisition Witgatboom 316 KT	New Indicator	# of land acquired at Witgatboom 316 KT by June 2025	1 Land acquired at Witgatboom 316 KT by June 2025	R2 000 000	R 12 000 000	R0.00	R14 000 000	All	All	DVP
SPT/16	Land Acquisition Erf 2238 Burgersfort Ext 21	New Indicator	# of land acquired at Erf 2238 Burgersfort Ext 21 by June 2025	1 Land acquired at Erf 2238 Burgersfort Ext 21by June 2025	R2 000 000	R 10 000 000	R0.00	R12 000 000	All	All	DVP
SPT/17	Land Acquisition Leeuwvallei 297 KT	New Indicator	# of land acquired at Leeuwvallei 297 KT by June 2025	1 Land acquired at Leeuwvallei 297 KT by June 2025	R3 000 000	R0.00	R2 500 000	R5 500 000	All	All	DVP
SPT/18	Land Acquisition Mooifontein 313 KT	New Indicator	# of land acquired at Mooifontein 313 KT by June 2025	1 Land acquired at Mooifontein 313 KT by June 2025	R3 000 000	R0.00	R2 500 000	R5 500 000	All	All	DVP
SPT/19	Implementation of acquisition and consolidation strategy including harmonisation of land audit	New Indicator	# of Implementation of acquisition and consolidation strategy including harmonisation of land audit	1 Implementation of acquisition and consolidation strategy including harmonisation of land audit by June 2025	R200 000	R0.00	R0.00	R200 000	All	All	DVP

PROJECT	PROJECT/PROG	BASELINE	PERFORMANCE	2024/25' TARGETS	BUDGET & TARG	GET		OVERALL	WARDS	VILLAGES	RESPONSIBLE
NO.	RAMME		INDICATOR					TOTAL			DEPARTMENT
					2024/25	2025/26	2026/27				
	NTAL PROJECTS SPA		T		1			•			
SPD/1	Awareness of functionality of Breaking New Grounds (BNG) Houses	#4	# of Breaking New Grounds (BNG) Housing Consumer awareness conducted by June 2025	4 Breaking New Grounds (BNG) Housing Consumer Education awareness conducted by June 2025	R0,00	R0,00	R0,00	R0,00	All	All	DVP
SPD/2	Awareness of national building regulations and land use management	#4	# of national building regulations and land use management campaigns conducted by June 2025	4 national building regulations and land use management campaigns conducted by June 2025	R0,00	R0,00	R0,00	R0,00	All	All	DVP
SPD/3	Decision on submitted Building plans	30 working days	Turnaround time for decision on submitted Building Plans less than or equals' to 500m² (≤)	30 working days turnaround time for decision on submitted Building Plans	R0,00	R0,00	R0,00	R0,00	All	All	DVP
		60 working days	Turnaround time for decision on submitted Building Plans greater than (>500m²)	60 working days turnaround time for decision on submitted Building Plans greater than (>500m²)	R0,00	R0,00	R0,00	R0,00	All	All	DVP
SPD/4	Relocation and rectification of township beacons in Urban areas	0%	% of resolved queries raised with the municipality on boundary encroachment	100% resolved queries raised with the municipality on boundary encroachment	R 200 000,00	R209 800,00	R219 661,00	R629 461,00	1, 18,31,13,30,3 5,36,37,14	All townships	DVP

PROJECT NO.	PROJECT/PROG RAMME	BASELINE	PERFORMANCE INDICATOR	2024/25' TARGETS	ETS BUDGET & TARGET 2024/25 2025/26 2026/27			OVERALL TOTAL	WARDS	VILLAGES	RESPONSIBLE DEPARTMENT
					2024/25	2025/26	2026/27				
			disputes by June 2025	disputes by June 2025							
SPD/5	Implementation of Municipal Planning Tribunal	#8	# of land development applications submitted to Joint Municipal Planning Tribunal by June 2025	08 land development applications submitted to Joint Municipal Planning Tribunal by June 2025	R0,00	R0,00	R0,00	R0,00	All	All	DVP
SPD/6	Anti-land invasion conducted	#4	# reports on Anti- land invasion conducted by June 2025	4 reports on Anti- land invasion conducted by June 2025	R0.00	R 0.00	R0.00	R 0.00	All	All	DVP
SPD/7	Engagement with Department of Agriculture and Land Reform and Rural Development (DALRRD) on land invasion	#4	# of engagements with Engagement with Department of Agriculture and Land Reform and Rural Development (DALRRD) on land invasion by June 2025	4 engagements with Engagement with Department of Agriculture and Land Reform and Rural Development on land invasion by June 2025	R0.00	R0.00	R0.00	R0.00	All	All	DVP
SPD/8	Inspection of Breaking New Ground (BNG) housing units by National Home Builders registration council (NHBRC),	100%	% Inspections of Breaking New Ground (BNG) housing units by National Home Builders' registration council (NHBRC)	100% Inspections conducted on BNG housing units by National Home Builders' registration council (NHBRC) Cooperative	R0,00	R0.00 R0,00	R0.00 R0,00	R0,00	All	All	DVP

PROJECT NO.	PROJECT/PROG RAMME	BASELINE	PERFORMANCE INDICATOR	2024/25' TARGETS	BUDGET & TARG	BET .		OVERALL TOTAL	WARDS	VILLAGES	RESPONSIBLE DEPARTMENT
					2024/25	2025/26	2026/27				
	Cooperative		Cooperative	Governance Human							
	Governance		Governance Human	settlements and							
	Human		settlements and	Traditional Affairs							
	settlements and		Traditional Affairs	(Coghsta) &							
	Traditional Affairs		(Coghsta) &	Municipality.							
	(Coghsta) &		Municipality.								
	Municipality.										
SPD/9	implementation of	85%	% progress in	100 % progress in	R200 000,00	R0,00	R0,00	R200 000,00	All	All	DVP
	Land Development		implementation for	implementation of							
	Appeal Authority		Land Development	Land Development							
			Appeal Authority	Appeal Authority							
		0%	% of land	100% of land	R500 000,00	R524 500,00	R549 152,00	R1	All	All	DVP
			development	development				573 652,00			
			applications	application appeals							
			appeals received	received and							
000/40		00/	and resolved	resolved	D 700 000 00	D 704 500 00	D 707 040 F0		All	All	D) /D
SPD/10	Resurveying and	0%	% Progress in	100% Progress in	R 700 000,00	R 731 500,00	R 767 343,50	R	All	All	DVP
	registration of land		resurveying and	resurveying and				2 198 843,50			
ODD/44	Stakeholder	#4	registration of land	registration of land	D 00 000 00	D 00 000 00	D 04 000 00	DC0 04C 00	All	All	DVP
SPD/11	engagement for	#4	# of stakeholder	4 stakeholder	R 20 000,00	R 20 980,00	R 21 966,00	R62 946,00	All	All	DVP
	provision of bulk		engagement meetings held for	engagement meetings held for							
	services		provision of bulk	provision of bulk							
	Services		services by June	services by June							
			2025	2025							
SPD/12	Determination of	25%	% progress in	100% progress in	R1 500 000,00	R1 500 000,00	R0,00	R	All	All	DVP
01 5/12	flood line around	2070	determination of	determination of	111 000 000,00	111 000 000,00	1.0,00	3 000 000,00	7 411	,	
	major streams and		flood line around	flood line around				2 000 000,00			
	low-lying areas.		major streams and	major streams and							
	, 5: 2: 2:		low lying area	low lying area							
SPD/13	Development of	New	Development of	Development of	R 350 000,00	R0.00	R0,00	R	All	All	DVP
	Fetakgomo		Fetakgomo Tubatse	Draft Fetakgomo	, ·		,	350 000,00			

PROJECT NO.	PROJECT/PROG RAMME	BASELINE	PERFORMANCE INDICATOR	2024/25' TARGETS	BUDGET & TAR	GET		OVERALL TOTAL	WARDS	VILLAGES	RESPONSIBLE DEPARTMENT
					2024/25	2025/26	2026/27				
	Tubatse Local		Local Municipality	Tubatse Local							
	Municipality		Building rubble	Municipality							
	Building rubble		policy by 30 June	Building rubble							
	Policy		2025	policy by 30 June							
				2025							
SPD/14	Human settlement	New	Development of	Development of	R600 000,00	R0.00	R0,00	R	All	All	DVP
	masterplan		human settlement	Status Quo human				600 000,00			
			Masterplan by 30	settlement							
			June 2025	Masterplan by 30							
				June 2025							
SPD/15	Linking GIS with	85%	% Progress in	15% progress in	R130 000,00	R0,00	R0,00	R130 000,00	All	All	DVP
	the Billing system		Linking GIS with the	Linking GIS with the							
			Billing system	Billing system							
SPD/17	Development of	New	Development of	Development of	R360 000,00	R0,00	R0,00	R360 000,00	All	All	DVP
	Urban and Rural		Urban and Rural	Urban and Rural							
	Development		Development	Development							
	Strategy		Strategy by (30th	Strategy by (30th							
			June 2025)	June 2025)							
SPD/18	Development of	New	Development of	Development of	R 700 000,00	R0,00	R0,00	R	18	Burgersfort	DVP
	Encroachment		Encroachment	Encroachment				700 000,00		Ext: 10	
	Analysis		Analysis Report by	Analysis Report by							
	Burgersfort		(30 th June 2025)	(30 th June 2025)							
	Extension 10										
SPD/19	Development of	New	Development of	Development of	R130 000,00	R0,00	R0,00	R130 000,00	All	All	DVP
	Illegal Land Use		Illegal Land Use	Illegal Land Use							
	and Building Audit		and Building Audit	and Building Audit							
			by (30 June 2025)	by (30 June 2025)							
SPD/20	Formalization of	20% progress in	% progress in	80% progress in	R1500 000,00	R1 000 000,00	R0.00	R2	25	Mashifane	DVP
	Mashifane	formalization of	formalization of	formalization of				500 000,00			
	informal	Mashifane	Mashifane informal	Mashifane informal							
	settlement	informal	settlement	settlement							
		settlement									

PROJECT NO.	PROJECT/PROG RAMME	BASELINE	PERFORMANCE INDICATOR	2024/25' TARGETS	BUDGET & TARGET 2024/25 2025/26 2026/27			OVERALL TOTAL	WARDS	VILLAGES	RESPONSIBLE DEPARTMENT
					2024/25	2025/26	2026/27				
SPD/21	Formalization of Praktiseer Extensions informal settlement	75% Progress in formalisation of Praktiseer Extensions (±4574 Erven)	% Progress in formalisation of Praktiseer Extensions (±4574 Erven)	25% progress in formalization of Praktiseer Extensions (±4574 Erven)	R2 550 000,00	R0,00	R0,00	R 2 550 000,00	13,18,22, 30	Praktiseer	DVP
SPD/22	Formalization of Strydkraal informal settlement	70% progress in formalization of informal settlement Strydkraal B	% progress in formalization of informal settlement Strydkraal B	30% progress in formalization of informal settlement Strydskraal B	R 170 000,00	R0,00	R0,00	R 170 000	36	Strydskraal	DVP
SPD/23	Land invasion interventions on municipal owned land	#4 Reports submitted to council on land invasion interventions on municipal-owned land	# of Reports submitted to council on land invasion interventions on municipal-owned land by June 2025	4 reports submitted to council on land invasion interventions on municipal-owned land by June 2025	R0,00	R0,00	R0,00	R0.00	13,18,22,30	Praktiseer extensions	DVP
SPD/24	Hoeraroep township establishment (1000 erven)	20% Progress in township establishment on donated land (Ptns 5 , 6 & 7 of Farm Hoeraroep KS)	% Progress in township establishment on donated land (Ptns 5 , 6 & 7 of Farm Hoeraroep KS)	50% Progress in of township establishment on donated land (Ptns 5 ,6 & 7 of Farm Hoeraroep KS)	R1 500 000,00	R 1 000 000,00	R 1 000 000,00	R 3 500 000,00	35,36, 37	Mashung, Mabopo	DVP
SPD/25	Development of Land Acquisition Strategy	New	Development of Land Acquisition Strategy by (30 June 2025)	Development of Land Acquisition Strategy by (30 June 2025)	R230 000,00	R0,00	R0,00	R230 000,00	All	All	DVP
SPD/26	Review of spatial development framework	New indicator	# Reviewed spatial development framework	1 Reviewed spatial development framework	R1 500 000,00	R 1 500 000,00	R0.00	R 3 000 000,00	All	All	DVP

PROJECT NO.	PROJECT/PROG RAMME	BASELINE	PERFORMANCE INDICATOR	2024/25' TARGETS	BUDGET & TARG	GET		OVERALL TOTAL	WARDS	VILLAGES	RESPONSIBLE DEPARTMENT
					2024/25	2025/26	2026/27				
SPD/27	Review of Integrated Transport Plan	New indicator	# Reviewed Integrated Transport Plan	1 Review of Integrated Transport Plan	R 1 500 000,00	R 1 500 000,00	R 1 500 000,00	R 4 500 000,00	All	All	DVP
SPD/28	City Incentive Policy	New indicator	# Development of a City Incentive Policy	1 City incentive Policy Developed	R0.00	R0.00	R0.00	R0.00	All	All	DVP
SPD/29	Formalization of Mashung	New indicator	% progress in formalization of Mashung	50% progress in formalization of Mashung	R 1 000 000	R 2 000 000	R 1 000 000,00	R 4 000 000,00	35	Mashung	DVP
SPD/30	Review of Outdoor Advertising Policy	New indicator	# of reviewed Outdoor Advertising Policy	1 Reviewed of Outdoor Advertising Policy	R0.00	R0.00	R0.00	R0.00	All	All	DVP
SPD/31	Review of Outdoor Advertising By-law	New indicator	# of Reviewed Outdoor Advertising By-law	1 Reviewed Outdoor Advertising By-law	R0.00	R0.00	R0.00	R0.00	All	All	DVP
SPD/32	Land Use Enforcement Strategy	New indicator	# Land Use Enforcement Strategy developed	1 Land Use Enforcement Strategy developed	R0.00	R0.00	R0.00	R0.00	All	All	DVP
SPD/33	Green Building and Incentive Policy	New indicator	# Green Building and Incentive Policy developed	1 Green Building and Incentive Policy developed	R 800 000	R0.00	R0.00	R 800 000,00	All	All	DVP
SPD/34	Development Charges Policy	New indicator	# Development Charges Policy	1 Charges Policy Developed	R0.00	R0.00	R0.00	R 0.00	All	All	DVP
SPD/35	Fetakgomo Tubatse densification policy	New indicator	# Fetakgomo Tubatse densification policy Developed	1 Fetakgomo Tubatse densification policy developed	R 500 000	R500 000	R0.00	R 1 000 000,00	All	All	DVP
SPD/36	Township establishment on the Remainder of the farm Mooifontein 313 KT	New indicator	% Township establishment on the Remainder of the farm Mooifontein 313 KT	20% Township establishment on the Remainder of the farm Mooifontein 313 KT	R 500 000,00	R 2 000 000,00	R 2 000 000,00	R 4 500 000,00	18	Burgersfort	DVP

302 | Page

PROJECT NO.	PROJECT/PROG RAMME	BASELINE	PERFORMANCE INDICATOR	2024/25' TARGETS	BUDGET & TARG	ET		OVERALL TOTAL	WARDS	VILLAGES	RESPONSIBLE DEPARTMENT
					2024/25	2025/26	2026/27				
SPD/37	Township establishment on the Remainder of the farm Witgatboom 316 KT	New indicator	%Township establishment on the Remainder of the farm Witgatboom 316 KT	20% Township establishment on the Remainder of the farm Witgatboom 316 KT	R1 500 000,00	R 1 500 000,00	R 500 000,00	R 3 500 000,00	18	Burgersfort	DVP
SPD/38	Township establishment on Remaining Extent of Portion 11 of the farm Mooifontein 313 KT	New indicator	%Township establishment on Remaining Extent of Portion 11 of the farm Mooifontein 313 KT	50% Township establishment on Remaining Extent of Portion 11 of the farm Mooifontein 313 KT	R 1 500 000,00	R 1 500 000,00	R500 000,00	R 3 500 000,00	18	Burgersfort	DVP
SPD/39	Township establishment on Portion 1 of the farm Leeuwvallei 297 KT	New indicator	%Township establishment on Portion 1 of the farm Leeuwvallei 297 KT by June 2025	20% Township establishment on Portion 1 of the farm Leeuwvallei 297 KT by June 2025	R 500 000,00	R 1 500 000,00	R2 000 000,00	R 4 000 000,00	18	Burgersfort	DVP
SPD/40	Awareness of NHBRC programmes	#4	# of Awareness of NHBRC programmes by June 2025	4 Awareness of NHBRC programmes by June 2025	R0,00	R0,00	R0,00	R0,00	All	All	DVP

KPA2: Municipal Transformation and Institutional Development:

The Objective is to build municipal capacity by way of raising institutional efficiency, effectiveness, and competency (output 01-07)

PROJEC T NO.	PROJECT/PROGRA MME	BASELINE	PERFORMANCE INDICATOR	2024/2025TARGETS	BUDGET & TA	ARGET		OVERALL TOTAL	WARDS	VILLAGES	RESPONSIBLE DEPARTMENT
T NO.	IVIIVIL		INDICATOR		2024/2025	2025/2026	2026/2027	TOTAL			DEPARTMENT
TOP LAYE	R PROJECTS										
MTT/01	Development of Regional Office model	New	% Development of Regional Office Model	100% Development of Regional Office Model by 30 June 2025	R 500 000	R 523 000	R 546 535	R 1 569 535	Ward 02,36,01, 13 and 18	Burgersfort Steelpoort Praktiseer Apel Ohrigstad	Corporate and Shared Services
MTT/02	Establishment of Municipal training Centre	New	% progress in establishment of Municipal Training centre in Ohrigstad	50% progress in establishment of Municipal Training centre in Ohrigstad by June 2025	R100 000	R104 600	R109 307	R313 907	Ward 01	Ohrigstad	Corporate and Shared Services
MTT/03	Feasibility study on expansion of Administration offices	New	% progress in conducting feasibility study on expansion of administration offices	100% progress in conducting feasibility study on expansion of administration offices by June 2025	R500 000	R523 000	R547 058	R1 570 058	Ward 02,36,01, 13 and 18	Burgersfort Steelpoort Praktiseer Apel Ohrigstad	Corporate and Shared Services
MTT/04	Implementation of Local Geographic Name change policy	New	# of Municipal Facilities name changed	10 Municipal Facilities name changed by June 2025	R200 000	R209 200	R218 614	R627 814	All	All	Corporate and Shared Services

PROJEC T NO.	PROJECT/PROGRA MME	BASELINE	PERFORMANCE INDICATOR	2024/2025TARGETS	BUDGET & TA	RGET		OVERALL TOTAL	WARDS	VILLAGES	RESPONSIBLE DEPARTMENT
1110.	·······		INDIO/TION		2024/2025	2025/2026	2026/2027	TOTAL			DEI / IRTIIIERT
TOP LAYE	R PROJECTS		<u> </u>	<u> </u>							
MTT/05	Sourcing and mobilizations of grants for skills development	New	# of potential funders mobilized for skilled development.	2 potential funders mobilised for skilled development.	R 200 000	R 209 200	R 218 614	R 627 814	N/A	N/A	Corporate and Shared Services
MTT/06	Digitalization of operating environment	New	# progress (Feasibility study) on digitalization of operating environment	1 (Feasibility study) progress on digitalization of operating environment 30 June 2025	R 2 500 000	R 2 615 000	R 2 732 675	R 7 847 675	N/A	N/A	Corporate and Shared Services
MTT/07	Cascading of Performance Management Systems to other municipal employees	New	% Cascading of Performance Management Systems to all employees	100% Cascading of Performance Management Systems to all employees by 30 June 2025	R 1 500 000	R1 569 000	R1 639 605	R 4 708 605	N/A	N/A	MM'S OFFICE
MTT/08	City Development Strategy vision 2043	New	# Reviewed City Development strategy vision 2043	1 Reviewed City Development Strategy vision 2043 by June 2025	R1 000 000	R1 046 000	R 1 093 070	R 3 139 070	N/A	N/A	MM'S OFFICE
MTT/09	Assets verification of Social Labour Plans	New	# SLP assets verified for both Graap and SLP compliance	10 SLP assets verified for both Graap and SLP compliance	R 4 000 000	R4 184 000	R 4 372 280	R 708 605	N/A	N/A	MM'S OFFICE

PROJEC T -NO.	PROJECT/PROGRA MME	BASELINE	PERFORMANCE INDICATOR	2024 /2025 TARGETS	BUDGET & TAI	RGET		OVERALL TOTAL	WARD S	VILLAGES	RESPONSIBLE DEPARTMENT
					2024/2025	2025/2026	2026/2027				
DEPARTM	ENTAL PROJECTS OPE	RATION PRO	JECTS – HUMAN RESOU	RCE MANAGEMNT							
MTD/01	Review of Organisational structure	1	Turnaround time in the review of 2024/25 Organisational structure	2024/25 Organisational Structure reviewed by council 31 May 2025	R0	R0	R0	R0	N/A	N/A	Corporate and Shared Services
MTD/02	Filling of vacant positions	New	% vacant funded positions filled	100% of vacant funded positions filed	R0	R0	R0	R0	N/A	N/A	Corporate and Shared Services
MTD/03	Functionality of LLF	12	# of LLF Meetings held	12 LLF Meetings held	R 600,000	R 624,500	R 649,152	R 1 873,652	N/A	N/A	Corporate and Shared Services
		4	# of Labour related reports submitted to council June 2025	4 Labour related reports submitted to council by 30 June 2025	R0	R0	R0	R0	N/A	N/A	Corporate and Shared Services
MTD/04	Labour Relations Disciplinary procedures	90 days	Turnaround time in initiating Disciplinary hearing matters from the date reported.	90 days in initiating disciplinary matter from the date reported.	R 110 460	R 115 651	R 120 740	R 346 741	N/A	N/A	Corporate and Shared Services
MTD/05	Employee conduct reports	4	# Employee conduct reports submitted to council	4 employee conduct reports submitted to council	0	0	0	0	N/A	N/A	Corporate and Shared Services
MTD/06	Conducting capacity building	New	# Of capacity building programmes conducted	2 capacity building programmes conducted	R0.00	R0.00	R0.00	R0.00	N/A	N/A	Corporate and Shared Services
MTD/07	Workplace Skills Plan (WSP)	100%	Turnaround time in submission of 2024/25 WSP to LGSETA	2024/25 WSP submitted to LGSETA by 30 April 2025	R0	R0	R0	R0	N/A	N/A	Corporate and Shared Services

PROJEC T -NO.	PROJECT/PROGRA MME	BASELINE	PERFORMANCE INDICATOR	2024 /2025 TARGETS	BUDGET & TAI	RGET		OVERALL TOTAL	WARD S	VILLAGES	RESPONSIBLE DEPARTMENT
					2024/2025	2025/2026	2026/2027				
MTD/08	Implementation of WSP	5	# of employees supported through Internal bursary	5 employees supported through Internal bursary	R 1 800 000	R 1 882 800	R 1 967 526	R 5 650 326	N/A	N/A	Corporate and Shared Services
		50	# of employees enrolled for courses	50 Employees enrolled for courses							
		20	# of learners supported through External bursary	20 learners supported through External bursary	R 2,106,000	R 2,202,876	R 2,302 005	R 6 610 881	N/A	N/A	Corporate and Shared Services
		77	# of councillors enrolled for courses	77 Councillors enrolled for Courses	R 2 622 500	R 2 743 135	R 2 866 576	R 8 232 211	N/A	N/A	Corporate and Shared Services
		0%	% progress in conducting skills gap analysis	100% progress in conducting skills gap analysis.	R 0.0	R 0.0	R 00	R 00	N/A	N/A	Corporate and Shared Services
		0	#. of WSP campaigns conducted	4 WSP campaigns Conducted	00	00	00	R 00	N/A	N/A	Corporate and Shared Services
MTD/09	Employment Equity Plan	1	Submission date of 2024/25 Employment Equity Plan to Dept of Labour	Employment Equity Plan submitted to department of Labour by 15 January 2025	R0	R0	R0	R0	N/A	N/A	Corporate and Shared Services
MTD/10	Digitalization of employee records	New	% progress in digitalization of Employee records	100% progress in digitalization of Employee records	R0.00	R0.00	R0.00	R0.00	N/A	N/A	Corporate and Shared Services
MTD/11	Benchmarking on remuneration disparity	New	% Progress in the implementation of remuneration disparity benchmarking initiative	100% Progress in the implementation of remuneration disparity benchmarking initiative	R0.00	R0.00	R0.00	R0.00	N/A	N/A	Corporate and Shared Services

PROJEC T -NO.	PROJECT/PROGRA MME	BASELINE	PERFORMANCE INDICATOR	2024 /2025 TARGETS	BUDGET & TAF	RGET		OVERALL TOTAL	WARD S	VILLAGES	RESPONSIBLE DEPARTMENT
					2024/2025	2025/2026	2026/2027				
MTD/12	Development of employee assistance programme	100%	% Progress in the development of Employee Assistance Programme	100% Progress in the development of Employee Assistance Programme	R 1,500,000	R 1,650.000	R 1,815.000	R4,965.000	N/A	N/A	Corporate and Shared Services
	Wellness Programs	4	# of reports generated on Wellness Programs	4 Reports generated on Wellness intervention/Programs conducted							
MTD/13	Implementation of OHS Policy	100%	% compliance to OHS.	100% compliance to OHS.	R1, 000.000	R1, 100.000	R1, 210.000	R3, 310.000	N/A	N/A	Corporate and Shared Services
		1	# of OHS audits conducted	01 - OHS audit conducted	R0	R0	R0	R0	N/A	N/A	Corporate and Shared Services
		4	# of Site inspection and monitoring conducted on Capital projects	4 - Site inspection and monitoring conducted on Capital projects	R0	R0	R0	R0	N/A	N/A	Corporate and Shared Services
		4	# of OHS committee meetings held	4 OHS Meetings held	R0	R0	R0	R0	N/A	N/A	Corporate and Shared Services
		1	# of medical surveillance conducted	01 Medical surveillance conducted	R 2 000 000	R2, 092.000	R2, 186 140	R 6 278 140	N/A	N/A	Corporate and Shared Services
		4	# of fumigation, pest control and decontamination conducted in the municipal facilities	4 fumigation, pest control and decontamination	R 1 000 000	R1, 046 000	R1 093 070	R3, 139 070	N/A	N/A	Corporate and Shared Services
		1	# of COIDA returns of earnings (Compensation Fund) submitted to	1 COIDA return of Earnings submitted to Compensation Commissioner	R 3,159,000	R 3, 304 314	R 3 453 008	R 9 916 322	N/A	N/A	Corporate and Shared Services

PROJEC T -NO.	PROJECT/PROGRA MME	BASELINE	PERFORMANCE INDICATOR	2024 /2025 TARGETS	BUDGET & TAF	RGET		OVERALL TOTAL	WARD S	VILLAGES	RESPONSIBLE DEPARTMENT
					2024/2025	2025/2026	2026/2027				
			Compensation								
			Commissioner								
		1	# First Aid Kits replenishment conducted	1 First Aid Kits replenishment conducted	R250,000	R261 500	R273 267	R 784 767	N/A	N/A	Corporate and Shared Services
MTD/14	Personal Protective Equipment or Clothing	4	# of time personal protective clothing are Issued/distributed	4 times personal protective clothing are Issued/distributed	R2 098 000	R 2 194 508	R 2 293 261	R 6 585 769	N/A	N/A	Corporate and Shared Services
MTD/15	Employees Satisfactory Survey	1	# Employees Satisfactory Survey conducted	1 Employees Satisfactory Survey conducted	R0	R0	R0	R0	N/A	N/A	Corporate and Shared Services
MTD/16	Purchases of COVID 19 supplies	4	# of time/s Fire Safety Equipment purchased	4 time/s Fire Safety Equipment purchased	R 700,000	R 732 200	R 765 149	R 2 197 349	N/A	N/A	Corporate and Shared Services
DEPARTM	ENTAL: FLEET MANAGE	MENT									
MTD/17	Provision of Fleet management solution	New	% progress in the implementation of Fleet management solution	100% in the implementation of Fleet management solution	R 3 000 000	R 0.00	R 0.00	R 3 000 000	N/A	N/A	Corporate and Shared Services
MTD/18	maintenance of municipal fleet (Fuel, Licensing, Repairs and maintenance of equipment's, yellow machinery and vehicles)	100%	% progress in the maintenance of municipal fleet	100% progress in the maintenance of municipal fleet	R 15 750 500	R 16 474 500	R 17 236 772	R 49 461 272	N/A	N/A	Corporate and Shared Services
MTD/19	Acquisition of Municipal Graders	New	% progress on acquisition of Municipal graders	100% acquisition of Municipal graders	R 10 000 000	R 10 450 00 000	14 000 000	R 34 450 000	N/A	N/A	Corporate and Shared Services

PROJEC T -NO.	PROJECT/PROGRA MME	BASELINE	PERFORMANCE INDICATOR	2024 /2025 TARGETS				OVERALL TOTAL	WARD S	VILLAGES	RESPONSIBLE DEPARTMENT
					2024/2025	2025/2026	2026/2027				
MTD/20	Development of Fleet Depot, infrastructure set up and vehicle storage	New	% progress on the Development of Fleet Depot, infrastructure set up and vehicle storage	100% progress in the Development of Fleet Depot, infrastructure set-up and vehicle storage	R1 000 000	R 1000 000	R0.00	R2 000 000	N/A	Apel Burgersfort	Corporate Services
MTD /21	Hybrid municipal fleet management solution	9	# adhoc rented services (Fleet)	6 adhoc services rented (Fleet)	R 7 000 000	R 12 000 000	R 12 000 000	R 31 000 000	N/A	All regions	Corporate Services

PROJEC	PROJECT/PROGRAM	BASELI	PERFORMANCE	2023 /2024 TARGETS	BUDGET & TA	ARGET		OVERALL	WARDS	VILLAG	RESPONSIBLE
T -NO.	ME	NE	INDICATOR		2024/2025	2025/2026	2026/2027	TOTAL		ES	DEPARTMENT
DEPARTM	ENTAL: RECORDS AND	CORPORAT	TE FACILITIES								
MTD/22	training/workshop on records conducted	4	# of training/workshop on records conducted	04 training/workshop on records conducted	R0	R0	R0	R0	N/A	N/A	Corporate and Shared Services
MTD/23	acquisition of additional paper-based storage	New	# additional paper- based storage acquired	04 additional paper-based storage acquired	R 1 000 000	R 500 000	R 500 000	R 2 000 000	N/A	N/A	Corporate and Shared Services
MTD/24	Migration from paper based to electronic records (Digitalization)	New	# of records digitalized	04 records digitalized	R 700 000	R 500 000	R 300 000	R 1 500 000	N/A	N/A	Corporate and Shared Services
MTD/25	Acquisition of Office furniture and equipment	4	# of reports generated on facilitation of office furniture purchased	4 Reports generated on facilitation purchased office furniture purchased	R 3 000 000	R 1 647 973	R1 722 132	R 6 370 105	N/A	N/A	Corporate and Shared Services

MTD/26	Maintenace of Municipal Corporate Facilities	4	# of times repairs and maintenance of municipal corporate facilities facilitated.	4 times repairs and maintenance of municipal corporate facilities facilitated.	R7 000 000	R 7 322 000	R 7 658 812	R 21 980 812	N/A	N/A	Corporate and Shared Services
MTD/27	Maintenance of Municipal passenger Lift	New	# of times maintenance of municipal lift facilitated	4 times maintenance of municipal lift facilitated in a year	R0	R0	R0	R0	N/A	N/A	Corporate and Shared Services
DEPARTM	ENTAL: MUNICIPAL MAN	AGER'S O	FFICE				<u>'</u>	<u>'</u>			
MTD/28	PMS framework	31 May 2023	Review of PMS framework by 31 May 2025	PMS framework reviewed by 31 May 2025	R0	R0	R0	R0	N/A	N/A	MM'S OFFICE
MTD/29	Approval of 2025/26 SDBIP	26 June 2023	Approval of the 2025/26 SDBIP by the Mayor. within 28 days after council has approved 2025/2026 municipal budget	2025/26 SDBIP approved by the mayor within 28 days after council has approved 2025/2026 municipal budget	R0.00	R0.00	R0.00	R0.00	N/A	N/A	MM'S OFFICE
MTD/30	Performance Agreements for Senior Managers	7	# of Senior manager signed performance Agreement within prescribed timeframe	7 of senior managers signed performance Agreement within prescribed timeframe	R0.00	R0.00	R0.00	R0.00	N/A	N/A	MM'S OFFICE
MTD/31	2024/25 Mid – Year performance Report	25 January 2025	Submission of 2024/25 mid-year performance reports d to the Mayor, National and Provincial	2024/25 mid-year performance reports submitted to the Mayor, National and Provincial Treasury by 25 January 2025	R0.00	R0.00	R0.00	R0.00	N/A	N/A	MM'S OFFICE

			Treasury by 25 January 2025								
MTD/32	Annual Performance Report	31 August 2023	Submission of 2023/2024 Annual Performance Report to Auditor General of South Africa (AGSA) by 31 August 2024	2023/2024 Annual Performance Report submitted to Auditor General of South Africa (AGSA) by 31 August 2024	R0.00	R0.00	R0.00	R0.00	N/A	N/A	MM'S OFFICE
MTD/33	2023/2024 Annual Report	30 January 2025	Submission of 2023/2024 Annual Report submitted to council by 30 January 2025	2023/2024 Annual report submitted to council by 30 January 2025	R0.00	377 640	395 389	1 133 029	N/A	N/A	MM'S OFFICE
MTD/34	Adjusted Mid-year SDBIP for 2024/25	28 Februar y 2024	Submission of 2024/2025 Mid-year adjusted SDBIP to council for approval by 28 February 2025	2024/25 Mid-year adjusted SDBIP submitted to council by 28 February 2025 for approval	R0.00	R0.00	R0.00	R0.00	N/A	N/A	MM'S OFFICE
MTD/35	2023/2024 Annual Oversight Report	30 March 2025	Submission of 2023/2024 Annual Oversight Report to Council by 30 March 2025	2023/2024 Oversight Report submitted to Council by 30 March 2025	R0.00	R0.00	R0.00	R0.00	N/A	N/A	MM'S OFFICE
MTD/36	EXCO – Lekgotla	04	# of Exco – Lekgotla facilitated	4 Exco – Lekgotla facilitated	R300 000	R 350 000	R370 000	R 1 200 000	N/A	N/A	MM'S OFFICE
MTD/37	Performance Assessment	02	# of senior managers performance assessments sessions arranged	02 senior managers performance assessments sessions arranged	R300 000	R 350 000	R370 000	R 1 200 000	N/A	N/A	MM'S OFFICE
		02	# of performance assessment sessions arranged for all municipal employees	2 performance assessment sessions arranged for all municipal employees	R0.00	R0.00	R0.00	R0.00	N/A	N/A	MM'S OFFICE

MTD/38	Performance Reports	4	# of performance reports submitted to council	04 performance report submitted to council	R0.00	R0.00	R0.00	R0.00	N/A	N/A	MM'S OFFICE
MTD/39	Back to Basic programme (B2B)	4	# of Back to Basic reports submitted to COGHSTA	04 Back to Basic report submitted to COGHSTA	R0.00	R0.00	R0.00	R0.00	N/A	N/A	MM'S OFFICE
MTD/40	Circular 88 report	4	# of circular 88 reports submitted to COGHTA	04 of circular 88 reports submitted to COGHTA	R0.00	R0.00	R0.00	R0.00	N/A	N/A	MM'S OFFICE
MTD/41	2025/26 Integrated Development Plan (IDP)	31 May 2025	Submission of Final 2025/26 Integrated Development Plan (IDP) to council by 31 May 2025	Final 2025/26 Integrated Development Plan (IDP) submitted to council by 31 May 2025	R0.00	R0.00	R0.00	R0.00	N/A	N/A	MM'S OFFICE
MTD/42	2025/26 IDP/Budget	1 1 1	Submission of 2025/26 IDP/Budget Process Plan to Council by 31 August 2025 Submission of 2025/26 Status Quo Analysis report submitted to Council by 31 December 2025 # Strategic planning Report submitted to council # Public participation report for 2025/26 IDP submitted to council submission of Draft IDP 2025/26 to council by 31 March	2025/26 IDP/Budget Process Plan submitted to Council by 31st of August 2025 2025/26 Status Quo Analysis report submitted to Council by 31st December 2025 01 Strategic planning Report submitted to council by 31st March 2025 01 Public participation report for 2025/26 IDP submitted to council by 31st of May 2025 01 Draft IDP 2025/26 submitted to council by 31st March 2025	R2 700 000	R2 824 200	R2 951 289	R8 475 489	All	All	MM'S OFFICE

KPA3: INFRASTRUCTURE DEVELOPMENT AND BASIC SERVICES DELIVERY: THE OBJECTIVE "TO FACILITATE FOR BASIC SERVICES DELIVERY AND INFRASTRUCTURAL DEVELOPMENT / INVESTMENT" (OUTPUT 02)

		\	,							
Project No.	Project/Programme	Baseline	Performance Indicator	2024/25 Targets	Budget & Target			Overall Total	Source of funding	RESPONSIBLE DEPARTMENT
					2024/25	2025/26	2026/2027			
Top Layer I	Projects									
BSDT/1	Construction of Appiesdoring to Manoke Moshate Access road	Detailed design completed	% Construction of Appiesdoring to Manoke moshate access road	100% Construction of Appiesdoring to Manoke Moshate Access Road (5.1km).	R 22 000 000	R0.00	R0.00	R 22 000 000	MIG	Technical services
BSDT/2	Construction of Dresden Access Road	Detailed design completed	% Construction of Dresden Access Road	100% Construction of Dresden Access Road (3.1km)	R20 000 000	R4 177 885	R0.00	R 24 177 885	MIG	Technical services
BSDT/3	Construction of Maepa Access Road	Detailed design completed	% Construction of Maepa Access Road	100% Construction of Maepa Access road. (6km.)	R21 987 903	R 16 926 036	R0.00	R 38 913 939	MIG	Technical services
BSDT/4	Construction of New Burgersfort Landfill site	Detailed design Completed	% Construction of New Burgersfort Landfill site	20% Construction of New Burgersfort landfill site	R29 850 896	R 57 214 859	R0	R 87 065 257	MIG/NDPG/PP P	Technical services
BSDT/5	Upgrading of Kgopaneng Sports Hub Phase 2	Phase 1	% Construction of Kgopaneng Sports Hub Phase 2	100% Completion of Kgopanneg Sports Hub Phase 2	R 10 000 000.00	R0.00	R0.00	R 10 000 000.00	MIG	Technical services
BSDT/6	Municipal Electrification projects	Detailed design completed	# of Municipal households electrified.	1900 municipal households electrified (Nkwana Mashung, 705, Nkwana New Stand 300, Tjate 120, Ga Motsana 37, Malepe 21, Praktiseer Mountain Square 717)	R 24 122 000.00	R 25 000 000	R 27 149 999	R76 271 999	INEP	Technical services

Project No.	Project/Programme	Baseline	Performance Indicator	2024/25 Targets	Budget & Target			Overall Total	Source of funding	RESPONSIBLE DEPARTMENT
					2024/25	2025/26	2026/2027		<u> </u>	
				551Households electrified at Burgersfort Ext 54, 58, 71 and 72	R 15 000 000	R 15 000 000	R0.00	R30 000 000	INEP/Distresse d Mining	Technical services
BSDT/7	Construction of Streetlights at Main intersections.	Detailed design planning	% Completion of Planning and Design of Streetlights at Main Intersections	5% Completion of Streetlights at Main intersections	R 5 000 000	R 5 000 000	R6 000 000	R 16 000 000	Own	Technical services
BSDT/8	Completion of Magotwaneng access road	Designs completed	% Completion of Magotwaneng access road	100% Completion of Magotwaneng access road	R 3 000 000	R0.00	R0.00	R 3 000 000	Own	Technical services
BSDT/9	Repairs and Maintenance and regravelling of Municipal Roads.	Rehabilitation of roads after damages	# of roads rehabilitated.	1 Rehabilitation of municipal roads. (Leboeng Access Road Phase 1)	R 3 000 000	R 3 000 000	R 10 941 160	R 16 941 160	Own	Technical services
		Rehabilitation of 2 roads per year	% Spent on Repairs and Maintenance and regravelling of various Municipal Roads *Turnaround time in	100% Spent Repairs and Maintenance and regravelling of Municipal Roads identified for Financial Year *30 working days	R 10 000 000	R 10 460 000	R 10 930 000	R 31 390 000	Own	Technical services
		potholes	fixing potholes from the identified date	Turnaround time in fixing potholes from the identified date						
BSDT/10	Maintenance of Traffic lights	Maintenance of Traffic lights.	Turnaround time in fixing traffic light from the date observed	30 working days Turnaround time in fixing traffic light from the date observed	R 4 000 000	R 4 184 000	R 4 372 280	R 12 556 280	Own	Technical services
BSDT/11	Maintenance of streetlights and high mast lights	Maintenance of streetlights and high mast lights	Turnaround time in fixing streetlights and high mast light from date reported	30 working days Turnaround time in fixing streetlights and high mast light from date reported	R 10 000 000.	R 10 460 000	R 10 930 000	R 31 390 000	Own	Technical services

315 | Page

Project No.	Project/Programme	Baseline	Performance Indicator	2024/25 Targets	Budget & Target			Overall Total	Source of funding	RESPONSIBLE DEPARTMENT
					2024/25	2025/26	2026/2027			
BSDT/12	Planning and design of Bulk Infrastructure for various townships	Design of bulk infrastructure for various	% Complete for design of Bulk Infrastructure for various townships	100% Bulk infrastructure completed for: Tubatse B, * Fetakgomo	R 5 000 000	R 0	R.0.0	R 5 000 000	Own	Technical services
	To Turious territorings	townships	·	Ext 1, * Burgersfort Ext 54,58,71&78, * Mashifane Ext 2 & 3.						
BSDT/13	Integrated Sports Precinct	Integrated Sports Precinct	% Completed for Integrated Sports Precinct	100% Design for Sports Precinct completed.	R 5 000 000	R 4 500 000	R 10 000 000	R 19 500 000	Own	Technical services
BSDT/14	Stormwater Canal	Design and construction of Stormwater Canal	%Design Construction of Praktiseer Stormwater Canal	100% Design and Construction of Praktiseer Stormwater Canal	R 2 000 000	R 0	R.0.0	R 2 000 000	Own	Technical services
BSDT/15	Planning and design of Burgersfort Ring Roads	Design for Burgersfort Ring Road	% complete for detail design report or Burgersfort Ring Road	100% detailed design report for Burgersfort Ring Road completed.	R 6 000 000	R0.00	R0.00	R 6 000 000	Own	Technical services
BSDT/16	Planning and design of Integrated Urban Roads and storm water	Design for Integrated Urban roads and storm water	% Detailed design report for Integrated urban Roads and Stormwater completed	100% detailed design report for Integrated Urban Roads and Stormwater completed	R 4 500 000	R 4 500 000	R 0.00	R9 000 000	Own	Technical services
BSDT/17	Energy Master Plan	Energy Master plan	% Complete of Energy Master Plan	100% completion of Energy Master Plan	R5 000 000	R0.00	R0.00	R5 000 000	Own	Technical services
BSDT/18	BFI Packaging	BFI Packaging	% Complete for BFI Application	Submission of BFI Application	R 5 500 00	R0.00	R0.00	R5 500 000	Own	Technical services
BSDT/19	Electricity distribution license	Electrification Master Plan	% Completed for Electrification Distribution License	100% Completed application for EDL	R 700 000	R0.00	R0.00	R 700 000	Own	Technical services
BSDT/20	Mashifane Park Sewer Reticulation	Development of Mashifane Park Services	% Complete on Sewer Reticulation service	100% Completion of Installation of Sewer Reticulation Service	R 29 000 000	R29 000 000	R1 000 000	R 59 000 000	Own//NDPG	Technical services

Project No.	Project/Programme	Baseline	Performance Indicator	2024/25 Targets	Budget & Target			Overall Total	Source of funding	RESPONSIBLE DEPARTMENT
					2024/25	2025/26	2026/2027			
BSDT/21	Mashifane Park electricity Reticulation	Planning, design and Installation of Electrification at Mashifane Park	% Complete on the Planning, design and installation of Electricity at Mashifane Park	10% progress on the planning, design and installation of Electricity at Mashifane Park	R 20 000 000	R0.00	R 0.00	R 0.00	Borrowing	Technical Services
BSDT/22	Mashifane Park Water Reticulation	Development of Mashifane Park Services	% Complete on installation of Water Reticulation Services at Mashifane Park ext 2 and 3	100% Completion of Construction of Mashifane Park Services.	R29 000 000	R29 000 000	R0.00	R58 000 000	Own/NDPG	Technical Services
BSDT/23	Installation of Services for Mafolo Park	Installation of Services for Mafolo Park	% Completion for Construction of Bulk Services at Mafolo Park	100% Installation of Bulk infrastructure and reticulation services	R 5 000 000	R0.00	R0.00	R 5 000 000	Own	Technical services
BSDT/24	Planning and design of electricity for various township	Planning and design of Electrification for Various townships	% completion of planning and design of Electrification of Appiesdoringdrai portions 9,10,11 &12, Fetakgoma Ext 1, Mafolo Park.	100% detailed design report for Electrification of Appiesdoringdrai, Fetakgomo Ext 1, Mafolo park completed	R15 000 000	R0.00	R0.00	R15 000 000	Own	Technical services
BSDT/25	Planning and Design of Burgersfort regional Library	Planning and design of Burgersfort regional Library	% Completion of Design for Burgersfort regional Library	100% designs for Burgersfort regional Library completed.	R700 000	R0.00	R0.00	R700 000	Own	Technical services
BSDT/26	Planning and Design of Burgersfort Intermodal facility	Inception report	% Completion of Design for Intermodal facility	20% Completion of Design for Burgersfort Intermodal facility.	R4 000 000	R 2 750 000	R 6 000 000	R 12 750 000	Own	Technical services
BSDT/27	Free Basic Electricity	2	# FBE campaigns held	2 FBE campaigns held	R 7 270 000	R 7 604 420	R7 946 619	R22 821 039	Own	

Project No.	Project/Programme	Baseline	Performance Indicator	2024/25 Targets	Budget & Target			Overall Total	Source of funding	RESPONSIBLE DEPARTMENT
					2024/25	2025/26	2026/2027			
		2000	# of Indigent households receiving FBE	2500 Indigent households receiving FBE						Technical services
Department	l tal projects									
BSDD/1	Development of access road at Malogeng Landfill site	Detail designs completed	% Construction in the development of access road at Malogeng Landfill site	100% Construction of access road at Malogeng Landfill site	R 1 500 000	R0.00	R0.00	R1 500 000	Own	Technical services
BSDD/2	Plannining and Design of Mphanama internal street	Feasibility study (scoping report)	% Planning and Design of Mphanama internal street	100%Completion of planning and Detailed Design of Mphanama internal street	R 700 000	R0.00	R0.00	R 700 000.00	Own	Technical services
BSDD/3	Construction of Gaselala Access road to Moshate	Design Completed	% Construction of Gaselala access road to moshate	0% Construction Gaselala Access road to moshate	R0.00	R0.00	R 21 000 000	R 21 000 000	own	Technical services
BSDD/4	Planning and design of Praktiseer integrated Roads and storm water (NMT).	New	% Planning and design of Praktiseer integrated Roads and storm water.	5% Planning of Praktiseer roads and stormwater	R 2 500 000	R 2 000 000	0.00	R 4 500 000	Own/NDPG	Technical services
BSDD/5	Planning and design of integrated Mapodile roads and storm water (NMT)	New	% Planning and design of integrated Mapodile roads and storm water	5% Planning and design of integrated Mapodile roads and storm water	R 2 000 000	R 3 000 000	R0.00	R 5 000 000	Own/NDPG	Technical services
BSDD/06	Construction of Stoking Road & stormwater	Design Completed	% Construction of Stoking Road & stormwater	100% Construction Stoking Road & stormwater	R0.00	R 21 000 000	R0.00	R 21 000 000	Own/MIG	Technical services

Project No.	Project/Programme	Baseline	Performance Indicator	2024/25 Targets	Budget & Target			Overall Total	Source of funding	RESPONSIBLE DEPARTMENT
					2024/25	2025/26	2026/2027			
BSDD/07	Planning and design of Access road to Moshate kgautswane	Feasibility study	% Planning and design of Access road to Moshate Kgautswane	100% Detailed design for access road to Moshate Kautswane	R 700 000	R0.00	R0.00	R 700 000	OWN	Technical services
BSDD/08	Planning and Design Access road to Moshate Makofane	Feasibility study	% Planning and design access road to Moshate Makofane	100% Detailed design access road to Moshate Makofane	R 700 000	R0.00	R0.00	R 700 000	OWN	Technical services
BSDD/09	Planning and Design Access Road to Moshate Ranto	Feasibility study	% Planning and design for access road to moshate Ranto	100% Detailed design access road to Moshate Ranto	R 700 000	R0.00	R0.00	R 700 000	OWN	Technical services
BSDD/10	Planning and design access road to Moshate Phasha Selatole	Feasibility study	% Planning and design access road to moshate Phasha Selatole	100% Detailed design access road to Moshate Phasha Selatole	R 700 000	R0.00	R0.00	R 700 000	OWN	Technical services
BSDD/11	Planning and design access road Moshate Ga-Kgoete	Feasibility study	%Planning and design access road Moshate Ga-Kgoete	100% Detailed design access road to Ga- Kgoete	R 700 000	R0.00	R0.00	R 700 000	OWN	Technical services
BSDD/12	Planning and design of Phiring Access Road	Feasibility study	% Planning and design of Phiring Access Road	100% Detailed design of Phiring Access Road	R 700 000	R0.00	R0.00	R 700 000	OWN	Technical services
BSDD/13	Planning and Design of Nkotsane Primary School Access Bridge	Feasibility study	% Planning and Design of Nkotsane Primary School Access Bridge	100% Detailed Design of Nkotsane Primary School Access Bridge	R 700 000	R0.00	R0.00	R 700 000	OWN	Technical services
BSDD/14	Closure of old Burgersfort Landfill Site	Fencing Completed	% Closure of old Burgersfort Landfill site	20% Closure of old Burgersfort Landfill Site	R 2 500 000	R 2 000 000	R3 000 000	R 7 500 000	OWN	Technical services
BSDD/15	Construction Penge transfer Station Phase 2	Construction Penge transfer Station Phase 1	% Construction of Penge Transfer Station Ph2	100% Construction of Penge Transfer Station	R 500 000	R0.00	R0.00	R 500 000	OWN	Technical services

Project No.	Project/Programme	Baseline	Performance Indicator	2024/25 Targets	Budget & Target			Overall Total	Source of funding	RESPONSIBLE DEPARTMENT
					2024/25	2025/26	2026/2027			
BSDD/16	Construction of Mphanama transfer station Phase 2	Construction of Mphanama transfer station 1	% Construction of Mphanama Transfer station Ph2	100% Construction of Mphanama Transfer Station	R 500 000	R0.00	R0.00	R 500 000	OWN	Technical services
BSDD/17	Planning and Design of Fetakgomo Extension 1 Township Development	Feasibility studies	% Planning and Design of Fetakgomo Extension 1 Township	100% Planning and Design of Fetakgomo Extension 1 Township Infrastructure Development	R 3 000 000	R 1 500 000	R0.00	R 4 500 000	OWN	Technical services
BSDD/18	Development of Malogeng Landfill Cell	New	% Planning and design of Malogeng Landfill Cell	100 % Planning and design of malogeng landfill cell	R 2 000 000	R1 000 000	R0.00	R 3 000 000	Own	Technical services
		Construction of Cell	% progress in construction of Malogeng Landfill Cell	20% Progress in planning and design of malogeng landfill cell						
BSDD/19	Planning and Design of Tidintijane Access bridge	Feasibility study	% Planning and Design of Tidintijane Access bridge	100% Detailed Design of Tidintitjane Access bridge	R 700 000	R0.00	R0.00	R 700 000	Own	Technical services
BSDD/20	Planning and Design of access of bridge to Shubushung	Feasibility study	% Planning and design of access bridge to Shubushung	100% Detailed design of access bridge to Shubushung	R 700 000	R0.00	R0.00	R 700 000	Own	Technical services
BSDD/21	Planning and design of Malomanye Access road	Feasibility study	% Planning and design of Malomanye Access road	100% Detailed design of Malomanye Access road	R 700 000	R0.00	R0.00	R 700 000	Own	Technical services
BSDD/22	Development of Vehicle pound	Development of Vehicle pound	% Development of vehicle pound.	100% Development of vehicle pound.	R 3 000 000	R 3 000 000	R0.00	R 6 000 000	Own	Technical services
BSDD/23	Planning and Design of Makubu Access road	New	% Planning and Design of Makubu Access road	100% detailed design of Makubu Access road	R 700 000	R0.00	R0.00	R 700 000	Own	Technical services

Project No.	Project/Programme	Baseline	Performance Indicator	2024/25 Targets	Budget & Target	Budget & Target			Source of funding	RESPONSIBLE DEPARTMENT
					2024/25	2025/26	2026/2027			
BSDD/24	Planning and design of Mokgotho Access road	New	% Planning and design of Mokgotho Access road	100% detailed design of Mokgotho Access road	R 700 000	R0.00	R0.00	R 700 000	Own	Technical services
BSDD/25	Planning and Design of Ga-Phala to Modubeng Access road	New	% Planning and Design of Ga-Phala to Modubeng Access road	100% detailed design of Ga-phala to Modubeng access road		R0.00	R0.00	R 700 000	Own	Technical services

4.1. Projects By Sector Departments

PROJECT NAME	PROJECT TYPE	TOTAL PLANNED CAPEX 2022/2023	TOTAL PLANNED CONNECTIONS 2022/2023
INFRASTRUCTURE PROJECTS ESKOM			
Malatjie SS	Infrastructure - Substation	R 5 198 204,19	
Ga-Mphethi Feederline Upgrade	Infrastructure - Line	R 4 236 986,72	
Ohrigstad-Rietvlei 22kV Feeder Split 17km Hare line	Infrastructure - Line	R 4 236 986,72	
Malatjie 132KV Loop-In	Infrastructure - Line	R 9 774 979,19	
Malatjie132KV Loop-Out	Infrastructure - Line	R 9 534 425,87	
Penge-Havercroft 132KV joining Line	Infrastructure - Line	R 5 679 543,74	
Electrification of Mashakaneng/Mabulela	infills	R TBA	49

4.1. Priority Electrification Projects For Fund Raising

Project name	Project type	Number of households	Cost per connection	2022/23 budget	Source Of Finding
Integrated	d electrification program (inep)				
1	Nkwana (Mashung and New Stand)	1 175	21 000	R24 675 000	DBSA FRONT LOADING/DMRE
2	Strydkraal	415	22 500	R 9 337 500	DBSA FRONT LOADING/DMRE
3	Ga Phala, Sehunyana, Malokela, Modubeng	425	22 500	R 9 562 500	DBSA FRONT LOADING/DMRE
4	Tjate	190	22 800	R 4 332 000	DBSA FRONT LOADING/DMRE
5	Ga-Mokgotho, Ga Motsana, Malepe, Moraba	205	21 000	R 3 305 000	DBSA FRONT LOADING/DMRE
6	Shakung	400	21 000	R 8 400 000	DBSA FRONT LOADING/DMRE
7	Mongatane, Makgopa, Mmadifahlane	980	21 000	R 20 580 000	DBSA FRONT LOADING/DMRE
8	Sedibaneng	600	21 000	R 12 600 000	DBSA FRONT LOADING/DMRE
9	Kgotlopong, Motlailane	1500	22 500	R 33 750 000	DBSA FRONT LOADING/DMRE
10.	Maapea (Hlololo and Dithole), France (Park)	1 500	R 21 500.00	R 32 250 000	DBSA FRONT LOADING/DMRE
4.	Habeng, Moshira, motloulela	800	R 21 500.00	R 17 200 000	DBSA FRONT LOADING/DMRE
8.	Electrification of Burgesfort ext 54, 58 and 717 & streetlights	543	21 500.00	R 10 860 000,00	DBSA FRONT LOADING/DMRE
9.	Planning and Design of New Energy Infrastructure project to build capacity	N/A	N/A	R 85 000 000.00	DBSA FRONT LOADING/DMRE
12.	Indigent Pilot Solar Project	1 700	R 9 000	R 15 300 000	Private funding partners (Mines)

Project name	Project type	Number of households	Cost per connection	2022/23 budget	Source Of Finding
Integrated	electrification program (inep)				
Total budge	et			R 287 452 000.00	

4.2. <u>Mobilisation and Raising of Additional Funds for Stalled Projects</u>

Project	Project/Programme	Baseline	Performance Indicator	Total cost	Source	Ward/s	Villages
No.							
BSDAF/1	Refurbishment of Ohrigstad	Refurbishment works	% Refurbishment of Ohrigstad Sports Complex	R 15 587 000.00	OWN/ other	01	
	Sports Complex.		Phase 2				
BSDAF/2	Refurbishment of	Refurbishment works	% Refurbishment of Radingwana Sports	R 16 545 015.00	OWN/ other	38	
	Radingwana Sports Complex		Complex Phase 2				
BSDAF/3	Rehabilitation of Motodi	Refurbishment works	% Refurbishment of Motodi Sports complex	R 21 000 000.00	OWN/other		
	sports complex						
BSDAF/4	Refurbishment of Mapodile	Refurbishment works	% Refurbishment of Mapodile Sports complex	R 11 000 000.00	OWN/other		
	Sports Complex						

4.2.2. Catalytic projects for BFI fundraising

ITEM NO	PROJECT NAME	Source of funding	ESTIMATED CONSTRUCTION COST + FEES	STATUS
1	Burgersfort Ring Road	BFI	R 476 034 007.97	Preliminary Design stage
2	Praktiseer integrated roads And Stormwater (including NMT)	NDPG	R 175 464 254.19	Feasibility study
3	Mapodile integrated Roads And Stormwater (Including NMT)	NDPG	R 116 014 323.09	Feasibility study
8	Burgersfort Inner ring road	BFI	R 292 999 006.55	Detailed design
10	Construction of 362 Rural Access bridges	BFI	R 1 380 023 762.91	Feasibility study
11	New Burgersfort Intermodal facility	BFI	R 345 000 000.00	Feasibility study
12	Burgersfort Sports precinct	BFI	R 375 936 969.38	Feasibility study
13	New Burgersfort landfill site	BFI	R 164 448 602.18	Feasibility study
	Subtotal for roads projects		R 3 461 920 926.27	
14	Development of Services at Mofolo Park	BFI	R 1 844 355 698.63	Feasibility study
15	Development of services at Mashifane Park ext 2 and 3	BFI	R 902 315 057.59	Feasibility study
	Development of services at Steelpoort Extensions		R 225 656 486.55	
	Development of Services at Ohrigstad		R 528 520 806.00	
16	Development of Services at Appiesdoringdrai	BFI	R 20 001 548.25	Feasibility study

Development of services at Fetakgomo Ext 1	R 455 334 205.77	
Development of services at Maleka development	R 63 418 665.59	
	R 7 541 523 394.65	

4. LOCAL ECONOMIC DEVELOPMENT & TOURISM OBJECTIVES: TO CREATE AN ENVIRONMENT THAT PROMOTES GROWTH, DEVELOPMENT THEREBY FACILITATING JOB CREATION AND INEQUALITY POVERTY (OUTPUT 03)

Project No	PROJECT/PROGRAMME	BASELINE	PERFORMANCE INDICATOR	2024/25 TARGETS	BUDGET & TARGET			OVERALL TOTAL	FUNDING SOURCES
			INDICATOR		2024/25	2025/26	2026/27		
				TOP-LAYER P	ROJECT	_	_		
LEDT/01	Facilitation of PSP /PPP for Agro processing master plan implementation	Old	/PPP for Agro processing master plan implementation (Fresh produce Market, Fertilizer and Abattoir Sourcing of PSP /PPP for agro-	4 PSP /PPP for Agro processing master plan implementation facilitated. (Fresh produce Market, Fertilizer blending and Abattoir Sourcing of PSP /PPP for agro -processing master plan implemented by 2025	R300 000	R313 800	R327 921	R 941 721	PSP/PPP
LEDT/02	Social Labour Plan Policy	old	-	1 Social Labour Plan Policy Developed by June 2025	R500 000	R0.00	R0.00	R 500 000	own

Project No	PROJECT/PROGRAMME	BASELINE	PERFORMANCE INDICATOR	2024/25 TARGETS	BUDGET & TAR	RGET		OVERALL TOTAL	FUNDING SOURCES
			INDICATOR		2024/25	2025/26	2026/27		
LEDT/03	LED mining support	New	LED mining support (SLPs and mining	1 LED mining support established. (SLPs and mining funding trust and NPC) by September 2025	R 1 5 00 000	R 1 567 500	R1 638 038	R 4 705 538	own
LEDT/04	Enterprise development strategy	New	# Enterprise Development strategy	1 Enterprise strategy developed by June 2025	R 500 000	R 0.00	R 0.00	R 500 000	own
LEDT/05	Strategic facilitation and support for SMME's with DFI	New	%Strategic facilitation and support for SMME's with DFI	100%Strategic and support for SMME's with DFI facilitated by June 2025	R 200 000	R 209 200	R 218 614	R 627 814	DFI/DTIC
LEDT/06	Strategic facilitation and support for SMMEs through public sector funding agencies	New	%Strategic facilitation and support for SMMEs through public sector funding agencies			R 523 000	R 456 535	R 1569 535	IDC/DTI
LEDT/07	Twining of LED programmes with other municipalities outside South Africa	New	outside South Africa	1 municipality outside South Africa twinned with on LED programmes by end June 2025		R 0.00	R0 .00	R800 000	own
LEDT/08	Create strategic partnerships with Institution of higher learning	1		100% MOU on strategic partnerships created with institution of higher learning by end June 2025	R0.00	R0.00	R0.00	R0.00	own
LEDT/09	FTLM Chamber of Commerce and Industries	old	Commerce and	2 FTLM chamber of commerce and industries engagement sessions held by June 2025	R400 000	R410 000	R450 000	R1 260 000	own

Project No	PROJECT/PROGRAMME	BASELINE	PERFORMANCE INDICATOR	2024/25 TARGETS	BUDGET & TA	RGET		OVERALL TOTAL	FUNDING SOURCES
					2024/25	2025/26	2026/27		
LEDT/10	Implementation of manufacturing and industrial master plan	Old	implementation from	2 projects implemented from the manufacturing and industrial master plan by end June 2025		R523 000	R546 535	R1 569 535	own
LEDT/11	Facilitation on transfer of Potlake Nature Reserve strategic Partnership	4	transfer of Potlake	strategic partnership with LEDET facilitated by June	R500 000	R0.00	R0.00	R 500 000	LEDT
LEDT/12	Partnership with SDA for implementation of integrated resource plan (De -Hoop)		Partnership with SDA for implementation of	integrated resource plan	R1 500 000	R 0.00	R0.00	R1 500 000	LEDT
LEDT/13	Strategic Partnership on Heritage and culture programmes	New	on Heritage and	2 Strategic Partnership on Heritage and culture Programme engagements by June 2025	R1 400 000	R1 464 400	R 1 530 298	R4 394 698	LEDT/DSAC
LEDT/14	Moshate battlefield trail feasibility study	Draft in Place	conducting Moshate	50% progress in conducting Moshate battlefield trail feasibility study by June 2025		R300 000	R200 000	R1 000 000	LEDT
LEDT/15	Investment Promotion Strategy implementation	Strategy in Place	# Investment Promotion Strategy implementation	1 Investment Promotion Strategy implementation by June 2025	R200 000	R0.00	R0.00	R200 000	LEDT
LEDT/16	Great Sekhukhune series	New	% Great Sekhukhune series	5% of Great Sekhukhune series facilitated by June 2025	R 2 500 000	R 3 000 000	R3 500 000	R 9000 000	LEDT

Project No	PROJECT/PROGRAMME	BASELINE	PERFORMANCE INDICATOR	2024/25 TARGETS	BUDGET & TAR	RGET		OVERALL TOTAL	FUNDING SOURCES
			INDIOATOR		2024/25	2025/26	2026/27		
LEDT/17	Feasibility study Mphanama Dam for tourism attraction	New	# Completion of Feasibility study Mphanama Dam for tourism attraction	Mphanama Dam for	R300 000	R 0.00	R 0.00	R300 000	LEDT
LEDT/18	Feasibility Study on Airport	New	# of Feasibility study completed	1 feasibility study completed by end of 30 June 2025	R 2 500 000	R 0.00	R 0,00	R 2 500 000	Own
LEDT/19	Feasibility study on Logistic Hub	New	# of Feasibility study completed	1 feasibility study completed by end of 30 June 2025.	R 2 500 000	R 0.00	R 0.00	R 2 500 000	Own
LEDT/20	Automative industrial park	New		1 Automative Industrial Park Initiative feasibility study completed.	R 0. 00	R 0.00	R 0,00	R 0.00	Own
LEDT/21	•	Tjate feasibility study	% Completion of Tjate Infrastructure designs	100% completion of the Tjate Designs and Construction Fencing.	R 1 500 000	R 1 000 000	R0	R 2 500 000	Own/ DSAC/Lottery

PROJECT NO.	PROJECT/PROGRA BA	ASELINE		2024/25 TARGETS	BUDGET & TARG	ET		OVERALL TOTAL	RESPONSIBLE DEPARTMENT
NO.	MINIC	INDICATOR			2024/25	2025/26	2026/27	IOIAL	DEFAITMENT
DEPARTMEN [®]	TAL PROJECTS								
LEDD/1	Development of 0 Fetakgomo Tubatse		%progress in the development of Fetakgomo Tubatse Unemployment database	100% the development of Fetakgomo Tubatse		R0.00	R0.00	R0.00	LEDT

PROJECT NO.	PROJECT/PROGRA B	BASELINE	PERFORMANCE INDICATOR		BUDGET & TAR	GET		OVERALL TOTAL	RESPONSIBLE DEPARTMENT
NO.	WWIL		INDICATOR		2024/25	2025/26	2026/27	TOTAL	DEFAINMENT
DEPARTMEN	ITAL PROJECTS								
	Unemployment Database			Unemployment Database by June 2025					
LEDD/2	LED forums	2		4 LED Forums held (mining, agriculture, local business SMMEs tourism) by June 2025		R324 260.00	R338 852.00	R973 112.00	LEDT
		1	# of Economic Summits Held	1 Summits Held (Local Economic Development Summit) by June 2025		R679 900.00	R 710 496.00	R2 040 396.00	LEDT
LEDD/3	Establishment of Innovation hub	fOld		4 initiatives for establishment of innovation hub by June 2025		R366 100.00	R382 575.00	R1 098 675.00	LEDT
LEDD/4	Incubation o previously funded Agr	New	# of previously funded Agri SMMEs Incubations	4 of previously funded Agri SMMEs Incubated by June 2025	R1 200 000.00	R1 255 200.00	R1 311 684.00	R3 766 884.00	EDT
	Local Farmers and	4		04 New Agricultural projects supported. by June 2025	R600 000.00	R627 600.00	R655 842.00	R1 883 442.00	LEDT
LEDD/5	Cooperatives Support			02 Agricultural Seminars facilitated by June 2025	R200 000.00	R209 200.00	R218 614.00	R627 814.00	LEDT

PROJECT NO.	PROJECT/PROGRA BASELINE MME	PERFORMANCE INDICATOR		BUDGET & TA	RGET		OVERALL TOTAL	RESPONSIBLE DEPARTMENT
		INDIO/TI OR		2024/25	2025/26	2026/27	TOTAL	DEI ARTIMERT
DEPARTMEI	NTAL PROJECTS							
LEDD/6	Street trading support new	# street trading business support	04 street trading business supported by June 2025	R350 000.00	R361 100.00	R382 575.00	R1 093 575.00	LEDT
LEDD/7	SMME'S business new support	# SMMEs business support	4 SMMEs business support by June 2025	R350 000.00	R361 000.00	R382 575.00	R1 093 575.00	EDT
LEDD/08	Local Business NEW Database	% progress on the compilation of local businesses database	100% progress in the compilation of updating local businesses database by June 2025.		R0.00	R0.00	R0.00	LEDT
LEDD/09	Business registration NEW outreach	% Business registration outreach	100% of Business Operating permit issued to local traders issued to traders as when requested by June 2025.		R156 900.00	R163 961.00	R 470 860	LEDT
Mining & Indu	ustrial Facilitation	1						
LEDD/10	Social Labour PlanDraft SLPP Policy	•	1 Fetakgomo Tubatse Social Labour Plan Policy Developed by June 2025		R0.00	R0.00	R0.00	LEDT
LEDD/11	Monitoring and ⁴ evaluation of Social Labour plans	# of Social Labour Plans reports generated	*4 Social Labour Plans reports generated and submitted to council by June 2025		R0.00	R0.00	R0.00	LEDT
LEDD/12	Project managementNew support on SLPs and mining funding trust and NPCs	generated on Project	2 Progress reports generated on Project management support on SLP and mining		R0.00	R0.00	R0.00	LEDT

PROJECT NO.	PROJECT/PROGRA MME	BASELINE	PERFORMANCE INDICATOR	2024/25 TARGETS	BUDGET & TA	RGET		OVERALL TOTAL	RESPONSIBLE DEPARTMENT
			INDIOATOR		2024/25	2025/26	2026/27	TOTAL	DEI ARTIMERT
DEPARTMEN	ITAL PROJECTS								
			and mining funding trust supported.	funding trust supported by June 2025					
.EDD/13	Alignment of IDP and Social Labour Plans	100%		100% of Alignment of Social Plans with the IDP Projects Community Needs by June 2025		R0.00	R0.00	R0.00	LEDT
	Stakeholder	20	Stakeholder Engagement	towards Mining Community		R52 300.00	R54 654.00	R156 954.00	LEDT
EDD/14	engagement	100%	Mining Community Interventions and Stabilization	100% of queries/complaints on Mining Community Interventions and Stabilization responded by June 2025					
.EDD/15	SLP Committee engagements	100%		100% Development in the Fetakgomo Tubatse IDP and SLP Committee by June 2025	R50 000.00	R52 300.00	R54 654.00	R156 954.00	LEDT
.EDD/16	Mining forums	4	I	2 Technical mining forums held by June 2025	R450 000.00	R470 700.00	R491 882.00	R1 412 582.00	LEDT
			# Mining Forums Held	2 Mining Forums held by June 2025					
.EDD/17	Facilitation of mining Training academy	2		2 Mining training academy engagements held by June 2025		R104 600.00	R109 307.00	R313 907.00	LEDT

PROJECT NO.	PROJECT/PROGRA B	BASELINE	PERFORMANCE INDICATOR	2024/25 TARGETS	BUDGET & TAI	RGET		OVERALL	RESPONSIBLE DEPARTMENT
					2024/25	2025/26	2026/27		
DEPARTMEN	ITAL PROJECTS							_	
LEDD/18	Development of mining community engagement framework	New	%Development of mining community engagement framework	100% mining community engagement framework developed	R250 000.00	R0.00	R0.00	R250 000.00	
Marketing and	d Tourism					·	·	·	
LEDD/19	Development Moshate battlefield trail	new	# of reports on development of Moshate battlefield trail	4 Report on development Moshate battlefield	R 0.00	R 0.00	R 0.00	R0.00	LEDT
LEDD/20	Strategic partnerships for POTLAKE nature reserve)		# facilitation of strategic partnership for POTLAKE nature reserve	1 Strategic partnership of Potlake nature reserve facilitated by June 2025		R0.00	R0.00	R0.00	LEDT
LEDD/21	Stakeholder engagement on Tjate heritage site	New	# of reports on stakeholder engagement for Tjate heritage site	4 reports on stakeholder engagements for Tjate heritage site by June 2025		R104 600.00	R109 307.00	R313 907.00	LEDT
		0	% development of heroes and heroines mural wall	100% in the development of heroes and heroines mural wall by June 2025		R470 700.00	R491 882.00	R1 412 582.00	LEDT
LEDD/22	Fetakgomo Tubatse Tourism Destination promotion		%Tourism Brochures and promotional materials	100% in the developed Tourism Brochures and promotional materials by June 2025		R313 800.00	R327 921.00	R941 721.00	LEDT
		4	Tubatse local tourism through	4 local tourism site promoted through alternative form of memorialization by June 2025.		R627 600.00	R655 842.00	R1 883 442.00	LEDT

PROJEC NO.	PROJECT/PROGRA	BASELINE	PERFORMANCE INDICATOR	2024/25 TARGETS	BUDGET & TARG	ET		OVERALL TOTAL	RESPONSIBLE DEPARTMENT
					2024/25	2025/26	2026/27		
DEPARTI	MENTAL PROJECTS					l			
		4	#Promotion of Fetakgomo Tubatse – hiking and camping site						
		4		4 Activities at FTLM Information Centre promoted by June 2025.		R418 400.00	R537 228.00	R1 355 628.00	LEDT

KPA 5: Financial Viability
Strategic Objective: "To Improve Overall Municipal Financial Management" (Output 06)

PROJECT	PROJECT/PROG	BASELINE	PERFORMANCE	2024/25TARGETS	BUDGET & TA	RGET		OVERALL TOTAL	RESPONSIBLE
NO.	RAMME		INDICATOR		2024/25	2025/26	2026/27		DEPARTMENT
TOP LAYER	PROJECTS BUDGE	T AND TREASURY							
BTOT/01	2025/26 Budget	31 May 2025	Submission of 2025/26 municipal budget to	2025/26 Municipal Budget submitted to council 31 May 2025	R0.00	R0.00	R0.00	R0.00	ВТО
			council by 31 May 2025	to Couricii 31 May 2023					
			Submission of 2024/25	2024/25 Adjustment municipal budget	R0.00	R0.00	R0.00	R0.00	BTO
		24 Feb 2025	municipal Budget	submitted to council by 24 February					
			Adjustment to council by	2025					
			24 February 2025						
		25 January 2025	Turnaround time on	2024/25 Mid-Year Report (s72)	R0.00	R0.00	R0.00	R0.00	BTO
			submission of 2024/25	submitted to the Mayor, National					
			Mid-Year Report (s72) to	Treasury & Provincial treasury by 25					
			the Mayor, National	January 2025					
			treasury & provincial						
			treasury by 25 January						
			2025						
			# of MFMA section (s52)	4 MFMA section (s52) Reports	R0.00	R0.00	R0.00	R0.00	BTO
		4 MFMA reports	reports submitted to the	submitted to the Mayor and Provincial					
			Mayor and Provincial	Treasury within 30 days after end of					
			Treasury within 30 days	each quarter					
			after end of each quarter						
		Long-term funding	# Development of long -	1 Developed and approved long-term	R4 000 0000	R 1 000 000	R0	R 5 000 000	ВТО
		plan	term financial plan and	financial plan and capital funding plan					
			capital funding plan						
		Rehabilitation of	% Opening of sinking fund	70% saving from refuse removal funds	R0.00	R0.00	R0.00	R0.00	ВТО
		landfill side	to ringfence funds set	set aside for rehabilitation of the					
			aside for rehabilitation of	landfill side					
			the landfill side						

PROJECT	PROJECT/PROG	BASELINE	PERFORMANCE	2024/25TARGETS	BUDGET & TA	RGET		OVERALL TOTAL	RESPONSIBLE
NO.	RAMME		INDICATOR		2024/25	2025/26	2026/27		DEPARTMENT
BTOT/02	Management of section 122	95% reduction in non-compliance matters	Reduction of maintenance of unqualified audit opinion and % Reduction in noncompliance matters	Maintenance of unqualified audit opinion and 100% Reduction in non-compliance matters	R0.00	R0.00	R0.00	R0.00	ВТО
		31 August 2024	Submission of reviewed 2024/25 Annual Financial Statements to Auditor General of South Africa by 31 August 2025	Reviewed Annual Financial Statements 2024/2025 submitted to Auditor General of South Africa by 31st August 2025	R3 000 000	R3 138 000	R 3 279 210	R 9 417 210	вто
BTOT/03	Measurement of Liquidity Norm	2:1 liquidity	Compliant ratio liquidity norm	Compliant cash coverage ratio Measured at 2:1	R0.00	R0.00	R0.00	R0.00	ВТО
BTOT/04	Revenue	90% Billed	% Billing vs revenue	75% Billing vs revenue collected	R 2 500 000	R2 615 000	R2 732 675	R7 847 675	ВТО
	Management	Revenue 31 March 2024	collected	Exciting revenue strategy reviewed by 31 March 2025	R0	R0	R0.00	R0.00	ВТО
BTOT/5	Implementation of Council resolutions	100% implementation of council resolutions	% Implementation of Council resolutions	100% Implementation of council's resolution by 30 June 2025	R0.00	R0.00	R0.00	R0.00	ВТО
BTOT/6	strategic risk management	80% implementation of risk management issues.	% implementation of strategic risk management issues	90% strategic risk management issues implemented by 30 June 2025	R0.00	R0.00	R0.00	R0.00	ВТО

PROJECT	PROJECT/P	BASELINE	PERFORMANCE	2024/2025 TARGETS	BUDGET & TA	RGET		OVERALL TOTAL	RESPONSIBLE
NO.	ROGRAMME		INDICATOR		2024/25	2025/26	2026/27		DEPARTMENT
DEPARTMENT	TAL PROJECTS E	BUDGET AND TREAS	SURY			•	•		
BTOD/01	Budget and Reporting	MFMA compliance reports	# of MFMA compliance reports submitted relevant stakeholders	12 Monthly Reports (s71) submitted to Mayor & provincial treasury within 10 working days after the start of each month	R0.00	R0.	R0.00	R0.00	ВТО
		Limpopo Provincial Treasury circular 2 reports	# Limpopo Provincial Treasury circular 2 reports submitted to Provincial Treasury by 20th of each month	12 Limpopo Provincial Treasury circular 2 reports submitted to Provincial Treasury by 20 th of each month	R0.00	R0.00	R0.00	R0.00	вто
		Bank Reconciliation	% Reduction of Bank Reconciling items after 30 days cut-off	100% reduction of reconciling items after 30 days after cut-off date (Month end)	R0.00	R0.00	R0.00	R0.00	ВТО
		Budget Report	# Early warning Budget Monitoring report	12 (Monthly) Early warning Budget Monitoring report to Directors	R0.00	R0.00	R0.00	R0.00	ВТО
		MSCOA implementation	% compliance with MSCOA	100% compliance with mSCOA	R 2 000 000	R 2 092 000	R 2 186 140	R 6 278 140	ВТО
BTOD/02	SCM Demand and Acquisition	# Quotation awarded Deviation report	% of quotations awarded to youth, women, and disability % reduction of deviations from procurement processes	30% of quotations awarded to youth, women, and disability 90% reduction of deviations from procurement processes	R0.00	R0.00	R0.00	R0.00	ВТО
		Demand Management Plan	% Compliance and implementation of Demand Management plan	90% Compliance and implementation of Demand Management plan					
		Tender appointment	Turnaround time on tenders' evaluation, adjudication, and appointment after closing advert	30-day appointment after closing of the tender					

PROJECT	PROJECT/P	BASELINE	PERFORMANCE	2024/2025 TARGETS	BUDGET & TA	ARGET		OVERALL TOTAL	RESPONSIBLE
NO.	ROGRAMME		INDICATOR		2024/25	2025/26	2026/27		DEPARTMENT
DEPARTMEN	TAL PROJECTS I	BUDGET AND TREAS	SURY						
		Issuance of	Turnaround time on	15-day issuance of order after					
		Purchases Orders	issuance of orders after	receiving of request from user					
			receiving of the request	department					
			from user department						
BTOD/03	SCM	Commitments	# Compilation of	4 commitments report compiled	R 5 300 000	R 4 97 800	R 4 700 201	R 14 498 001	ВТО
	Demand,	reports	commitments reports	i i					
	Logistics and	Vetting system	# of transversal vetting	1 of transversal vetting system	1				
	Acquisition		system procured	procured					
		Service Level	Turnaround time of service	30 days turnaround time after the					
		Agreement	level agreement (SLA)	acceptance of the awarded bidder					
				the SLA					
		Contract	Turnaround time for	5 months notification to user					
		Management	notifying user departments	departments prior the expiry of					
			about expiry existing of	contracts					
		Ormire Bresidens	contracts	A October the serferment Accessory					
		Service Providers Performance	# of Contract performance Assessment conducted	4 Contract performance Assessment conducted					
		Stock valuation	% compliance on minimum	50% compliance on minimum stock	-				
		Report	stock level and valuation	level					
BTOD/04	Expenditure	Statutory	% Compliance to statutory	100% compliance to statutory	R0.00	R0.00	R0.00	R0.00	ВТО
B10B/01	Management	payments	payments	payments within 7 day after month	110.00	1.0.00	110.00	110.00	
	ge	paye	Pay	end					
		Creditors Report	Turnaround time in payment	30 days turnaround time in payment	R0.00	R0.00	R0.00	R0.00	
			of creditors from date	of Creditors from date receipt of					
			receipt of invoice in Budget	invoice in Budget and Treasury					
			and Treasury Office	Office					
			# Compilation of	4 expenditure reports compiled	R0.00	R0.00	R0.00	R0.00	
			expenditure management	4 creditor payment capital					
			report	expenditure reports compiled					
				4 payroll reports compiled					

PROJECT	PROJECT/P	BASELINE	PERFORMANCE	2024/2025 TARGETS	BUDGET & TA	RGET		OVERALL TOTAL	RESPONSIBLE
NO.	ROGRAMME		INDICATOR		2024/25	2025/26	2026/27		DEPARTMENT
DEPARTMEN	TAL PROJECTS I	BUDGET AND TREA	SURY	•					
			% Cash back on retention account and retention register	100% cash back on retention account and retention register	R0.00	R0.00	R0.00	R0.00	
BTOD/05	Asset Management	80%	% Reduction of assets discrepancies	100% Reduction of assets discrepancies	R6 000 000	R 6 276 000	R 6 558 420	R 18 834 420	ВТО
		90%	% Infrastructure assets capitalized	100% infrastructure assets capitalized	R0.00	R0.00	R0.00	R0.00	
		30 days	Turnaround time in insuring assets after delivered to the municipality	30 days turnaround time in insuring assets after delivered to the municipality	R0.00	R0.00	R0.00	R0.00	
		100%	% Updated Assets Capital Work In Progress Register	100% Updated Assets Capital Work In Progress Register	R0.00	R0.00	R0.00	R0.00	
		4	#Updated Assts Register	4 Quarterly Updated Assets Register	R0.00	R0.00	R0.00	R0.00	
		4	# Implementation of Assets Maintenance plan	4 Quarterly Assets maintenance report	R0.00	R0.00	R0.00	R0.00	
					R8 700 000	R9 100 200	R9 509 709	R 27 309 909	ВТО
BTOD/06	Revenue Management	80%	%General and Supplementary Valuation Roll submitted to CFO	100% General and Supplementary Valuation Roll submitted to CFO					
		90%	Turnaround time in issuing clearance figures and clearance certificates	10 working day Turnaround time in issuing clearance figures and clearance certificates					
		30 days	Completion date in generation of indigent register	Indigent register submitted to council by 30 June 2024					
		100%	% Reduction of collectable debt book	30% reduction of collectable debt book					
		4	# of comprehensive revenue collection report submitted	4 comprehensive revenue collection reports submitted					

PROJECT	PROJECT/P	BASELINE	PERFORMANCE	2024/2025 TARGETS	BUDGET & TA	ARGET		OVERALL TOTAL	RESPONSIBLE
NO.	ROGRAMME		INDICATOR		2024/25	2025/26	2026/27		DEPARTMENT
DEPARTMEN	NTAL PROJECTS I	BUDGET AND TREAS	SURY						
BTOD/07	Accounting	Financial	# of preparation of Financial	4 Quarterly preparation of financial	R 3 000 000	R3 138 000	R3 279 210	R9 417 210	ВТО
	and Financial Reporting	Statements	Statements	statement submitted to Audit Committee					
		Post Audit action plan	% Implementation of post audit action plan	100% implementation of post audit action plan submitted to Audit Committee	R0.00	R0.00	R0.00	R0.00	
		AGSA Request For Information	Turnaround time in Submission of information to AGSA	submission of information to AGSA within 3 days of receiving the request.	R0.00	R0.00	R0.00	R0.00	
		Reduction of internal and external audit findings	% Progress in reduction of internal and external audit findings	100% progress in reduction of internal and external audit findings	R0.00	R0.00	R0.00	R0.00	
		Implementation of Audit & Performance committee	% Implementation of Audit & Performance committee resolutions	100% implementation of Audit & Performance committee resolutions	R0.00	R0.00	R0.00	R0.00	
		Consultancy reduction plan	Implementation of consultancy reduction plan	100% implementation of consultancy reduction plan	R0.00	R0.00	R0.00	R0.00	

KPA6 GOOD GOVERNANCE AND PUBLIC PARTICIPATION: STRATEGIC OBJECTIVE: "TO PROMOTE A CULTURE OF PARTICIPATORY AND GOOD GOVERNANCE "(OUTPUT 05)

Project	Project/Progr	Baseline	Performance	2024/2025Target	Budget & Targ	get		Overall Total	WARDS	VILLAGES	RESPONSIBLE
No.	amme		Indicator	s	2024/2025	2025/2026	2026/2027				DEPARTMENT
TOP LAYE	R PROJECTS INT	ERNAL AUDIT				· ·	_				
GGT/1	Internal Audit Projects conducted	27- Internal Audit projects	# of Internal Audit projects conducted	27- Internal Audit projects conducted	R3 500 000	R3 661 000	R3 825 745	R10 986 745	All	All	MM'S OFFICE
GGT/2	Review of Internal Audit strategic and governance frameworks	100% Review of Internal Audit strategic and governance frameworks	% progress in the Review of Internal Audit strategic and governance frameworks	100% Internal Audit strategic and governance frameworks reviewed by 30 June 2025	R0	R0	R0	R0	All	All	MM'S OFFICE
	Development of Internal Audit strategic plans	100% Development of Internal Audit strategy	% Development of Internal Audit strategy	100% Internal Audit strategy	R0	R0	R0	R0	All	All	MM'S OFFICE
l		100% Development of Internal Audit 3 year rolling Strategic plan	% Development of Internal Audit 3 year rolling Strategic plan	100% Development of Internal Audit 3 year rolling Strategic plan	R0	R0	R0	R0	All	All	MM'S OFFICE
GGT/3	Development of Internal Audit strategic plans	100% Internal Audit strategic plan	% progress in the development of Internal Audit strategic plan	100% development of Internal Audit strategic plan	R0	R0	R0	R0	All	All	MM'S OFFICE
GGT/4	Operational Clean Audit strategy	100% implementation of operational Clean Audit strategy	% progress in the implementation of operational Clean Audit strategy	100% operational Clean Audit strategy implemented by 30 June 2025	R0	R0	R0	R0	All	All	ALL DEPARTMENTS

Project	Project/Progr	Baseline	Performance	s 2024/2	Budget & Targe	et		Overall Total	WARDS	VILLAGES	RESPONSIBLE
No.	amme		Indicator	s	2024/2025	2025/2026	2026/2027				DEPARTMENT
GGT/5	Functionality of Audit and Performance committees	Review of Audit and Performance committees Charter	Turnaround time in the Review of Audit and Performance committees Charter	Review of Audit and Performance committees Charter by 30 June 2025	R 2098000	R2 194 000	R2 293 261	R 6 585 769	All	All	MM'S OFFICE
		Audit Committee reports Submitted to council	# of Audit Committee reports Submitted to council	4 Audit Committee reports Submitted to council by 30 June 2025	R0.00	R0.00	R0.00	R0.00	All	All	MM'S OFFICE
		Performance Committee reports Submitted to council	# Of Performance Committee reports Submitted to council	4 Performance Committee reports Submitted to council by 30 June 2025	R0.00	R0.00	R0.00	R0.00	All	All	MM'S OFFICE

Project	Project/Programme	Baseline	Performance	2024/2025	Budget & Tar	get		Overall	Wards	Villages	RESPONSIBLE
No.			Indicator	Targets	2024/2025	2025/2026	2026/2027	Total			DEPARTMENT
TOP LAY	ER PROJECTS: RISK										
GGT/6	Implementation of risk	100%	% progress in	100%	R 210 600.	R 220 288	R230 200	R661 088	All	All	MM'S OFFICE
	management	Implementation of	Implementation of	Implementatio							
	Frameworks	risk management	risk management	n of risk							
		Frameworks	Frameworks	management							
				Frameworks							
GGT/7	Implementation of	100%	% progress	100%	R 105 300	R 110 144	R 115 100	R 330 544	All	All	MM'S OFFICE
	Anti- fraud and	Implementation of	Implementation of	Implementatio							
	corruption	Anti- fraud and	Anti- fraud and	n of Anti- fraud							
	strategy/policy	corruption	corruption	and corruption							
		strategy/policy	strategy/policy	strategy/policy							
GGT/8	Development of	New	% progress in	100%	R 1000 000	R0	R 0	R1 000 0000	All	All	MM'S OFFICE
	institutional		Development of	Development							
			institutional	of institutional							

Project	Project/Programme	Baseline	Performance	2024/2025	Budget & Tar	get		Overall	Wards	Villages	RESPONSIBLE
No.			Indicator	Targets	2024/2025	2025/2026	2026/2027	Total			DEPARTMENT
	Compliance Framework		Compliance Framework	Compliance Framework							
GGT/9	Development of Municipal Crime prevention strategy	New	% progress in Development of municipal Crime prevention strategy	100% Development of municipal Crime prevention strategy	R500 000	R0.00	R0.00	R500 000	All	All	MM'S OFFICE
GGT/10	Implementation of business continuity management plan	50% implementation of business continuity management plan	% progress implementation of business continuity management plan	100% progress in the implementatio n of business continuity management plan by 30 June 2025	R 4 300 000	R 0.00	R0.00	R4 300 000	All	All	MM'S OFFICE
GGT/11	Development of Protection of personal information (POPI) strategy	New	% progress in Development of Protection of personal information (POPI) strategy	100% progress in Development of Protection of personal information (POPI) strategy	R250 000	R0	R0	R250 000.	All	All	MM'S OFFICE
GGT/12	Acquisition of Smart City Surveillance Cameras.	New	% progress in the acquisition of Smart City Surveillance Cameras	100% Acquisition of Smart City Surveillance Cameras	R 4 000 000	R3 000 000	R 3 000 000	R10 000 000	All	All	MM'S OFFICE

Project	Project/Program	Baseline	Performance	2023/2024 Targets	Budget & Targ	get		Overall Total	Wards	Villages	RESPONSIBLE
No.	me		Indicator		2024/2025	2025/2026	2026/2027				DEPARTMENT
TOP LAY	R COMMUNICATION										
GGT/13	Communications strategy	0	Turnaround time in the reviewal of Communication strategy	Review of the Communication strategy by 30 September 2024	R10 000	R10 460,	R10 931	R31 391	N/A	N/A	MM'S OFFICE
GGT/14	Production of newsletters	04 newsletters produced	# of newsletters produced	04 newsletters produced by 30 June 2025	R600 000	R627 600	R655 842	R1 883 442	N/A	N/A	MM'S OFFICE
GGT/15	Communications equipments	07 communication equipment's purchased (# of communication equipments acquired	51 communication equipments acquired,	R1 500 000	R1 500 000	R1 000 000	R4 000 000	N/A	N/A	MM'S OFFICE
GGT/16	Public relations	NEW	% Brand repositioning activities conducted	100% Brand repositioning activities conducted	R600 000	R627 600	R655 842	R1 883 442	N/A	N/A	MM'S OFFICE
GGT/17	Development of Broadband strategy	New	% Finalisation of broadband strategy	100% progress in the Finalisation of broadband strategy	R1 000 000	R0	R0	R1 000 000	N/A	N/A	MM'S OFFICE

	Project/programme	Baseline	Performance indicator	Target 2026/2027	Budget & target			Overall total	Wards	RESPONSIBLE
Project No					2024/25	2025/26	2026/27			DEPARTMENT
TOP LAYER LEG	GAL SERVICES									
GGT/18	Acquisition of	0	% progress in acquisition of	100% progress in the	R2 500 000.	R2 615 000	R2 735 290	R7 850 290.	All	MM'S OFFICE
	Additional Powers and		additional powers and	Acquisition of additional						
	Functions		Functions	powers and Functions						
GGT/19	Alignment of legal footprints	New	% progress in the Alignment of legal footprints (By-laws,	100% in the Alignment of legal footprints (By-laws,	R2 500 000.	R2 615 000.	R2 735 290.	R7 850 290	All	MM'S OFFICE
			policies and standard operating procedures)	policies and standard operating procedures)						

Project	Project/Programme		Performance Indicator	Target 2024/25	Budget & Target	:		Overall Total	WARDS	RESPONSIBLE
No.		Baseline			2024/25	2025/26	2026/27			DEPARTMENT
`TOP LAY	ER COMMUNITY DEVELOPM	MENT								
GGT/20	Development of security	New	% progress in the	100% progress in the	R 500 000.00	R0	R0	R 500 000.00	All	
	master plan		development of security	Development of security						
			master plan	master plan						
GGT/21	Implementation of waste	New	% progress in the	25%progress in the	R0	R0	R0	R0	All	COMMUNITY
	minimization strategy		implementation of waste	implementation of waste						DEVELOPMENT
			minimization strategy	minimization strategy						
GGT/22	Implementation of Air	New	% progress in	100% progress in the	R200 000.00	R0	R0	R200 000	All	COMMUNITY
	Quality by law		implementation of Air	implementation of Air						DEVELOPMENT
			Quality by law	Quality by law						
GGT/23	Implementation of	0	% progress in	100% Implementation of	R 200 000.00	R0.00	R0.00	R200 000	All wards	COMMUNITY
	crematoria and cemetery		Implementation of	crematoria and cemetery					Appies 25	DEVELOPMENT
	by-law		crematoria and cemetery	by-law						
			by-law							
GGT/24	Development of disaster	0	% Progress in the	100% development of					All wards	COMMUNITY
	management plan		development of disaster	disaster management		R0.00	R0.00	R350 000.00		DEVELOPMENT
			management plan	plan	R350 000					

Project	Project/Programme		Performance Indicator	Target 2024/25	Budget & Target			Overall Total	WARDS	RESPONSIBLE
No.		Baseline			2024/25	2025/26	2026/27			DEPARTMENT
GGT/25	Development of HIV/AIDS	0	% progress in the	100% Development of	R 200 000	R0.00	R0.00	R200 000	All	COMMUNITY
	Multisectoral plan		Development of	HIV/AIDS Multisectoral						DEVELOPMENT
			HIV/AIDS Multisectoral	plan						
			plan							
GGT/26	Establishment of one stop	25% for	% Progress in the	50% Establishment of	R1 000 000	R1 046 000	R1 093 070	R3 139 070	All Wards	COMMUNITY
	traffic stations	feasibility	establishment of one stop	one stop traffic station						DEVELOPMENT
		study	traffic station							
GGT/27	Development of HIV/AIDS	0	% progress in the	100% development of	R 300 000	R0.00	R0.00	R0.00	All	COMMUNITY
	response strategy		development of HIV/AIDS	HIV/AIDS response						DEVELOPMENT
			response strategy	strategy						

TOP LAYE	R : INFORMATION	N TECHNOLOGY									
GGT/28	Maintenance of FTLM Network (WAN and LAN) infrastructure.	4	# of Maintenance reports of FTLM Network (WAN and LAN) infrastructure compiled	4 Maintenance, reports on FTLM Network (WAN and LAN) infrastructure compiled.	R 7 752 800	R 7 900 229	R 8 255 739	R 23 708 768	N/A	N/A	CORPORATE SERVICES
GGT/29	IT Software Licences	5	# of IT software Licenses renewed	5 of IT software Licenses renewed	R5 000 000	R5 230 000	R5 465 350	R 15 695 350	N/A	N/A	CORPORATE SERVICES
GGT/30	Implementation of IT Systems Support	5 working days	Turnaround time in providing support in fixing IT Systems	5 working days turnaround time in r providing support in fixing IT Systems	R0	R0	R0	R0	N/A	N/A	CORPORATE SERVICES
GGT/31	Development of ICT Strategy.	New	% progress in the development of ICT Strategy.	100% progress in development of ICT Strategy.	R1 500 000	R0	R0	R1 500 000	N/A	N/A	

GGT/32	Acquisition of ICT equipments	4	# of time/s ICT equipments acquired	4 time/s ICT equipments acquired	R3 500 000	R 3 661 000	R 3 829 406	R10 990 405	N/A	N/A	CORPORATE SERVICES
GGT/33	Acquisition of Audio Visual (Hybrid) System in the Municipal Chambers	New	% progress in acquisition of Audio Visual (Hybrid) System in the Municipal Chambers	100% progress in acquisition of Audio Visual (Hybrid) System in the Municipal Chambers	R 4 000 000	R 1 000 000	R 1 500 000	R 6 500 000	N/A	N/A	CORPORATE SERVICES
PUBLIC PA	ARTICIPATION								L		
GGT /34	Public Participation	20%	# Development of public participation Policy	1 Public participation Policy Developed	R 200 000.	R0	R0	R 200 000.	All wards	All villages	CORPORATE SERVICES
GGT/35	Ward committee support	4 consolidated ward committee reports submitted to Council.	# of consolidated ward committee reports submitted to council	4 consolidated ward committee reports submitted to Council.	R0.00	R0.00	R0.00	R0.00	N/A	N/A	CORPORATE SERVICES

Project No.	Project/Progra	Baseline	Performance	2024/2025Tar	Budget & Taro	get		Overall Total	WARDS	VILLAGES	RESPONSI
	mme		Indicator	gets	2024/2025	2025/2026	2026/2027				BLE DEPARTME NT
	TAL PROJECTS: IN	TERNAL AUDIT									
GGD/01	Internal Audit Projects conducted	30- Internal Audit projects to be conducted and completed 30- Internal Audit projects to be conducted and completed	# of Internal Audit projects to be conducted and completed # of Internal Audit reports submitted to Audit and Performance Committee	27- Internal Audit projects to be conducted and completed 25- Internal Audit reports submitted to Audit Committee	R0.00	R0.00	R0.00	R0.00	All	All	MM'S OFFICE
GGD/02	Functionality of Audit and Performance committee	4 Audit Committee meetings held 4 Performance Committee meetings held	# of Audit Committee meetings held # of Performance Committee meetings held	4 Audit Committee meetings held 4 Performance Committee meetings held	R0.00	R0.00	R0.00	R0.00	All	All	MM'S OFFICE
GGD/03	Follow up on Audit implementation plans	4	# of External Audit Follow-up conducted # of Internal Audit Follow-up conducted	3 External Audit Follow- up conducted 4 Internal Audit Follow- up conducted	R0.00	R0.00	R0.00	R0.00	All	All	MM'S OFFICE

Project	Project/Programm	Baseline	Performance	2023/2024	Budget & Targ	jet		Overall Total	Wards	Villages	RESPONSIBLE
No.	е		Indicator	Targets	2024/2025	2025/2026	2026/2027				DEPARTMENT
DEPARTM	ENTAL PROJECTS: RI	SK									
GGD/04	Implementation of risk management policy and strategy.	4 risk assessment facilitated	# of risk assessment facilitated	4 risk assessment facilitated	R 210 600.	R 220 288	R230 200.	R 661 088.	All	All	MM'S OFFICE
		4 Risk Management Committee Meetings held	# of Risk management committee meetings held	4 Risk Management Committee Meetings held	R 116 730.	R122 100.	R127 594.	R 366 424.	All	All	
		4 risk management reports submitted to Audit committee	# of risk management reports submitted to Audit committee	4 risk management reports submitted to Audit committee	R0.00	R0.00	R0.00	R0.00	All	All	
		3 reports on progress made on the implementation of action plans produced	# of reports produced on the progress made in the implementation of identified action Plans to mitigate risks.	3 reports on progress made on the implementatio n of action plans produced	R0.00	R0.00	R0.00	R0.00	All	All	
GGD/06	Implementation of Anti- fraud and corruption strategy/policy	4 reports produced on reported fraud & corruption cases produced through Hotline or internal.	# of reports produced on reported fraud & corruption cases.	4 reports produced on reported fraud & corruption cases produced through Hotline or internal.	R0.00	R0.00	R0.00	R0.00	All	All	MM'S OFFICE

Project	Project/Programm	m Baseline	Performance	1 11 1	Budget & Targ	jet		Overall Total	Wards	Villages	RESPONSIBLE
No.	е		Indicator	Targets	2024/2025	2025/2026	2026/2027				DEPARTMENT
		2 Anti-Fraud corruption a security awarene campaigns facilitated	nd and corrup		R 105 300.00	R 110 143.80	R 115 100.27	R 330 5 44 .07	All	All	
		3	of # of reports nd investigations ed conducted	•	R500 000.00	R 523 000.00	R 546 535 .00	R1 569 535 .00	All	All	
GGD/07	Appointment of Ris support ar Forensic Investigators Consultants	· ·	ers # of Ser Providers	vice 5 Service providers appointed	R1 500 000.00	R 1 569 000 .00	R1 639 605 .000	R 4 708 605 .00	All	All	MM'S OFFICE
Project	Project/Progra	Baseline	Performance	2022/23 Targets	Budget & Targ	jet	•	Overall Total	WARDS	VILLAGI	RESPONSIBL
No.	mme		Indicator		2022/23	2023/24	2024/25			S	E DEPARTMEN T
	ENTAL PROJECTS		-		D 0 000 000	D0 400 000	D0 070 040	T DO 117 010	21/4	21/4	1440 055105
GGD/08	Advertisement	,	Turnaround time in placing adverts	7 days turnaround time in placing adverts from end user department	R 3 000 000	R3 138 000.	R3 279 210.	R9 417 210.	N/A	N/A	MM'S OFFICE
GGD/09	Marketing and branding	Calendars, Gazebos and	# of marketing and branding materials procured	1000 Diaries, 5000 Calendars, 4 Gazebos and 4 banners, 1000 Posters, 1000 Flyers 5000 Folders	R 2 600 000	R 2 719 600.	R 2 841 982.	R8 161 582.	N/A	N/A	MM'S OFFICE

Project	Project/Program	m Baseline	Performance	2023/2024	Budget & Tar	get		Overall Total	Wards	Villages	RESPONSIBLE
No.	е		Indicator	Targets	2024/2025	2025/2026	2026/2027				DEPARTMENT
		,		, 19 Signage , vehicle branding							
GGD/10	Public media	12 media statements released Advertorials	# of media statements	12 media statements released Advertorials	R 1 000 000.	R 1 046 000.	R 1 093 070.00	R3 139 070.	N/A	N/A	MM'S OFFICE
GGD/11	Customer care	Completion date of the customer care survey	Customer care survey report	30 September 2024 Completion date of the customer care survey	R 500 000	R523 000.	R546 535.00	R1 569 535.	N/A	N/A	MM'S OFFICE
GGD/12	Intergovernmen tal relations	4 Intergovernmental Relation meetings organized	# of Intergovernment al Relation meetings organized	4 Intergovernmental Relation meetings organized by 30 June 2024	R100 000	R104 600,	R109 307,	R313 907,	N/A	N/A	MM'S OFFICE
GGD/13	Media networking	2 media networking sessions organized	# of media networking sessions organized	4 media networking sessions organized by 30 June 2024	R300 000	R313 800,	R327 921,00	R941 721,	N/A	N/A	MM'S OFFICE
GGD/14	Batho Pele initiatives	3 initiatives conducted on revival of customer care mechanisms (Establishment of call Centre, 2 Batho Pele forums)	# customer care mechanism revival initiatives conducted	4 customer care mechanisms revival initiatives conducted by 30 June 2024 , 4 Batho Pele forums	R500 000	R523 000,	R546 535,	R1 569 535,	N/A	N/A	MM'S OFFICE
GGD/15	Functionality of Municipal Call centre	Established Call Centre	# Number of reports produced on functionality of Smart Call center	4 of reports produced on functionality of Smart Call center	R3 500 000	R3 000 000	R2 500 000	R9 000 000	N/A	N/A	MM'S OFFICE

Project	Project/Programm Baseline		Performance		Budget & Tar	get		Overall Total Wards	Villages	RESPONSIBLE	
No.	е		Indicator	Targets	2024/2025	2025/2026	2026/2027				DEPARTMENT
GGD/16		New	# of marketing	1sponsorship			D= 0=4 400	504 000 400	N/A	N/A	MM'S OFFICE
	development		sponsorship	concluded		R7 315 000	R7 651 490	R21 966 490			
	and marketing		concluded		R7 000 000						

		Project/programme	Baseline	Performance indicator	Target 2026/2027	Budget & target			Overall total	Wards	RESPONSIBLE	
ı	Project No					2024/25	2025/26	2026/27			DEPARTMENT	
Ī	DEPARTMENTAL LEGAL SERVICES											
	GGD/16	Review of service level	05	% review of service level	100% review of service level	R2 000 000.	R2 092	R2 186	R 6 278 140.	All	MM'S OFFICE	
		agreements		agreements	agreements		000.	140.				

Project	Project/Programme		Performance	Target 2024/25	Budget & Targe	t		Overall Total	WARDS	RESPONSIBLE
No.		Baseline	Indicator		2024/25	2025/26	2026/27			DEPARTMENT
DEPARTM	ENTAL ENVIRONMENT, W	ASTE & RECREATION	AL							
GGD/17	Establishment of Steelpoort hazardous Landfill site through Public Private	25% of feasibility study conducted	%progress in the establishment of New Steelpoort landfill site	50% progress in the establishment of new Steelpoort landfill site by 30 June 2025	R 3 000 000	R0	R0	R3 000 000	31 Steelpoort	COMMUNITY DEVELOPMENT
GGD/18	Partnership (PPP) Establishment of New Burgersfort Landfill site	0	% progress in the establishment of the New Burgersfort Landfill Site	50% progress in the establishment of the new Burgersfort Landfill site.	R1 000 000	R0	R0	R1 000 000	All	COMMUNITY DEVELOPMENT
GGD/19	Establishment of recycling facilities	25% (feasibility study)	% progress in the establishment of Recycling Facilities	25% progress in the establishment of Recycling Facilities	R 500 000	R522 500.	R546 012.	R1 568 512.	31 Steelpoort	COMMUNITY DEVELOPMENT
GGD/20	Implementation of climate change and adaptation strategy	New	% Implementation of climate change and adaptation strategy	25% climate change and adaptation strategy implemented by 30 June 2025	R 500 000.	R 523 000.	R 547 058	R1 560 .	All	COMMUNITY DEVELOPMENT

Project	Project/Programme		Performance	Target 2024/25	Budget & Targe	t		Overall Total	WARDS	RESPONSIBLE
No.		Baseline	Indicator		2024/25	2025/26	2026/27			DEPARTMENT
GGD/21	Assessment of Integrated Waste Management (IWMP)	25% progress in the assessment of Integrated Waste Management (IWMP)	% progress in the assessment of Integrated Waste Management Plan (IWMP)	25% progress in the assessment of Integrated Waste Management Plan (IWMP) by 31 December 2025	R 100 000.	R 104 600.	R 109 307.	R 313 907.	All	COMMUNITY DEVELOPMENT
GGD/22	Units receiving weekly service refuse removal	11 500 units (Households, Business and government facilities services	# of units receiving weekly refuse removal services	11 500 units (Households, Business and government facilities) receiving weekly refuse removal services	R0	R0	R0	R0	01, 02, 13, 18, 30, 31, 36	COMMUNITY DEVELOPMENT
GGD/23	Landfill audits conducted	16 Internal Landfill audits conducted 06 External landfill Audits conducted	# of landfill audits conducted	08 Internal Landfill audits conducted by 30 June 2025 03 External landfill Audits conducted by 30 June 2025	R1 000 000	R1 010 266	R1 055 728	R3 065 994	18, 34	COMMUNITY DEVELOPMENT
GGD/24	ADHOC waste management services	7 X Adhoc waste management services conducted	# of villages receiving Adhoc waste collection:	10 villages receiving Adhoc waste collection services	R3 000 000	R2 194 508	R 2 293 261	R7 487 769	2,3,5,14,16 ,20, 21, 27,29, 31	COMMUNITY DEVELOPMENT
GGD/25	ADHOC cleaning services	New	# of villages receiving cleaning services	10 villages receiving cleaning services						
GGD/26	Transfer station	0	# of transfer stations established	02 transfer stations established	R0	R0	R0	R0	1, 7	COMMUNITY DEVELOPMENT
GGD/27	Provisioning of Skip bins	80	# 6m³Skip Bins provisioned	30 X 6m³ skip bins provisioned	R1 000 000.	R500 000.	R0.	R1 500 000		COMMUNITY DEVELOPMENT
GGD/28	Contracted refuse removal services	05 Areas receiving contracted refuse removal services. (Burgersfort, Praktiseer &	# of Areas receiving contracted refuse removal services	05 Areas receiving contracted refuse removal services.	R18 000 000.	R18 828 000	R19 675 260	R56 503 260	01, 02, 13, 18, 31	COMMUNITY DEVELOPMENT

Project	Project/Programme		Performance	Target 2024/25	Budget & Targe	t		Overall Total	WARDS	RESPONSIBLE
No.		Baseline	Indicator		2024/25	2025/26	2026/27			DEPARTMENT
		Ohrigstad, Steelpoort & Mapodile)		(Praktiseer, Steelpoort, Mapodile, Ohrigstad & Burgersfort)						
GGD/29	Management of landfill sites	1x landfill site managed.	# of landfill site managed	1x landfill site managed	R5 262 250	R5 499 051	R5 504 314	R16 265 615	34	COMMUNITY DEVELOPMENT
GGD/30	Repairs & Maintenance of landfill site weighbridge	01 landfill site weighbridge maintained	# of landfill site weighbridge maintained	01 landfill site weighbridge maintained (Malogeng)						
GGD/31	Provisioning of refuse working tools	650 Refuse working tools provisioned.	# of refuse working tools provisioned	1000 Refuse working tools provisioned.	R1 000 000.0 0	R1 046 000. 00	R1 094 116	R3 140 116	All wards	COMMUNITY DEVELOPMENT
GGD/32	Provisioning of concrete street bins	150 concrete street bins provisioned	# of concrete street bins provisioned	60 concrete street bins provisioned	R629 400.	R658 352.	R687 978.	R1 975 730.	01, 18, 31, 36, 13, 35, 03, 34	COMMUNITY DEVELOPMENT
GGD/33	Pilot project for the extension of waste management services to rural areas	04 x rural areas for pilot projects on waste collection (Lerajane & Praktiseer Ext 2 &3, Mashifane Park)	# of rural areas for pilot project on waste collection	2 x rural areas for pilot projects on waste collection (Ga-Mampuru, Ga Makofane)	R 110 460	R115 541	R120 740	R346 741.	06,15,29,3 0,37,39	COMMUNITY DEVELOPMENT
GGD/34	Cleaning of Towns	04 towns receiving cleaning services (Burgersfort, Ohrigstad Steelpoort & Apel)	# of towns receiving cleaning services	04 towns receiving cleaning services (Burgersfort, Ohrigstad Steelpoort & Apel)	R15 000 000	R15 690 000	R16 396 050	R47 086 050	01,18,31,3	COMMUNITY DEVELOPMENT
GGD/35	Provisioning of waste management fleet	08	# of waste management fleet provisioned	02 waste management fleet provisioned	R0	R7 500 000	R15 000 000	R22 500 000	All	CORPORATE / TECHNICAL SERVICES (MIG)

Project	Project/Programme	Baseline	Performance	Target	Budget & Targe	t		Overall Total	Wards	RESPONSIBLE
No.			Indicator	2024/25	2024/25	2025/26	2026/27			DEPARTMENT
DEPARTM	MENTAL PROJECT CEI	METERIES AND PARI	KS							
GGD/36	Repairs & Maintenance of cemeteries	5 x municipal cemeteries maintained (Sebidikane, Praktiseer, Ohrigstad, Penge, Mapodile & Appiesdooringdraa i)	# of municipal cemeteries maintained	5 x municipal cemeteries maintained (Sebidikane, Praktiseer, Ohrigstad, Penge, Mapodile & Appiesdooringdraai)	R 600 000.	R 627 600.	R 655 842	R 1 883 442.	01, 02, 13, 16, 18, 31, Sebidikane, Praktiseer, Ohrigstad, Penge Mapodile & Appiesdooringdraai)	COMMUNITY DEVELOPMENT
GGD/37	Feasibility study for Apel Regional cemetery	0	# of Feasibility study for Apel regional cemetery completed	1 Feasibility study of Apel regional cemetery completed	R1 000 000.	R0.00	R0.00	R1 000 000.	37 Apel	COMMUNITY DEVELOPMENT
GGD/38	Planting of trees	200 trees planted	# of trees planted	100 trees planted	R367 150	R384 039.	R401 321.	R1 152 510.	02, 03, 13, 16, 18, 31,	COMMUNITY
GGD/39	Planting of flowers	200 flowers planted	# of flowers planted	100 flowers planted					35, 36	DEVELOPMENT
GGD/40	Repairs & Maintenance of recreational parks	03 recreational parks maintained.	# of Recreational parks maintained	03 recreational parks maintained.	R600 238.	R627 600	R655 842	R1 883 442	02, 03, 13, 16, 18, 31, 35, 36	COMMUNITY DEVELOPMENT
GGD/41	Establishment of new recreational Park	03	# of recreational park established	02 recreational park established	R500 000	R0	R0	R500 000	01 & 02	COMMUNITY DEVELOPMENT
GGD/42	Eradication of alien plants	50	# of alien plants eradicated	100 alien plants eradicated	R 200 000.	R209 200.	R218 614.	R627 814.	All	COMMUNITY DEVELOPMENT
GGD/43	Cemetery Management System	0	% Progress in the Implementation of Cemetery Management System	50% progress in the Implementation of Cemetery Management System	R150 000.	R 156 900.	R163 960.	R470 860.	All	COMMUNITY DEVELOPMENT

Project No.	Project/Program	Baseline	Performance	Target 2024/25	Budget & Targ	get		Overall Total	Wards	RESPONSIBLE
	me		Indicator		2024/25	2025/26	2026/27			DEPARTMENT
DEPARTME	NTAL PROJECT CO	OMMUNITY SAFETY	1							
GGD/44	Enforcement of Traffic laws	12	# Traffic Law enforcement activities conducted	12 Traffic Law enforcement activities conducted	R0.00	R0.00	R0.00	R0.00	All Wards	COMMUNITY DEVELOPMENT
GGD/45	Implementation of Traffic Management by- law	New	% progress in the implementation of Traffic Management by-law	25% progress in the implementation of Traffic Management by-law	R100 000	R104 600	R109 307	R313 907	All wards	COMMUNITY DEVELOPMENT
GGD/46	Establishment of one stop traffic stations	25% for feasibility study	% Progress on establishment of one stop traffic station	50% Progress on establishment of one stop traffic station	R1 000 000.	R 1 046 000.	R1 093 070.	R 3 139 070.	All Wards	COMMUNITY DEVELOPMENT
GGD/47	Coordination of community development fora	06 fora coordinated (Transport, Community Safety , Disaster Advisory, Disaster Tech, Sports Confederation, Art and Culture Advisory, Environmental)	# of community development fora coordinated	07 fora coordinated (Transport, Community Safety , Disaster Advisory, Disaster Tech, Sports Confederation, Art and Culture Advisory, Environmental, LAC Tech)	R 46 636	R49 248	R51 956	R147 840	All Wards	COMMUNITY DEVELOPMENT
GGD/48	Awareness campaigns	04 awareness campaigns conducted (Road safety, Thusong Service, Environmental	# of awareness campaigns conducted	04 awareness campaigns conducted (Road safety, Thusong Service, Environmental and Disaster Awareness)	R 104 900.	R109 725.	R114 663.	R329 288.	All Wards	COMMUNITY DEVELOPMENT

	1	1		1		1	·	1		
		and Disaster								
		Awareness)								
GGD/49	Calibration of Traffic devices	07 traffic devices calibrated	# of traffic devices calibrated	07 traffic devices calibrated	R220 919.	R 231 081.	R241 480.	R693 481.	All Wards	COMMUNITY DEVELOPMENT
GGD/50	Turn Key solution for supply installation of Mabopo (VTS)	01	# of additional licensing equipment provisioned	01 additional licensing equipment provisioned	R 1 000 000.	R2 000 000.	R0	R3 000 000	36	COMMUNITY DEVELOPMENT
GGD/51	Implementation of Integrated Transport Plan (ITP)	New	% progress in the Implementation of Integrated Transport Plan (ITP)	25% progress in the Implementation of Integrated Transport Plan (ITP))	R 300 000.	R 313 800.	R327 921.	R 941 721.	All Wards	COMMUNITY DEVELOPMENT
GGD/52	Provisioning of traffic official uniform	traffic uniform purchased. (32 each of trousers, shirts, jackets, jerseys, shoes, socks, caps, ties, belts, reflective coats jackets, raincoats)	# of traffic official uniform purchased	500 official traffic uniform purchased. (32 each of trousers, shirts, jackets, jerseys, shoes, socks, caps, ties, belts, reflective coats jackets, raincoats)	R1 500 0.	R1 569 000.	R1 639 605	R4 708 605.	All Wards	COMMUNITY DEVELOPMENT
GGD/53	Coordination of community development services	04 community development services coordinated. (Traffic stations and Thusong Service Centers)	# of community development services coordinated	04 community development services coordinated. (Traffic stations and Thusong Service Centers)	R0.00	R0.00	R0.00	R0.00	All Wards	COMMUNITY DEVELOPMENT
GGD/54	Provisioning of additional Traffic	0	% progress in the provisioning of traffic	100% progress in the provisioning of traffic	R 526 500.	R0	R0	R 526 500.	All Wards	COMMUNITY DEVELOPMENT

	Management Solution		management solution	management solution (Apel)						
GGD/55	Implementation of the findings	50% implementation of Transport Inspectorate Unit finding submitted to the municipality	% implementation Transport Inspectorate Unit finding submitted to the municipality	75% implementation of Transport Inspectorate Unit finding submitted to the municipality	R0.00	R0.00	R0.00	R0.00	13, 18, 31, 36	COMMUNITY DEVELOPMENT
GGD/56	Installation of Fixed Speed Cameras	0	# Installed Fixed Speed Cameras in Burgersfort Town by 30 June 2025	2 X Installed Fixed Speed Cameras in Burgersfort Town by 30 June 2025	R1 500 000.	R0	R0	R1 500 000.	18 & 31	COMMUNITY DEVELOPMENT

Project No.	Project/Program	Baseline	Performance	Target 2024/2025	Budget & Targ	et		Overall Total	Wards	RESPONSIBLE
	me		Indicator		2024/25	2025/26	2026/2027			DEPARTMENT
DEPARTME	NTAL PROJECT: DIS	SASTER MANAG	SEMENT			<u>.</u>				
GGD/57	Development of	0	% Development	25% Development					All Wards	COMMUNITY
	Disaster		of Disaster	of Disaster						DEVELOPMENT
	Management		management	management						
	Center		center	center						
	(Feasibility				R 500 000.	R0.00	R0.00	R 500 000.		
	study)									
GGD/58	Establishment of	New	# of ward based	39 of ward-based					All Wards	COMMUNITY
	ward-based		al Disaster	al Disaster						DEVELOPMENT
	disaster		Management	Management						
	management		Committees	Committees						
	committees		established	established	R50 000.	R52 300.	R54 653.	R156 953.		
GGD/59	Training of	New	# of disaster	03 disaster				R 500 000.	All wards	COMMUNITY
	disaster		management	management		R0.00	R0.00			DEVELOPMENT
			committee		R 500 000.					

Project No.	Project/Program	Baseline	Performance	Target 2024/2025	Budget & Targ	et		Overall Total	Wards	RESPONSIBLE
	me		Indicator		2024/25	2025/26	2026/2027			DEPARTMENT
DEPARTME	NTAL PROJECT: DIS	SASTER MANAG	EMENT							
	management committees		training conducted	committee training conducted						
GGD/60	Provisioning of disaster relief material	New	% Progress of disaster relief material provisioned	100% progress of disaster relief material provisioned	R2 209 194.	R 2 310 816.	R2 414 803.	R6 934 814.	All Wards	COMMUNITY DEVELOPMENT
GGD/61	Implementation of policies	New	# of Policies implemented	04 policies implemented (Procedure manual for community facilities, paupers' burial, disaster relief and library policy)	R0.00	R0.00	R0.00	R0.00	All Wards	COMMUNITY DEVELOPMENT
GGD/62	Development of animal pound	25% (feasibility study)	% Progress in the development of animal pound	25% progress in the development of animal pound	R 300 000.	R0	R0	R 300 000.	All wards	COMMUNITY DEVELOPMENT
GGD/63	Conducting of pauper's burials	100% of qualifying paupers burials conducted	% of qualifying paupers burials conducted	100% of qualifying paupers burials conducted	R 300 000.	R313 800.	R327 921.	R941 721.	All Wards	

Project No.	Project/Programme	Baseline	Performance	Target	Budget & Target	t		Overall Total	Wards	RESPONSIBLE
			Indicator	2024/2025	2024/25	2025/26	2026/27			DEPARTMENT
DEPARTMEN	NTAL PROJECT: SPORT	S ARTS AND CUL	TURE			•	<u>'</u>			
GGD/64	Sport, Arts, and culture programs	10	# of Sport, Arts, and culture programs conducted	8x sport, art, and culture programmes conducted	R 1 049 000.	R 1 097 254	R 1 146 630	R 3 292 884	All Wards	COMMUNITY DEVELOPMENT
GGD/65	Development of Sport, arts and culture Strategy	0	% Progress in the Development of Sport arts and culture Strategy	100% Development of Sport, arts and culture Strategy	R 350 000.00	R366 100.	R382 574.	R1 098 674.	All Wards	COMMUNITY DEVELOPMENT
GGD/66	Provisioning of library material	849	# of library materials provisioned	300 library materials provisioned	R838 400.	R 876 966.	R 916 429.	R2 631 796.	01, 02, 18, 34 Orighstad, Mapodile, Burgersfort, Atok	COMMUNITY DEVELOPMENT
GGD/67	Development of community facilities master plan	New	% Progress in the development of community master plan	100% progress in the development of community facilities master plan	R500 000.	R0.00	R0.00	R 500 000.	All wards	COMMUNITY DEVELOPMENT
GGD/68	Implementation of community facilities master plan	New	%Progress in the implementation of community master plan	25% progress in the implementation of community facilities master plan	R0.	R0	R0.	R0	All wards	COMMUNITY DEVELOPMENT
GGD/69	Provisioning of resources for community halls	New	% of community halls resources provisioned	100% of community halls resources provisioned	R0	R0.	R0.	R0.	07,10,14,16,31	COMMUNITY DEVELOPMENT
GGD/70	Provisioning of guard houses for community facilities	New	# of guard houses for community facilities provisioned	3 guard houses for community facilities provisioned	R600 000.	R1 000 000.	R1 000 000.	R2 600 000.	01,16,31	COMMUNITY DEVELOPMENT

Project No.	Project/Programme	Baseline	Performance	Target	Budget & Target			Overall Total	Wards	RESPONSIBLE
			Indicator	2024/2025	2024/25	2025/26	2026/27			DEPARTMENT
GGD/71	Contracted	New	# of horticultural	12 horticultural	R 1 500 000.	R 1 569 000.	R 1 639 605.	R4 708 605	03,07,10,11,14,1	COMMUNITY
	horticultural services		services for	services for					6,26,35,36,37,39	DEVELOPMENT
	for beautification of		beautification of	beautification of						
	community facilities		community facilities	community						
			contracted	facilities						
				contracted						

Project	Project/Programme	Baseline	Performance	2024/2025	Budget & Targ	et		Overall Total	Wards	Villages	RESPONSIBLE
No.			Indicator	Targets	2024/2025	2025/2026	2026/2027				DEPARTMENT
DEPARTM	ENTAL PROJECTS: SEC	CURITY									
GGD/72	Provision of security resources	07 municipal offices` security systems and equipment installed	# of municipal offices` security systems and equipment installed	07 municipal offices' security systems and equipment installed	R 4,000,000.	R1 000 000.	R1 500 000.	R6 500 000.	All	All	Community Development
		5 Municipal sites/ offices where CCTV Cameras maintained,	# of Municipal sites/ offices where CCTV Cameras, maintained,	30 Municipal sites/ offices where CCTV Cameras, maintained	R 2,000,000.	R 2 092 000.	R 2 186 140.	R 6 278 140.			
GGD/73	Monitoring of security management services	12 security management monitoring services conducted	# of security monitoring services conducted	12 security monitoring services conducted	R0	R0	R0		All	All	Community Development
		2 security audits produced	# of security audits produced	2 security audits produced	R0.00	R0.00	R0.00		All	All	

Project	Project/Programme	Baseline	Performance	2024/2025	Budget & Targ	et		Overall Total	Wards	Villages	RESPONSIBLE
No.			Indicator	Targets	2024/2025	2025/2026	2026/2027				DEPARTMENT
		2 security awareness campaigns facilitated	# of security awareness campaigns facilitated	2 security awareness campaigns facilitated	R 20 000.00	R 20 920.00	R21 861.40	R62 781.	All	All	
GGD/74	Review of safety and security management policy	New	# of safety and security management policy reviewed	01 safety and security management policy reviewed	R0	R0	R0	R0	All	All	
GGD/75	Development of municipal security control room	New	# Municipal security control room established	1 Municipal security control room established	R 2,000,000.	R 2 092 000.	R 2 186 140.	R 6 278 140.	All	All	

Project	Project/Programme	Baseline	Performance Indicator	Target	Budget & Target			Overall Total	WARDS	RESPONSIBLE
No.				2024/25						DEPARTMENT
					2024/25	2025/26	2026/27			
SPECIAL P	ROGRAMMES SOCIAL	SERVICES								
GGD/76	Lack of ward based	0	# of ward-based AIDS	39 ward based	R0.00	R0.00	R0.00	R0.00	All	COMMUNITY
	AIDS councils		councils established	AIDS councils						DEVELOPMENT
				established						
GGD/77	Lack of HIV/AIDS	0	# of HIV/AIDS Technical	01 HIV/AIDS	R0.00	R0.00	R0.00	R0.00	Internal	COMMUNITY
	Technical Committee		Committee established	Technical						DEVELOPMENT
				Committee						
				established						
GGD/78	Training of HIV/AIDS	0	# of HIV/AIDS Technical	01 HIV/AIDS	R 500 000.	R0.00	R0.00	R500 000.	All	COMMUNITY
	Technical Committee		Committee training	Technical						DEVELOPMENT
			conducted	Committee training						
				conducted						

Project	Project/Programme	Baseline	Performance	Target	Budget & Tar	get		Overall Total	WARDS	RESPONSIBLE
No.			Indicator	2024/25	2024/25	2025/26	2026/27			DEPARTMENT
SPECIAL F	PROGRAMMES PROJECTS	EXECUTIVE SUPPO	ORT							
GGD/79	Special Programmes	4 Disability Initiatives conducted	# of Disability initiatives conducted	4 Disability Initiatives conducted	R476 424	R498 340	R520 764	R1 495 528	N/A	CORPORATE SERVICES
		4 Youth initiatives conducted.	# of Youth initiatives conducted	4 Youth initiatives conducted.					N/A	CORPORATE SERVICES
		00.1440.041			R883 677	R924 928	R965 920	R2 773 925		
		1 Mandela day Held	# of Mandela Day held	1 Mandela day Held	R100 494	R105 117	R109 847	R315 518	N/A	CORPORATE SERVICES
		4 Children initiatives conducted.	# of Children Initiatives conducted	4 Children initiatives conducted.					N/A	CORPORATE SERVICES
					R462 686	R483 970	R505 708	R1 452 404		
		4 Gender Initiatives conducted.	# of Gender Initiatives conducted	4 Gender Initiatives conducted.					N/A	CORPORATE SERVICES
		conadica.			R127 381	R133 241	R139 231	R339 859		
		4 Elderly initiatives conducted.	#of Elderly Initiatives conducted	4 Elderly initiatives conducted.					N/A	CORPORATE SERVICES
					R158 851	R166 159	R173 636	R498 646		
		4 Moral regeneration initiatives	# of Moral Regeneration initiatives conducted	4 Moral regeneration initiatives conducted					N/A	CORPORATE SERVICES
		conducted			R629 400	R660 240	R692 592	R1 982 233		
		4 Local Aids Council initiatives	#of Local Aids Council initiatives conducted	4 Local Aids Council initiatives conducted					N/A	CORPORATE SERVICES
		conducted	Conductou		R1 000 741	R1 046 774	R1 093 879	R3 141 394		

Project	Project/Programme	Baseline	Performance	Target	Budget & Targ	get		Overall Total	WARDS	RESPONSIBLE
No.			Indicator	2024/25						DEPARTMENT
					2024/25	2025/26	2026/27			
SPECIAL I	PROGRAMMES PROJECTS	EXECUTIVE SUPPO	ORT							
		Military Veterans	# of Military	4 Military veterans					N/A	CORPORATE
		initiatives	veterans' initiatives	initiatives conducted						SERVICES
		conducted	conducted		R472 050	R495 180.	R519 444.	R1 486 675		
GGD/80	Mayoral Programmes	4 Stakeholder	# Stakeholder	4 Stakeholder					N/A	CORPORATE
		Engagement	Engagement held	Engagement held						SERVICES
		held			R696 605	R728 649	R761 439	R2 186 693		
		NEW	# Speaker	4 stakeholder					N/A	CORPORATE
			'stakeholder	engagement held						SERVICES
			engagement held		R493 030	R515 709	R538 916	R1 547 655		
		NEW	# Whippery	4 Whippery					N/A	CORPORATE
			meetings held	meetings held	R104 900	R109 725	R114 663	R329 288		SERVICES
		4 Mayoral	# of Mayoral Imbizos	4 Mayoral Imbizos					N/A	CORPORATE
		Imbizos	facilitated	facilitated						SERVICES
		facilitated			R529 000	R550 200	R577 160.	R1 651 861		
GGD/81	Executive Committee	12 EXCO	# of EXCO meetings	12 EXCO meetings					N/A	CORPORATE
	support	meetings held	held	held	R19 375	R20 266	R21 178	R60 819		SERVICES
GGD/82	Mayoral Magosi Forum	4 Magoshi forum	# of Mayoral	2 Magoshi forum					N/A	CORPORATE
		held	Magoshi Forum held	held	R150 752	R157 687	R164 782	R473 220		SERVICES
GGD/83	Mayoral outreach	NEW	# of SOLMA held	1 SOLMA held					N/A	CORPORATE
					R2 098 000	R2 194 508	R2 293 260	R6 585 768		SERVICES
GGD/84	Mayoral support	NEW	# of Mayoral projects	4 Mayoral projects					N/A	CORPORATE
			supported	supported	R314 700	R329 176	R343 989	R987 865		SERVICES

Project	Project/Progr	Baseline	Performance	2024/25	Budget & Ta	rget		Overall Total	WARDS	VILLAGE	RESPONSIBL
No.	amme		Indicator	Targets						S	E
					2024/25	2025/26	2026/27				DEPARTMENT
DEPARTM	IENTAL PROJECT	: INFORMATION	TECHNOLOGY					<u> </u>			
GGD/85	Provision, Maintenance, and Support of FTLM Network (WAN and LAN) infrastructure.	4	# of Maintenance, and Support of FTLM Network (WAN and LAN) infrastructure conducted	4 Maintenance, and Support of FTLM Network (WAN and LAN) infrastructure conducted.		R0.00	R0.00	R 0.00	N/A	N/A	CORPORATE SERVICES
GGD/86	IT Software Licences	100%	# of IT software Licenses renewed	5 of IT software Licenses renewed	R 0.00	R0.00	R0.00	R 0.00	N/A	N/A	CORPORATE SERVICES
GGD/87	Implementation of IT Systems Support	5 working days	Turnaround time in providing support in fixing IT Systems	5 working days turnaround time in r providing support in fixing IT Systems		R0	R0	R0	N/A	N/A	CORPORATE SERVICES
GGD/88	Development of ICT Strategy.	New	# of ICT Strategy developed	1 ICT Strategy developed.	R0	R0	R0	R0	N/A	N/A	
GGD/89	Procurement of ICT equipments	4	# of time/s ICT equipments procured	4 time/s ICT equipments procured	R0	R0	R0	R0	N/A	N/A	CORPORATE SERVICES
GGD/90	Procurement and Installation of Audio Visual (Hybrid) System in the Municipal Chambers	New	% progress in procurement and installation of Audio Visual (Hybrid) System in the Municipal Chambers	100% progress in procurement and installation of Audio Visual (Hybrid) System in the Municipal Chambers	R 0.00	R0.00	R0.00	R 0.00	N/A	N/A	CORPORATE SERVICES

GGD/91	ICT Steering Committee meetings held	4	# of ICT Steering Committee meetings held	4 ICT Steering Committee meetings held	R0	R0	R0	R0	N/A	N/A	CORPORATE SERVICES
GGD/92	Renewal of Service desk system (Annually)	100%	% progress in Renewal of Service desk system	100% progress in Renewal of Service desk system	R 0.00	R0.00	R0.00	R 0.00	N/A	N/A	CORPORATE SERVICES
GGD/93	Procurement and installation of security vulnerability assessment tool	New	% progress in procurement and installation of security vulnerability assessment tool	100% progress in procurement and installation of security vulnerability assessment tool	R1 200 000	R1 400 000	R1 600 000	-	N/A	N/A	

Project No.	Project/Progr amme	Baseline	Performance Indicator	2024/25 Targets	Budget & Tar	get		Overall Total	WARDS	VILLAGE S	RESPONSIBL E
					2024/25	2025/26	2026/27				DEPARTMENT
GGD/94	Public Participation	Development of public participation Policy	# of public participation Policy developed	1 Public participation Policy developed.	R 200 000.	R0	R0	R 200 000.	All wards	All villages	CORPORATE SERVICES
		1 - public participation facilitated for Annual report presentation	# of public participation facilitated for Annual report presentation	1 - public participation facilitated for Annual report presentation	R 430 252.	R 450 044	R470 296	R 1 350 592	All wards	All villages	CORPORATE SERVICES

		1 – public participation facilitated for IDP/BUDGET presentation	# of public participation facilitated for IDP/BUDGET presentation	1 — public participation facilitated for IDP/BUDGET presentation	R 849 648	R888 732	R928 724	R 2 667 104	All wards	All villages	CORPORATE SERVICES
		4 reports on public participation facilitated for by – laws presentation.	# public participation facilitated for By- laws presentation	4 public participation facilitated for by – laws presentation.	R 149 711	R 156 598	R 163 644	R 469 953.	All wards	All villages	CORPORATE SERVICES
GGD/95	Ward committee support	4 consolidated ward committee reports submitted to Council	# of consolidated ward committee reports submitted to council	4 consolidated ward committee reports submitted to Council.	R0.00	R0.00	R0.00	R0.00	N/A	N/A	CORPORATE SERVICES
		1 - ward committee Conference held	# of ward committee Conference held	1 - ward committee Conference held	R2 109 171	R2 206 193	R2 305 471	R6 620 835	N/A	N/A	CORPORATE SERVICES
		Training of ward committee secretaries	# of time/s ward committee secretaries are trained	1 times ward committee secretaries are trained							

PROJEC	PROJECT/PROGRA	BASELINE	PERFORMANCE	2023 /2024 TARGETS	BUDGET &	& TARGET		OVERALL	WARDS	VILLAGES	RESPONSIBLE
T -NO.	MME		INDICATOR		2024/2025	2025/2026	2026/2027	TOTAL			DEPARTMENT
DEPARTM	ENTAL: REGIONAL OFFI	CES					•				
GGD/96	Benchmarking on the Regional Model	New	# of benchmarking initiatives undertaken	02 benchmarking initiatives undertaken	R 0	R0	R0	R0	N/A	N/A	Corporate Services
GGD/97	Acquisition of Office furniture and equipment for Regional Offices	New	# of time/s regional office furniture and equipments procurement undertaken	4 of time/s Regional office furniture and equipments procurement undertaken	R3 200 000	R1 600 000	R0	R4 800 000	N/A	N/A	Corporate Services
GGD/98	Management of Facilities within the Regional Offices Clusters	New	# of time/s repairs, and maintenance/refurbishme nt of regional office clusters facilitated	4 of time/s repairs, and maintenance/refurbishm ent of regional office clusters facilitated	R500 000	R523 000	R546 535	R 1 569 535	N/A	N/A	Corporate Services
GGD/99	Coordinate Municipal Services at the Regional Offices e.g Fleet/Human Resources	New	# of time/s services coordination are conducted at the Reginal Offices Clusters	4 time/s services coordination are conducted at the Reginal Offices Clusters	R0	R0	R0	R0	N/A	N/A	Corporate and Shared Services

FUTURE OUTER YEARS CATALYTIC PROJECTS

Project	Scale of project (Game Change/Major Enabler/Major Needs/Support)
Establishment of Catalytic converter plant	Major enabler
Management and monitoring of the FTLM Business Chamber	Support
Establishment of Platinum refinery plant	Major enabler
Alloys and super-alloys plant establishment	Major enabler
Stainless steel Magnetite processing plant	Major enabler
Fabrication plant for door/window frames, walkways, platforms, blades, hammers, and truck parts	Major enabler
Computer Numerical Control (CNC) machining for manufacturing of tailor-made mining machinery parts	Major enabler
Mining & Engineering TVET college	Game Changer
Development of a 100-Megawatt peak (MWp) PV plant over five potential sites adjacent to the TFC Smelter in Steelpoort	Major enabler
Solar fields comprising of solar PV panels/ modules that convert solar radiation directly into electricity through the PV effect.	Major enabler
Inverter and transformer combination - each power block to have a centralised inverter	Major enabler
Mount structures for the solar panels in a fixed tilt configuration.	Major enabler
Battery Energy Storage System (BESS) - lithium-ion is the preferred technology.	Major enabler
Instrumentation and control consisting of hardware and software for remote plant monitoring and operation	Major enabler
Establish wind farms along R555	Major enabler
Glass Recycling Plant in the village settlements	Major enabler
Waste Recycling plant in the village settlements	Major enabler
Establish Agricultural training college	Game changer
Emerging farmers Mentorship program	Major enabler
Fruit processing plant along R37	Major enabler

Project	Scale of project (Game Change/Major Enabler/Major Needs/Support)
Photovoltaic farming ring (along the R33 or R555)	Major enabler
Agro-processing plants in Buggersfort and Steelport	Major enabler
Bio Fuels and Marula Oil plant	Major enabler
Mineral beneficiation plant	Major enabler
Green energy and green building technology centre	Major enabler
Pharmaceutical manufacturing plant	Major enabler
Establishment of a medical and technology city	Game changer
Polythenme liner manufacturing plant	Major enabler
Fuel cell plant	Major enabler
Automotive manufacturing centre	Major enabler
Metal fabrication plant	Major enabler
Development of Heliport	Major enabler
Audit and profiling of all tourism assets in FTLM	Major enabler
Annual Tourism marketing and promotion exhibitions	Support
Virtual tourism tour in Steel Port Smart City (Artificial Intelligence)	Major enabler
Strengthen the Tourism Forum	Support
Cultural Village in Tjate Valley Heritage Site	Major needs
Paragliding site along R555	Major enabler
Art and Crafts Market in Burgersfort and Steelpoort	Major enabler
A university in FTLM	Game changer
A Skills Development Centre	Major enabler
A Regional Innovation Centre	Major enabler

Project	Scale of project (Game Change/Major Enabler/Major Needs/Support)
Foreign exchange programmes for local skills	Major enabler
A Digital centre for improved Business Process Outsourcing	Major enabler
Establishment of the FTLM SEZ	Game changer
Upgrade educational facilities including expansion of classrooms, libraries, and laboratories, particularly in rural areas.	Major enabler
Set up early childhood development centres in every Ward	Major needs
Develop a municipal bus transportation system	Support
Equip public libraries	Support
Establish teacher professional development programs to improve teaching quality and outcomes.	Major needs
Develop vocational and technical training programs that align with the local economy's needs, such as mining, agriculture, and tourism, to provide youth with skills relevant to the job market.	Major needs
Establish e-learning platforms, digital resources, and ICT training centre for both students and teachers, to enhance learning experiences and outcomes	Major needs
Set up clinics and mobile healthcare units in every Ward.	Major needs
Set up focused health centres such as HIV/AIDS, tuberculosis, and non-communicable diseases.	Major needs
Establish a 'operation face lift' programme for upgrading healthcare facilities with modern equipment and technologies to improve service delivery and patient care.	Major enabler
Increase the number of healthcare professionals through recruitment and training programs, particularly in underserved areas, to ensure adequate healthcare provision.	Major needs
Conduct community outreach and education programs to raise awareness about health issues, prevention measures, and healthy lifestyle choices.	Major needs
*Feasibility studies and Business plans are recommended for all the above projects	Support

SLP PROJECTS BY MINING HOUSES

PROJECTS	HOST COMMUNITY	2022	2023	2024	2025	2026	TOTAL
			MARULA MINE				
Construction of community & skills dev. Center	Ga-Mashishi	R0	R9 315 21	R0.00	R0.00	R0.00	R9 315 21
Business & skills dev. Center	Magabaneng	R0	R5,149,785.96	R0	R0	R0	R5,149,785.96
Construction of Diketepe Primary	Mantjakane	R0.00	R0.00	R8,465,866.00	R0.00	R0.00	R8,465,866.00
Expansion of Makopi High School	Ga-Kgwete	R0.00	R0.00	R5,109,286	R0.00	R0.00	R5,109,286
Construction of Madikane Community Hall	Madikane Village	R0.00	R0.00	R4,596,826	R0.00	R0.00	R4,596,826
Construction of pavements roads	Madikane, Lesibe &Magabaneng	R0.00	R0.00	R46,578,019	R0.00	R0.00	R46,578,019
Constrution of brigde at Matadi valley	Ga-Manyaka Village	R0.00	R0.00	R36,211,200	R0.00	R0.00	R36,211,200
Installation of apollo lights	Ga-Mahlokwane & Seuwe	R0.00	R0.00	R3,597,660	R0.00	R0.00	R3,597,660

	GLENCORE	
PROJECTS	HOST COMMUNITY	2019/2024
Electrification	kutullo 600 households Tsakane 300 households	R16M completed R9M
	Tukakgomo 300 households	R16M
	Mahlakwena 300 households	R9M
Steelbridge project	Ga-Malekane	R10m
Building of school hall, kitchen,	Ga-Malekane	
admin block,2 block of new classrooms		R8m
Water project phase 2	Ga-Mapodile Village	R6m
Refurbishment of rods	Ga-Mampuru	R3m
Building of enviroloo toilets at Tribal offices and Moshate		

GLENCORE							
PROJECTS	HOST COMMUNITY	2019/2024					
Installing paving & testing, equipping two boreholes		R3m					
Installing weaner feedlot with camps, shelter & feed	Ga-Mawela	R4m					
Enviroloo toilets & solar energy for 8 households	Leshaba Village	R2m					
Building of new tribal office	Ga-Mampuru Village	R4m					

	LION SMELTER	
PROJECT NAME	VILLAGE	BUDGET
Building of community hall	Ga-Makua	R2m
Building of community hall	Ga-Masha Ntake	R2m
Road project, installing low water bridge & stormwater drainage	Ga-Maepa	R3m
Building of community hall	Ga-Masha Nkotoane	R2,5m
Building of daycare center	Kutullo	R2,5m
Building of daycare center	Ga-Phasha	R2m
Building of 4 new classrooms	Dithamaga	R2,5m
Building of daycare center	Tukakgomo	R2m
Building of Tribal Hall	Maseven	R4m
Refurbishing of road phase 2	Ga-Maepa	R3m

MOTOTOLO DER BROCHEN MINE						
PROJECTS HOST COMMUNITY 2021/2025						
Provision of Water Infrastructure	Ga-Mawela, Dithamaga, Ga-Malekana, Ga-Mapodile & Kutullo	R15,000,000				
Construction & installation of high mast light	Ga-Mawela, Dithamaga, Ga-Malekana, Kutullo	R15,000,000.00				
Electrification households	Ga-Mawela and Ga-Leshoba/Moletsi	R10,316,000.00				

Nokaneng/Kalkfontein	R6,172,000.00
Ward 02,06,27,28,29	R7 000,000,00
Nokaneng/Kalkfontein	R6,532,000.00
Ga-Masha	R4,700,000.00
Ngwaabe & Steelpoort	R4,838,000.00
Maseven, Ga-Masha, Ga-Mampuru & Steelpoort	R3,000,000.00
Ward 02,06,27,28,29	R7,000,000.00
Ga-Mawela, Ga-Leshaba/Moletsi,	
Nokaneng/Kalkfotein	R4,000,000.00
Ga-Mawela	R6,000,000.00
Musicinal about a dia Commant	2023/26
	Ward 02,06,27,28,29 Nokaneng/Kalkfontein Ga-Masha Ngwaabe & Steelpoort Maseven, Ga-Masha, Ga-Mampuru & Steelpoort Ward 02,06,27,28,29 Ga-Mawela, Ga-Leshaba/Moletsi, Nokaneng/Kalkfotein

MODIKWA PLATINUM MINE							
PROJECTS	HOST COMMUNITY	2020	2021	2022	2023		
	Masojane Hill to Mpitikwa	R250.00	R12,250,000				
Tar	Upgrade on Maandagshoek road	_	R2,060,000	R2,940,000,00			
Paving	Molongwane		R750,000,00	R4,250,000,00			
Admin block	Marole High School			R580,000,00			
ANNUAL TOTALS		R11,325,973	R33,984,027	R10,270,000	R2,920,000		

SAMANCOR (LANNEX) MINE					
PROJECTS HOST COMMUNITY 2020-2024 TOTAL					
Provision of portable water	Ga-Phasha, Moshate, Pulaneng				
	Tukakgomo, Dithamaga				
Ga-Mampuru R9,8m R9,8m					

TWEEFONTEIN MINE					
PROJECTS	HOST COMMUNITY	2020-2024	TOTAL		
	Tsakane, Ga-Malekana,Ga-Masha				
Provision of portable water	Ga-Rantho, Maphopha, Ga-Maepa				
	Maseven, Kalkfontein Ext. 1,2 & 3				
	Buffelshoek	R10m	R10m		

PROJECTS	HOST COMMUNITY	2020-2024	TOTAL
Provision of portable water		R5m	R5m
Tweefontein Mine	Ga-Malekana	R10m	R10m

DWARSREVIER MINE						
PROJECTS	HOST COMMUNITY		Beneficiaries			
Provision of portable water	Kalkfontein Nokaneng village (Southern section)	R 12 000 000	400 households, 1 school of 400 learners			
Ga - Phasha Access Road	Ga-Phasha	R 12 000 000	700 households			
Water refurbishment at Kalkfontein Nokaneng village (SLP1)	Nokaneng village (Northern section)	R 12 000 000	500 households			

BOOYSENDAL MINE								
PROJECTS	ROJECTS HOST COMMUNITY 2020 2021 2022 2023 2024							
Installation of high mast lights	Maseven		R4,000,000.00				R4,000,000.00	
Installation of high mast lights	Kutullo			R4,000,000			R4,000,000	
Installation of high mast lights	Ga-Rantho & Ga-Masha				R3,000,000	R2,000,000	R5,000,000	
Special presidential project		R10 000 00					R10,000,000	
TOTAL		R10,000,000	R4,000,000	R4,000,000	R3,000,000	R2,000,000	R23,000,000	

CHROMEX MINE							
PROJECTS	HOST COMMUNITY	2019	2020	2021	2022	2023	TOTAL
Community water project	Moroke & Ga-Mampa	R600,000	R600,000.00	R600,000.00	R600,000.00	R600,000.00	R3,000,000.00
District road project	Moroke & Ga-Mampa	R4 00 000	R1,000,000	R0	R0	R0	R5,000,000
Road project towards R37	Moroke & Ga-Mampa	R0	R1,000,000	R2,000,000	R2,000,000	R2,000,000	R6 000 00
TOTAL		R4,600,000	R2,600,000	R2,600,000	R2,600,000	R2,600,000	R15,000,000

			EASTSPLATS MINE			
Projects	Focus area	FY 2021	FY 2022	FY 2023	FY 2024	Total
High Mast Lights (Tukakgomo)	Infrastructure	R1 440 000				R1 440 000
High Mast Lights (Ga-Phasha)	Infrastructure		R1 512 000			R1 512 000
High Mast Lights (Ga-Mampuru)	Infrastructure			R1 587 000		R1 587 000
High Mast Lights (Longtill)	Infrastructure				R1 666 380	R1 666 380
Total		R1 440 000	R1 512 000	R1 587 000	R1 666 380	R6 205 380

DRAFT ENDORECEMENT SLP PROJECTS FOR 2024 AND BEYOND

TWO RIVER PLATINUM MINE (PTY) LTD SLP 4							
PROJECTS	HOST COMMUNITY	2023	2024	2025	2026	2027	TOTAL
Kalkfontein / Baffelshoek Water Project	Kalkfontein / Baffelshoek	R2 500 000	R3 648 932	R3 300 000	R4 127 000	R3 500 000	R17 075 932
Installation of High Mast Lights		R1 370 615	R2 650 000	R3 500 000			R7 520 000
Steel Bridge Project		R4 200 000					R4 200 000
School Infrastructure Project		R3 200 000	R4 395 591	R7 480 000	R8 448 161	R3 200 000	R26 723 752
Upgrading of Access Roads		R2 600 000	R2 350 000	R6 000 000	R3 000 000	R2 000 000	R15 950 226
Municipal Capacity Building Initiative – Road Repairs		R2 100 000	R3 810 000	R3 000 000	R3 251 839	R2 630 858	R14 793 347
Small Micro Medium Enterprise (SMME) development - Agri Business Development		R6 500 000	R5 700 000	R6 500 000	R6 500 000	R6 500 000	R31 700 000
TOTAL							R117 963 257

TWICKENHAM PLATINUM MINE SLP 3					
PROJECTS	HOST COMMUNITY	2023/2026			
Provision of water infrastructure	Manaleng, Phasha-skraal, Swazi Mnyamane, Ga Makgopa, Roka Mashabela, Magadimane Ntweng	R16 548 276			
ECDs and School Sanitation	Magobanye , Magalase , Thokwane , Diketepe Primary school(s) and Lephenye High School	R4 142 166			
Classrooms Construction	Ramoko Primary at Phashaskraal , Hlakanang Primary	R23 837 891			
Electricity provision to the households	Ga Mashabela Extension , Nyakelang , Modimolle extension	R26 163 827			
Internet Connectivity for selected schools in host communities		R13 435 104			
TOTAL		R84 127 264			

	ELEPHANT RIVER GRANITE QUARRIES (PTY) LTD										
No	Project Name	Years	Total Budget								
1	Construction of Ga-Seroka Community Hall, Kitchen Installation, and Drilling of 2 boreholes in Ga-Seroka community	Project completion between May and June 2024	R750 000								
2	Construction of Phahlamanoge Sports and Recreation Facility	Project completion and handover in July 2025	R500 000								
3	Construction of Masehleng Community Hall	Expected completion in May and June 2027	R500 000								
	Total estimated Budget for SLP 4		R1 750 000								

CHEETAH CHROME MINE										
No	Project Name	Project Description	Village	Years	Total Budget					
1	Increase water supply to Maputle Extension: 1	 Upgrading of existing boreholes, DILO 12 boreholes, HDP pipes at identified areas, installation of borehole pump. Improving access to clean water for villages. Communities to be employed through the construction phase. Skills transfere to take place for maintenance of the boreholes and tanks. 	Maputle Section – Ga- Maroga Community (Pulane Maroga Community)	2024 (6 months project)	R500 000					
		Total estimated Budget for SLP 2			R500 000					

ZIJI	N PLATINUM MINE (NKWE MINE)			
PROJECTS	HOST COMMUNITY	HOST COMMUNITY 2025		2028
Construction of community hall at)	Dek-Kom (Komane	R2 500 000		
Upgrade of Sport Ground	Maandagshoek / Mamphahlane		R3 500 000	
Construction of Community Hall	Ga-Ratau (Ga-Mpuru Village)			R4 000 000

	BAUBA A HLABIRWA MINING INVESTMENT									
No	Project Name	Project Description	Total Budget							
1	Upgrade of water infrastructure in Jibeng, Lekgwareng and Taung Villages	The upgrade of water infrastructure will increase access to clean	R3 500 000							
		and safe drinking water for more residents at the various villages								
2	Construction of 4 Classroom block at Mogale Primary School	Provide additional needed classroom at the Mogale Primary School	R1 500 000							
		in the Lekgwareng Village								
	Total estimated Budget for SI	P 2	R5 500 000							

COGHSTA REVISED PROJECTS

Project / Programme Name	Local Municipality	Source of Funding	Project Start Date	Project End Date	Total Project	Total Expenditure	BUDGET	BUDGET	BUDGET
					Cost	to date	(24/25)	(25/26)	(26/27)
N23020036/1 SEKHU/FETAKGOMO-	Fetakgomo Tubatse	Human	01 Apr 2023	31 Mar 2025	3900438	1299414	3900438	0	0
TUBATSE MUNI.FALAZ GENERAL	1 otakgomo rabatoo	Settlements	017\pi 2020	01 Wai 2020	0000100	1200111	0000100		
(200) RURAL 23/24 - Phase 1		Development							
(200) NOINAL 23/24 - 1 Hase 1		Grant							
		Grant							
N23020025/1 SEKHU/FETAKGOMO-	Fetakgomo Tubatse	Human	18 Aug 2021	31 Mar 2025	200000	9195327	200000	0	0
TUBATSE MUNI./NTSHIANA TADING		Settlements							
(200) RURAL 23/24 - Phase 1		Development							
		Grant							
N22070007 SEKHU/FETAKGOMO-	Fetakgomo Tubatse	Informal	30 Jun 2022	28 Feb 2025	2001384	920828	1000000	0	0
TUBATSE MUNI./BAKONE/SERVICES		Settlements							
22/23 - Phase 1		Upgrading							
		Partnership Grant							
N23020032/1 SEKHU/FETAKGOMO-	Fetakgomo Tubatse	Human	10 May 2021	31 Mar 2025	200000	18571387	200000	0	0
TUBATSE MUNI./PGN CIVILS (200)		Settlements							
RURAL 23/24 - Phase 1		Development							
		Grant							
N15110007/1/2 SEKHU/FETAKGOMO	Fetakgomo Tubatse	Human	11 Nov 2015	31 Mar 2025	100000	0	100000	0	0
MUNI./TSHEGANE B/E (150) RURAL		Settlements							
15/16 - Phase 1		Development							
		Grant							

379 | Page

Project / Programme Name	Local Municipality	Source of Funding	Project Start Date	Project End Date	Total Project	Total Expenditure	BUDGET	BUDGET	BUDGET
					Cost	to date	(24/25)	(25/26)	(26/27)
IMPLEMENTING AGENT/CONS. CONSTRUCTION OF SEWER LINELINK BURGERSFORT 54&58/HDA	Fetakgomo Tubatse	Human Settlements Development	01 Apr 2020	31 Mar 2026	20000000	0	0	0	0
23/24 - Phase 1		Grant							
SEKHU/FETAKGOMO-TUBATSE MUNI./FALAZIGENERAL TRADING (200) RURAL 23/24 - Phase 1	Fetakgomo Tubatse	Human Settlements Development Grant	01 Sep 2021	31 Mar 2025	18132612	4027349	0	0	0
SEKHU/FETAKGOMO-TUBATSE MUNI./KUTU(2500)ISUP 21/22	Fetakgomo Tubatse	Informal Settlements Upgrading Partnership Grant	02 Dec 2021	31 Mar 2027	4699206	0	0	0	0
SEKHU/FETAKGOMO-TUBATSE MUNI./SPATIAL(4000)ISUP 21/22	Fetakgomo Tubatse	Informal Settlements Upgrading Partnership Grant	24 Mar 2022	31 Mar 2027	7518730	5577124	0	0	0
N21100003/1 SEKHU/FETAKGOMO- TUBATSE MUNI./BASWA(94)GEOTECH/21/22 - Phase 1	Fetakgomo Tubatse	Human Settlements Development Grant	30 Jun 2022	31 Mar 2026	41472200	0	0	0	0

Project / Programme Name	Local Municipality	Source of Funding	Project Start Date	Project End Date	Total Project	Total Expenditure	BUDGET	BUDGET	BUDGET
					Cost	to date	(24/25)	(25/26)	(26/27)
SEKHU/FETAKGOMO-TUBATSE	Fetakgomo Tubatse	Human	10 Jun 2015	31 Mar 2025	8383320	3876762	0	0	0
MUNI./HLAKOLE CONSTRUCTION		Settlements							
ENTERPRISE PTYLTD(45) RURAL		Development							
23/24 - Phase 1		Grant							
SEKHU/FETAKGOMO-TUBATSE	Fetakgomo Tubatse	Human	27 Jan 2023	31 Mar 2025	36381400	0	27173400	0	0
MUNI./ECTOTROOPERS (200) RURAL		Settlements							
24/25 - Phase 1		Development							
		Grant							
N23110002/1 SEKHU/FETAKGOMO-	Fetakgomo Tubatse	Human	06 Nov 2023	31 Mar 2025	11876370	4485076	11876370	0	0
TUBATSE		Settlements							
MUNI./RAMKOL(85)RURAL/23/24 -		Development							
Phase 1		Grant							
SEKHU/FETAKGOMO-TUBATSE	Fetakgomo Tubatse	Human	02 Dec 2022	31 Mar 2025	1230000	0	120000	0	0
MUNI/HLAKOLE(82) RURAL 23/24 -		Settlements							
Phase 1		Development							
		Grant							
N23110003 SEKHU/FETAKGOMO-	Fetakgomo Tubatse	Human	06 Nov 2023	31 Mar 2025	11876370	1110789	11876370	0	0
TUBATSE		Settlements							
MUNI./ASIMA(85)RURAL/23/24 - Phase		Development							
1		Grant							

Project / Programme Name	Local Municipality	Source of Funding	Project Start Date	Project End Date	Total Project	Total Expenditure	BUDGET	BUDGET	BUDGET
					Cost	to date	(24/25)	(25/26)	(26/27)
SEKHU/FETAKGOMO-TUBATSE	Fetakgomo Tubatse	Human	26 Nov 2023	31 Mar 2025	5029992	0	5029992	0	0
MUNI./LEKGOTHWANE(36)RURAL/23/		Settlements							
24 - Phase 1		Development							
		Grant							
SEKHU/FETAKGOMO-TUBATSE	Fetakgomo Tubatse	Human	01 Apr 2023	31 Mar 2025	120000	0	120000	0	0
MUNI./HLAKOLE (04) MILVET 23/24 -		Settlements							
Phase 1		Development							
		Grant							
IMPLEMENTING	Fetakgomo Tubatse	Human	03 Nov 2022	01 Mar 2026	3310000	0	3310000	0	0
AGENT/FETAKGOMO-TUBATSE		Settlements							
MUNI./HDA/MINING TOWNS/23/24 -		Development							
Phase 1		Grant							
IMPLEMENTING	Fetakgomo Tubatse	Human	02 Nov 2022	01 Mar 2026	4890000	0	4890000	0	0
AGENT/FETAKGOMO-TUBATSE		Settlements							
MUNI./HDA/MINING TOWNS/23/24 -		Development							
Phase 1		Grant							
IMPLEMENTING	Fetakgomo Tubatse	Human	02 Nov 2022	01 Mar 2026	2800000	0	2800000	0	0
AGENT/FETAKGOMO-TUBATSE		Settlements							
MUNI./HDA/MINING TOWNS/23/24 -		Development							
Phase 1		Grant							

Project / Programme Name	Local Municipality	Source of Funding	Project Start Date	Project End Date	Total Project	Total Expenditure	BUDGET	BUDGET	BUDGET
					Cost	to date	(24/25)	(25/26)	(26/27)
SEKHU/FETAKGOMO	Fetakgomo Tubatse	Human	14 Aug 2018	31 Mar 2025	220000	0	220000	0	0
MUNI./MAMPJE(94)RURAL/16/17 -		Settlements							
Phase 1		Development							
		Grant							
Appies 11	Fetakgomo Tubatse	Informal Settlements	01 Jul 2022	31 Mar 2027	4699206	0	1660120	750000	0
		Upgrading							
		Partnership Grant							
Appies 12	Fetakgomo Tubatse	Informal Settlements Upgrading Partnership Grant	01 Jul 2022	31 Mar 2027	7518730	0	1686192	750000	0

DEPARTMENT OF AGRICULTURE

Project No	Project Description	2024/25	2025/2026	2026/2027
01	Sekgale enterprise- Construction of 1500 capacity layer house and mobile grading facility	R3 000 000	R0	R0
02	Moemi Farming Enterprise - Installation of shadenet; Packshed and ablution facility	R1 082 000	R0	R0

DEPARTMENT OF PUBLIC WORKS ROADS AND INFRASTRUCTURE

Project No	Project Description	2024/25	2025/2026	2026/2027	Source of Funding	Coordinates: Latitude	Coordinates: Longitude
01	3 Years Household Based Routine Roads Maintenance Project at Fetakgomo Tubatse Local Municipality	R15 000 000	R2 000 000	R8 000 000	Provincial Roads Maintenance Grant	-24,6735	30,3288

DEPARTMENT OF SOCIAL DEVELOPMENT

Project No	Project Description	2024/25	2025/2026	2026/2027	Source of Funding
01	Mecklenburg Office Accommodation	R0	R16 800 000	R17 200 000	Equitable Share
02	DIC	R 1,453,000.00	0	0	Equitable shares
03	DIC STIPEND	R 1,177,200.00	0	0	Equitable shares
04	HCBC	R 495,464.00	0	0	Equitable shares
05	SUBSTANCE ABUSE	R 120,000.00	0	0	Equitable shares
06	STIPEND	R 57,600.00	0	0	Equitable shares
07	STIMULATION	R 57,600.00	0	0	Equitable shares
08	VEP	R320,000.00	0	0	Equitable shares

09	VEP STIPEND	R57,600.00	0	0	Equitable shares
10	AGED SERVICE CENTRE	R409,600.00	0	0	Equitable shares
11	STIPEND	R230,400.00	0	0	Equitable shares
12	PROTECTIVE WORKSHOP	R115,200.00	0	0	Equitable shares

ROAD AGENCY LIMPOPO

Project No	Project Description	2024/25	2025/2026	2026/2027	Source of Funding	Coordinates: Latitude	Coordinates: Longitude
01	RAL/T1178A Preventative Maintenance of Road P169/3 from Burgersford to Ohrigstad	R18 457 002	0	0	Provincial Roads Maintenance Grant	-24,7471	30,5797
02	RAL/T1044 Preventative Maintenance of Road D1296 from Riba Cross to Steelpoort	R3 076 252	0	R24 199 999	Provincial Roads Maintenance Grant	-24,6372	30,1855
03	RAL/T631B Upgrading of Road D2405 from Alverton to Kgautswane	R1 229 143	0	0	Equitable Share	-24,5322	30,3935
04	RAL/T987 Upgrading of Road D4180 from Atok Mine Sefateng to Ga Selepe to Modimolle	R5 258 661	0	0	Equitable Share	-24,3516	29,9309
04	RAL/T989 Maintenance and rehabilitation of the Steelpoort Bridge	R5 000 000	0	0	Equitable Share	-24,7183	30,2007

Project No	Project Description	2024/25	2025/2026	2026/2027	Source of Funding	Coordinates: Latitude	Coordinates: Longitude
06	RAL/T1051 Upgrading of road D4199 from Apel to Ga-Nkoana to D4190	R732370	0	0	Equitable Share	-24,4209	29,7527
07	RAL/T866A Upgrading of Roads D4182, D4185, D4432, D4180 fromR37 (Makgakala to Makgake -D4180) & R37 to intersection with D4180 & D4220 & R37 to end (Manyaka to end)	R15 949 086	0	0	Equitable Share	-24,4807	30,1215
08	RAL/T1139 Preventative Maintenance of Road D4209 from Oria to Ga-Seroka	R119263	0	R24 199 999	Provincial Roads Maintenance Grant	-24,5074	29,9307
09	RAL/T1175 Preventative Maintenance of Bridge on Road D4150 in Motodi Village	R73 923 474	0	0	Provincial Roads Maintenance Grant	-24,5503	30,3464
10	RAL/T1382 Maintenance of various roads within Fetakgomo local municipality in the Sekhukhune district of Limpopo province	R10 000 000	0	0	Equitable Share	-24,4226	29,7895
11	RAL/T1045 Preventative Maintenance of Road D4134 from Seokodibeng to Malokela	R225302	0	R24 199 999	Provincial Roads Maintenance Grant	-24,3609	30,0808
12	RAL/T978A Preventative Maintenance and reconstruction of a bridge on Road D4240 in Masevens	R29 000 000	0	0	Equitable Share	-24,9225	29,9658

SEKHUKHUNE DISTRICT MUNICIPALITY PROJECTS

BASIC SERVICE DELIVERY AND INFRASTRUCTURE DEVELOPMENT

MUNICIPAL INFRASTRUCTURE GRANT(MIG)									
			Strategic Objective 3: E	nsure Access to Clean and S	afe Water and Sanitation	for All			
By reducing water services backlog with 90% by June 2027	Mampuru Bulk Water Scheme	9015 HH to be served	"100% Preliminary Designs Completed	Percentage Preliminary Designs completed and number of service providers appointed	100% Preliminary Designs completed and 1 service provider appointed	R43 280 717.18	R80 970 787.09	R17 297 040. 93	MIG
	GaMaphopha Command Reservoir	5774 HH to be served	3 kilometres of water pipeline constructed	Number of manholes, cathodic protection, connections completed and reservoir tested and commissioned.	1 manhole, cathodic protection, connections completed and 1 reservoir tested and commissioned.	R7 271 300.00	R0.00	R0.00	MIG
By reducing water services backlog with 90% by June 2027	Mashamothane & Mashamothane Ext water supply	4485 HH to be served	Mooihoek water treatment works	Kilometre of pipeline constructed	Not yet registered	R0.00	R0.00	R82 870 410. 49	MIG
By reducing water services backlog with 90% by June 2027	Construction of Mooihoek bulk water supply Phase G1.1	500 households without access to water services	1 X 5 MI concrete reservoir completed Phase 4BA	Number of km of bulk pipeline and package plant type clarifier constructed	0.1 Kilometres of bulk water supply pipeline and 1 package plant type clarifier constructed	R25 072 000.00	R10 000 000.00	R0.00	RBIG
By reducing water services backlog with 90% by June 2027	Construction of Mooihoek Reservoirs phase 4H1	500 households without access to water services	12Ml/day Mooihoek Water Treatment Works	Planning and design including documentation for construction of concrete reservoir	Planning and design including documentation for construction of concrete reservoir	R0.00	R15 000 000.00	R10 000 000. 00	RBIG
By reducing water services backlog with 90% by June 2027	Construction of Mooihoek Reservoirs phase 4H2	500 households without access to water services	12Ml/day Mooihoek Water Treatment Works	Planning and design including documentation for construction of concrete reservoir	Planning and design including documentation for construction of concrete reservoir	R0.00	R15 000 000.00	R10 000 000. 00	RBIG
	WSIG SCHEDULE 6B								
			Strategic objective 1:	To reduce water services ba	cklog with 90% by June	2027			
By reducing water services backlog with 90% by June 2027	Maebe Water Intervention Project – Phase V	988 households without access to reliable water services	4 kilometres of water pipeline and 2 boreholes completed	Number of boreholes electrical transformers installed.	3 boreholes electrical transformers installed	R5 710 250.12	R0.00	R0.00	WSIG

By reducing water services backlog with 90% by June 2027	Tukakgomo Water Intervention Phase V	486 households without access to water services	3.5 km of pipeline and water abstraction point	Number of km pipeline constructed, water metres installed and repairing of rising main	3km pipeline constructed, 486 water metres installed and 1km repairing of rising main	R3 340 500.00	R0.00	R0.00	WSIG
By reducing water services backlog with 90% by June 2027	Shakung water supply (work package 2)	97 296 households without access to water services	Dilapidated and collapsed water service infrastructure	Number of Boreholes equipped and number of km of pipeline constructed and Number water. metres installed	Developing Business plan and Technical Report	R0.00	R0.00	R25 000 000. 00	WSIG
Implementing scope through tender contracting strategy	Mapodile WC&DM	3125 households without access to water services	Feasibility studies and Business Plan	Number of km of reticulation network completed and number of water meter installed.	Developing Business plan and Technical Report	R0.00	R0.00	R0.00	WSIG
				WSIG SCHEDULE 5B		2007			
			Strategic objective 1:	To reduce water services ba	cklog with 90% by June 2	2027			
Dy radicalna water	14 11								
By reducing water services backlog with 90% by June 2027	Kgotlopong water intervention (work package 1)	650 households without access to water services	Dilapidated water service infrastructure	Number of boreholes equipped; km of pipelines constructed, and number of water metres installed	01 Borehole equipped; 12 km pipeline constructed	R43 963 000,00	R0.00	R0.00	WSIG
services backlog with	intervention (work	households without access to water		equipped; km of pipelines constructed, and number of water	12 km pipeline	R43 963 000,00 R0,00	R0.00	R0.00 R20 022 000. 00	WSIG

CHAPTER 5: INTEGRATION PHASE

INTRODUCTION

This chapter presents an integration phase of this IDP. It sums up the overarching frameworks, policies, strategies, and sector plans that seek to synergic ally address the challenges identified in the analysis phase and promote the principles of sustainable development. These will be discussed in accordance with the KPAs.

ALIGNMENT WITH SECTOR PLANS

The Municipal Systems Act states that municipalities must exercise their executive and legislative authority within the constitutional system of co-operative government. The IDP would be aligned with national and provincial governments' plans. Key development plans such as the National Development Plan and the Limpopo Development Plan to ensure alignment with national and provincial development priorities.

KPA 1: SPATIAL RATIONALE: SECTOR PLANS
KPA 1: SPATIAL RATIONALE: SECTOR PLANS

SECTOR PLAN	DESCRIPTION	STATUS
FTLM Spatial	The FTLM has developed its Spatial Development	SDF was adopted by Council in 2020
Development	Framework in 2018 in terms of the provision of section 12	under Council Resolution no: OC14/2020
Framework	of Spatial Planning and Land Use Management Act, Act	and it was gazetted on the 14 February
(SDF), 2020	16 of 2013.	2020.
FTLM Building	FTLM adopted the building regulations By-Law, 2018 in	Adopted by council in 2018 (council
regulations By-	terms of section 12(3) of the Municipal Systems act,	resolution number – (OC06/2018) and
Law, 2018	2000(Act No.32 2000) and the National Building	gazetted on the 21st of September 2018.
	regulations and Building standard Act, 1977.	
FTLM Land Use	The aim of the by-law is to regulate land use	By-law has been approved by the Council
Management By-	management and spatial planning development (future	(Council resolution OCO5/2018) and
law, 2018.	planning) as mandated by the SPLUMA, 2013.	gazetted on the 05/10/2018).
FTLM LUS, 2021	FTLM Land Use Scheme is being developed in terms of	FTLM LUS was adopted by council in
	the provision of Section 23(1) of the Spatial Planning and	2021, (Council resolution OCO5/2021)
	Land Use Management, Act 16 of 2013.	and gazetted on the 18/06/2021).
FTLM Land	The FTLM has adopted the Land Disposal Policy in 2017	The Land Disposal Policy was adopted
Disposal Policy,	and The main objective of this policy is to provide for the	by council in 2017 (Council resolution
2017	management, lease and disposal of Council's immovable	number – (SC39/2017)
	property in compliance with the Supply Chain	
	Management Policy.	
FTLM Housing	The Housing Sector Plan was adopted by Council in	The Land Disposal Policy was adopted
Sector Plan, 2018	2018. The Housing Sector Plan provides guidelines for	by council in 2018 (council resolution
	the delivery of adequate housing as enshrined in Sec	number – (SC26/2018)
	26(1) of the Constitution of the Republic of South Africa.	

SECTOR PLAN	DESCRIPTION	STATUS
FTLM Land Invasion	The FTLM has developed a Land Invasion Prevention	The FTLM Land Invasion
Prevention Strategy, 2018	Strategy in 2018. The Land Invasion Prevention Strategy	Prevention Strategy was
	is to explore mechanisms that can be used to prohibit	adopted by council in 2018
	invasion against municipal owned land which will in turn	
	assist the Municipality to regulate and maintain land	
	development within the jurisdiction of the Municipal area.	
FTLM Land Audit Report,	The purpose is to protect and identify municipal land	The FTLM Land Audit Report,
2019	and record the ownership of our citizens in FTLM	2019 was adopted by Council
	jurisdiction.	in 2019
Burgersfort Precinct Plan,	A precinct plan is a planning tool that sets out a vision	Burgersfort Precinct Plan,
2022	for the future development of a place. The Burgersfort	2022 was adopted by council
	Precinct Plan will establishes a planning and	in 2022, council resolution no.
	management framework to guide development and	SC15/2022
	land-use change within a delineated area with the aim	
	of achieving sustainable environmental, social and	
	economic objectives.	
Steelpoort Precinct Plan,	A precinct plan is a planning tool that sets out a vision	Steelpoort Precinct Plan, 2022
2022	for the future development of a place. The Burgersfort	was adopted by council in
	Precinct Plan will establishes a planning and	2022, ouncil resolution no.
	management framework to guide development and	OC89/2022
	land-use change within a delineated area with the aim	
	of achieving sustainable environmental, social and	
	economic objectives.	
Apel Precint Plan, 2022	A precinct plan is a planning tool that sets out a vision	Apel Precinct Plan, 2022 was
	for the future development of a place. The Apel Precinct	adopted by council in 2022
	Plan will establishes a planning and management	council resolution no.
	framework to guide development and land-use change	OC04/2022
	within a delineated area with the aim of achieving	
	sustainable environmental, social and economic	
	objectives.	
Burgersfort Densification	The policy is the strategic framework that seeks to	Densification policy, 2022 was
Policy, 2022	guide the intensification of development and the	adopted in 2022, Council
	creation of mixed-use developments that include	resolution no. OC 08/2022
	residential opportunities within the urban development	
	boundaries of Burgersfort and Steelpoort towns.	
Integrated Transport Plan,	The Fetakgomo Tubatse ITP maps an organizational	Integrated Transport Plan,
2021	process. through which the planning and delivery of	2021 was adopted in 2021,
	elements of transport systems are brought together.	Council resolution no.
	across modes, sectors, operators and institutions, with	SC53/2021
	the aim of increasing the net environmental and societal	
	benefits.	
Urban Regeneration	This strategy involves the investment of public money	Urban Regeneration Strategy,
Strategy, 2021	or private finance into areas in need of lasting	2021 was adopted in 2021,
	improvement. It focuses on the urban regeneration of	Council resolution no.
	Burgersfort and Steelpoort precincts.	OC61/2021

KPA: 2 INSTITUTIONAL TRANSFORMATION AND ORGANISATIONAL DEVELOPMENT

Human Resource Policies (The FTM has managed to develop, consolidate, and adopt its Human Resource Policies including)

Sector Plan	A brief description and overview
Bursary Policy	This policy was adopted by council on the 30 June 2022, Resolution No: SC41/2022
	PURPOSE:
	The purpose of this policy is to regulate and provide a framework through which financial
	aid and support can be provided to employees, deserving and needy students for
	advancement of their studies.
COVID-19 OHS Policy	This policy was adopted by council on the 30 June 2022, Resolution No: SC41/2022
	PURPOSE:
	The policy, as per Government Regulations and Directives intend to:
	Ensure measures are taken by Fetakgomo Tubatse Municipality under the OHSA to
	minimize the spread of COVD –19; Implement special measures in order to prevent the
	transmission of the virus; Provide and maintain as far as reasonably practicable, a safe
	working environment without risks to the health of employees and to eliminate and mitigate
	hazards or potential hazards; To ensure as far as reasonably practicable, that all persons
	who may be directly affected by their activities are not exposed to hazards to their health
	and safety.
Overtime Policy	This policy was adopted by council on the 30 June 2022, Resolution No: SC41/2022
	PURPOSE:
	To provide a fair and justifiable basis compensation of overtime in the Municipality, provide
	a framework for the regulation of overtime and adherence to Legislation relating to
	overtime and conform to the determination of earnings thresholds as issued by the
	Minister of Labour from time to time and also to provide control mechanisms on the
	performance of overtime by employees.
Recruitment, Selection and	This policy was adopted by council on the 30 June 2022, Resolution No: SC41/2022
Appointment of Staff Policy	PURPOSE:
	PURPOSE.
	The employment policy and its implementation is fundamentally aimed at matching
	the human resources to the strategic and operational needs of the Municipality and
	ensuring the full utilization and continued development of employees. All aspects of
	the staffing, structuring, recruitment, selection, interviewing and appointment of

Sector Plan	A brief description and overview	
	employees will be non-discriminatory and will afford applicants equal opportunity to	
	compete for vacant positions, except as provided in this policy with reference to	
	affirmative action and employment equity.	
Transfer Cocondment and	This policy was adopted by souncil on the 20 lune 2022 Description No. CC44/2022	
Transfer, Secondment and Acting in Higher or Equivalent	This policy was adopted by council on the 30 June 2022, Resolution No: SC41/2022	
Policy	PURPOSE:	
	To ensure that employees are seconded, transferred, and appointed to act in	
	higher positions in line with the Municipality's strategies of succession planning,	
	career management, staff retention, performance enhancement, and employment	
	equity, ensure that secondments and acting appointments are based on	
	knowledge of the job, abilities, skills, aptitude, experience, performance, and the	
	evaluation of the incumbent's post, regulate the transfers and secondments of employees to and across the Municipality's offices, sections, operating areas in	
	line with the operational requirements and provide management with a standard	
	framework for allowing employees to act in higher or equivalent positions	
Subsistence & Travel Policy	This policy was adopted by council on the 30 June 2022, Resolution No: SC41/2022	
,		
	PURPOSE:	
	To set out the basis for payment of subsistence allowance and travelling expenses	
	incurred for official trips undertaken by municipal representatives and set out the general	
	rules for the payment of subsistence and travelling expenses for attendance of approved	
	municipal businesses or activities.	
Travel Policy for Councillors	This policy was adopted by council on the 30 June 2022, Resolution No: SC41/2022	
	PURPOSE:	
	To provide the municipality with a comprehensive travel and out of pocket expenses policy	
	framework for councillors for implementation within the municipality and sets out the basis	
	for the payment of travel allowances and out of pocket expenses for official purposes.	
Records Management Policy	This policy was adopted by council on the 30 June 2022, Resolution No: SC41/2022	
	PURPOSE:	
	To provide specific requirements under which municipal records are effectively and	
	efficiently managed throughout their lifecycle and promotion of access to information.	
Employee Assistance Policy	This policy was adopted by council on the 30 June 2022, Resolution No: SC41/2022	
	PURPOSE:	

Sector Plan	A brief description and overview
	To provide guidance and standard framework of establishing and managing an Employee
	Assistance Programme.
Employment Equity Policy	This policy was adopted by council on the 30 June 2022, Resolution No: SC41/2022
	PURPOSE:
	To address under-representation of designated groups in all occupational categories and
	levels in the workforce. Specifically, under-representation of black people, as defined in
	the Act and people with disabilities, identify and developing strategies for the elimination
	of employment barriers in the Employment Policies and Practices of the Municipality,
	develop business-orientated strategies for the achievement of numerical goals and
	timetables for the implementation of affirmative action measures, establish procedures for
	the monitoring and enforcement of the implementation process.
Fleet Management Policy	This policy was adopted by council on the 30 June 2022, Resolution No: SC41/2022
	PURPOSE:
	To provide specific conditions under which the Municipality must manage provision of
	reliable transport, acquisition, repair, and maintenance of fleet.
Housing Allowance Policy	This policy was adopted by council on the 30 June 2022, Resolution No: SC41/2022
	PURPOSE:
	To guide the Municipality in implementation of Homeowners' Allowances.
Human Resources Planning	This policy was adopted by council on the 30 June 2022, Resolution No: SC41/2022
Policy	PURPOSE:
	To provide a standard framework for overall human resource planning, organisational
	structures, and developing annual HR Plan in line with the Municipality's business
	planning and Integrated Development Plan (IDP) process.
Internship. Experiential and	This policy was adopted by council on the 30 June 2022, Resolution No: SC41/2022
Learnership Policy	PURPOSE:
	To provide internship, learnership and experiential training to unemployed graduates and
	non - graduates within the Municipal jurisdiction. The Municipality is also committed to
	create an environment that will assist the youth with relevant skills, expertise and
	experience to enter the job market.
Leave Management Policy	This policy was adopted by council on the 30 June 2022, Resolution No: SC41/2022

Sector Plan	A brief description and overview	
	PURPOSE"	
	To guide all municipal employees on requirements for application of various types of leave available to them.	
Legal Aid Policy	This policy was adopted by council on the 30 June 2022, Resolution No: SC41/2022	
	PURPOSE:	
	To provide a standard framework for provision of legal aid to employees and councillors where appropriate.	
Sexual Harassment Policy	This policy was adopted by council on the 30 June 2022, Resolution No: SC41/2022	
	PURPOSE:	
	To ensure that employees are not subjected to any form of sexual harassment, persistent, unsolicited and unwanted sexual advances or suggestions made by one employee to another, regardless of gender and / or sexual orientation.	
Smoking Policy	This policy was adopted by council on the 30 June 2022, Resolution No: SC41/2022	
	PURPOSE:	
	To provide a healthy workplace environment, and to protect the health of all employees, councillors and municipal clients at the workplaces.	
Staff Retention Policy	This policy was adopted by council on the 30 June 2022, Resolution No: SC41/2022 PURPOSE:	
	To allow Council to effectively retain their competent staff by providing information on staff retention and some possible staff retention techniques, retain competent staff whose services are regarded as critical to achieve the mission and vision of the Municipality, identify individual's potential for assuming a higher degree of responsibility, help develop a skills base for succession planning, identify posts which require specialized skills and to determine the level of scarcity thereof and create and sustain a pleasant humane working environment where employees are given the opportunity to thrive.	
Training and Development	This policy was adopted by council on the 30 June 2022, Resolution No: SC41/2022	
Policy	PURPOSE:	
	To Support the achievement of the municipality's goals set out in the Integrated Development Plan by providing critical skills that ensure the delivery of quality services, promote the development and retention of competent municipal staff, including the	

development of technical, professional and specialist staff who have the required qualifications and skills, support the employment equity objectives, provide effective workplace learning and development practices, including coaching and mentoring, on-the-job learning and opportunities for the practical application of skills in the workplace and support and reinforce other capacity-building programmes in the municipality. Fetakgomo Tubatse Local Municipality (FTLM) Performance Management system, beyond the fulfilling of legislative requirements, is to serve as a primary mechanism to monitor, review and improve the implementation of the municipality's IDP. Disaster Recovery Policy This policy aims at ensuring that the municipality's ICT disaster of any kind like floods, building guidelines and performance revents and sevents and sevents and sevents. Disaster Recovery Policy This policy aims at ensuring that the municipality is adopted by council on the 30 June 2023, Resolution No: OC148/2023. This policy aims at ensuring that the municipality has backup system in place in the event of disaster of any kind like floods, building damage, power surge, firebreak and so forth for the solicy aims at supporting effective and efficient management of ICT resources to facilitate the achievement of the municipality's strategic objectives.	Sector Plan	A brief description and overview	
qualifications and skills, support the employment equity objectives, provide effective workplace learning and development practices, including coaching and mentoring, on-the-job learning and opportunities for the practical application of skills in the workplace and support and reinforce other capacity-building programmes in the municipality. Fetakgomo Tubatse Local Municipality (FTLM) performance Management system, beyond the fulfilling of legislative requirements, is to serve as a primary mechanism to monitor, review and improve the implementation of the municipality's IDP. Occupational Health and Safety Policy Safety Pol		development of technical, professional and specialist staff who have the required	
workplace learning and development practices, including coaching and mentoring, on-the- job learning and opportunities for the practical application of skills in the workplace and support and reinforce other capacity-building programmes in the municipality. The objectives of institutionalising Municipality (FTLM) Performance Management system, beyond the fulfilling of legislative requirements, is to serve as a primary mechanism to monitor, review and improve the implementation of the municipality's IDP. Occupational Health and Safety Policy Change Control Management Policy This policy is adopted by council on the 30 June 2023, Resolution No: OC148/2023. This policy aims at ensuring that the municipality has backup system in pleac in the event of disaster of any kind like floods, building damage, power surge, firebreak and so forth ICT Governance Framework Policy This policy is adopted by council on the 30 June 2023, Resolution No: OC148/2023. This policy aims at ensuring that the municipality has backup system in pleace in the event of disaster of any kind like floods, building damage, power surge, firebreak and so forth This policy aims at supporting effective and efficient management of ICT resources to facilitate the achievement of the municipality's strategic objectives.		•	·
job learning and opportunities for the practical application of skills in the workplace and support and reinforce other capacity-building programmes in the municipality. Fetakgomo Tubatse Local The objectives of institutionalising Municipality (FTLM) Performance Management system, beyond the fuffilling of legislative requirements, is to serve as a primary mechanism to monitor, review and improve the implementation of the municipality's IDP. Occupational Health and Safety Policy Safety			
Support and reinforce other capacity-building programmes in the municipality. Fetakgomo Tubatse Local Municipality (FTLM) performance Management system, beyond the fulfilling of legislative requirements, is to serve as a primary mechanism to monitor, review and improve the implementation of the municipality's IDP. Occupational Health and Safety Policy Occupational Health and Safety policy was developed, need for the policy stems from safety policy to Occupational Health and Safety Policy This policy aims at establishing minimum rules, guidelines and standards for passwords creation and management used to login to the municipality's ICT. Data Centre Policy This policy is adopted by council on the 30 June 2023, Resolution No: OC148/2023. This policy aims at providing guidelines and procedures relating to access, control, environmental control, and operations of the ICT data centre Disaster Recovery Policy This policy is adopted by council on the 30 June 2023, Resolution No: OC148/2023. This policy aims at providing guidelines and procedures relating to access, control, environmental control, and operations of the ICT data centre Disaster Recovery Policy This policy is adopted by council on the 30 June 2023, Resolution No: OC148/2023. This policy aims at ensuring that the municipality has backup system in place in the event of disaster of any kind like floods, building damage, power surge, firebreak and so forth ICT Governance Framework Policy This policy aims at supporting effective and efficient management of ICT resources to facilitate the achievement of the municipality's strategic objectives.			
Fetakgomo Tubatse Local Municipality (FTLM) performance Management (FTLM) performance Management (the fulfilling of legislative requirements, is to serve as a primary mechanism to monitor, review and improve the implementation of the municipality's IDP. Occupational Health and Safety Policy Occupational Health and Safety Policy This policy aims at establishing minimum rules, guidelines and procedures relating to Access, control, environmental control, and operations of the municipality's IDP. This policy is adopted by council on the 30 June 2023, Resolution No: OC148/2023. This policy aims at ensuring that the municipality has backup system in place in the event of disaster of any kind like floods, building damage, power surge, firebreak and so forth This policy aims at supporting effective and efficient management of ICT resources to facilitate the achievement of the municipality's strategic objectives.			
Municipality (FTLM) performance Management the fulfilling of legislative requirements, is to serve as a primary mechanism to monitor, review and improve the implementation of the municipality's IDP. Occupational Health and Safety Policy Occupational Health and Safety policy was developed, need for the policy stems from safety policy to Occupational Health and safety Act, 1993 which requires employees including municipalities amongst other things to develope and adopt an occupational health. Change Control Management Policy This policy aims at establishing minimum rules, guidelines and standards for passwords creation and management used to login to the municipality's ICT. Data Centre Policy This policy is adopted by council on the 30 June 2023, Resolution No: OC148/2023. This policy aims at providing guidelines and procedures relating to access, control, environmental control, and operations of the ICT data centre Disaster Recovery Policy This policy aims at ensuring that the municipality has backup system in place in the event of disaster of any kind like floods, building damage, power surge, firebreak and so forth ICT Governance Framework Policy This policy aims at supporting effective and efficient management of ICT resources to facilitate the achievement of the municipality's strategic objectives.	Fetakgomo Tubatse Local		
performance Management the fulfilling of legislative requirements, is to serve as a primary mechanism to monitor, review and improve the implementation of the municipality's IDP. Occupational Health and Safety Policy Occupational Health and Safety Policy Active Control Management and Man		,	
framework. Serve as a primary mechanism to monitor, review and improve the implementation of the municipality's IDP. Description of the municipality's IDP. Occupational Health and Safety policy was developed, need for the policy stems from safety policy to Occupational Health and Safety policy to Occupational Health and Safety policy as developed and adopt an occupational health. Change Control Management This policy is adopted by council on the 30 June 2023, Resolution No: OC148/2023. This policy aims at establishing minimum rules, guidelines and standards for passwords creation and management used to login to the municipality's ICT. Data Centre Policy This policy is adopted by council on the 30 June 2023, Resolution No: OC148/2023. This policy aims at providing guidelines and procedures relating to access, control, environmental control, and operations of the ICT data centre Disaster Recovery Policy This policy is adopted by council on the 30 June 2023, Resolution No: OC148/2023. This policy aims at providing guidelines and procedures relating to access, control, environmental control, and operations of the ICT data centre Disaster Recovery Policy This policy aims at ensuring that the municipality has backup system in place in the event of disaster of any kind like floods, building damage, power surge, firebreak and so forth ICT Governance Framework Policy This policy is adopted by council on the 30 June 2023, Resolution No: OC148/2023. This policy aims at ensuring that the municipality has backup system in place in the event of disaster of any kind like floods, building damage, power surge, firebreak and so forth This policy aims at supporting effective and efficient management of ICT resources to facilitate the achievement of the municipality's strategic objectives.			
review and improve the implementation of the municipal employees started 2023/2024 financial year. Both Organisational and Operational performance managements are housed in the performance management and Monitoring and evaluation units under Municipal manager's office. Occupational Health and Occupational Health and Safety policy was developed, need for the policy stems from safety Policy Safety Policy This policy is adopted by council on the 30 June 2023, Resolution No: OC148/2023. This policy aims at establishing minimum rules, guidelines and standards for passwords creation and management used to login to the municipality's ICT. Data Centre Policy This policy is adopted by council on the 30 June 2023, Resolution No: OC148/2023. This policy aims at providing guidelines and procedures relating to access, control, environmental control, and operations of the ICT data centre Disaster Recovery Policy This policy is adopted by council on the 30 June 2023, Resolution No: OC148/2023. This policy aims at ensuring that the municipality has backup system in place in the event of disaster of any kind like floods, building damage, power surge, firebreak and so forth ICT Governance Framework Policy This policy is adopted by council on the 30 June 2023, Resolution No: OC148/2023. This policy aims at ensuring that the municipality has backup system in place in the event of disaster of any kind like floods, building damage, power surge, firebreak and so forth ICT Governance Framework Policy This policy is adopted by council on the 30 June 2023, Resolution No: OC148/2023. This policy aims at ensuring that the municipality has backup system in place in the event of disaster of any kind like floods, building damage, power surge, firebreak and so forth ICT Governance Framework Policy This policy aims at supporting effective and efficient management of ICT resources to facilitate the achievement of the municipality's strategic objectives.			
the municipality's IDP. started 2023/2024 financial year. Both Organisational and Operational performance managements are housed in the performance management and Monitoring and evaluation units under Municipal manager's office. Occupational Health and Safety Policy was developed, need for the policy stems from safety Policy to Occupational Health and safety Act, 1993 which requires employers, including municipalities amongst other things to develop and adopt an occupational health. Change Control Management Policy This policy is adopted by council on the 30 June 2023, Resolution No: OC148/2023. This policy aims at establishing minimum rules, guidelines and standards for passwords creation and management used to login to the municipality's ICT. Data Centre Policy This policy is adopted by council on the 30 June 2023, Resolution No: OC148/2023. This policy aims at providing guidelines and procedures relating to access, control, environmental control, and operations of the ICT data centre Disaster Recovery Policy This policy aims at ensuring that the municipality has backup system in place in the event of disaster of any kind like floods, building damage, power surge, firebreak and so forth ICT Governance Framework Policy This policy is adopted by council on the 30 June 2023, Resolution No: OC148/2023. This policy aims at supporting effective and efficient management of ICT resources to facilitate the achievement of the municipality's strategic objectives.			
Organisational and Operational performance managements are housed in the performance management and Monitoring and evaluation units under Municipal manager's office. Occupational Health and Safety policy was developed, need for the policy stems from safety Policy to Occupational Health and safety Act, 1993 which requires employers, including municipalities amongst other things to develop and adopt an occupational health. Change Control Management This policy is adopted by council on the 30 June 2023, Resolution No: OC148/2023. This policy aims at establishing minimum rules, guidelines and standards for passwords creation and management used to login to the municipality's ICT. Data Centre Policy This policy is adopted by council on the 30 June 2023, Resolution No: OC148/2023. This policy aims at providing guidelines and procedures relating to access, control, environmental control, and operations of the ICT data centre Disaster Recovery Policy This policy is adopted by council on the 30 June 2023, Resolution No: OC148/2023. This policy aims at ensuring that the municipality has backup system in place in the event of disaster of any kind like floods, building damage, power surge, firebreak and so forth ICT Governance Framework Policy This policy is adopted by council on the 30 June 2023, Resolution No: OC148/2023. This policy aims at supporting effective and efficient management of ICT resources to facilitate the achievement of the municipality's strategic objectives.		·	
performance managements are housed in the performance management and Monitoring and evaluation units under Municipal manager's office. Occupational Health and Occupational Health and Safety policy was developed, need for the policy stems from safety Policy Safety Policy This policy is adopted by council on the 30 June 2023, Resolution No: OC148/2023. This policy aims at establishing minimum rules, guidelines and standards for passwords creation and management used to login to the municipality's ICT. Data Centre Policy This policy aims at providing guidelines and procedures relating to access, control, environmental control, and operations of the ICT data centre Disaster Recovery Policy This policy is adopted by council on the 30 June 2023, Resolution No: OC148/2023. This policy aims at providing guidelines and procedures relating to access, control, environmental control, and operations of the ICT data centre Disaster Recovery Policy This policy is adopted by council on the 30 June 2023, Resolution No: OC148/2023. This policy aims at ensuring that the municipality has backup system in place in the event of disaster of any kind like floods, building damage, power surge, firebreak and so forth ICT Governance Framework Policy This policy is adopted by council on the 30 June 2023, Resolution No: OC148/2023. This policy aims at supporting effective and efficient management of ICT resources to facilitate the achievement of the municipality's strategic objectives.			-
Monitoring and evaluation units under Municipal manager's office. Occupational Health and Safety policy was developed, need for the policy stems from safety Policy Safety Policy to Occupational Health and safety Act, 1993 which requires employers, including municipalities amongst other things to develop and adopt an occupational health. Change Control Management This policy is adopted by council on the 30 June 2023, Resolution No: OC148/2023. This policy aims at establishing minimum rules, guidelines and standards for passwords creation and management used to login to the municipality's ICT. Data Centre Policy This policy is adopted by council on the 30 June 2023, Resolution No: OC148/2023. This policy aims at providing guidelines and procedures relating to access, control, environmental control, and operations of the ICT data centre Disaster Recovery Policy This policy is adopted by council on the 30 June 2023, Resolution No: OC148/2023. This policy aims at ensuring that the municipality has backup system in place in the event of disaster of any kind like floods, building damage, power surge, firebreak and so forth ICT Governance Framework Policy This policy is adopted by council on the 30 June 2023, Resolution No: OC148/2023. This policy aims at supporting effective and efficient management of ICT resources to facilitate the achievement of the municipality's strategic objectives.			performance managements are housed in
Municipal manager's office. Occupational Health and Safety Policy affects of the policy stems from safety Policy below to Occupational Health and safety Act, 1993 which requires employers, including municipalities amongst other things to develop and adopt an occupational health. Change Control Management Policy This policy is adopted by council on the 30 June 2023, Resolution No: OC148/2023. This policy aims at establishing minimum rules, guidelines and standards for passwords creation and management used to login to the municipality's ICT. Data Centre Policy This policy is adopted by council on the 30 June 2023, Resolution No: OC148/2023. This policy aims at providing guidelines and procedures relating to access, control, environmental control, and operations of the ICT data centre Disaster Recovery Policy This policy is adopted by council on the 30 June 2023, Resolution No: OC148/2023. This policy aims at ensuring that the municipality has backup system in place in the event of disaster of any kind like floods, building damage, power surge, firebreak and so forth ICT Governance Framework Policy This policy is adopted by council on the 30 June 2023, Resolution No: OC148/2023. This policy aims at supporting effective and efficient management of ICT resources to facilitate the achievement of the municipality's strategic objectives.			the performance management and
Occupational Health and Safety Policy was developed, need for the policy stems from safety Policy below to Occupational Health and safety Act, 1993 which requires employers, including municipalities amongst other things to develop and adopt an occupational health. Change Control Management This policy is adopted by council on the 30 June 2023, Resolution No: OC148/2023. This policy aims at establishing minimum rules, guidelines and standards for passwords creation and management used to login to the municipality's ICT. Data Centre Policy This policy is adopted by council on the 30 June 2023, Resolution No: OC148/2023. This policy aims at providing guidelines and procedures relating to access, control, environmental control, and operations of the ICT data centre Disaster Recovery Policy This policy is adopted by council on the 30 June 2023, Resolution No: OC148/2023. This policy aims at ensuring that the municipality has backup system in place in the event of disaster of any kind like floods, building damage, power surge, firebreak and so forth ICT Governance Framework Policy This policy is adopted by council on the 30 June 2023, Resolution No: OC148/2023. This policy aims at supporting effective and efficient management of ICT resources to facilitate the achievement of the municipality's strategic objectives.			Monitoring and evaluation units under
Safety Policy safety policy to Occupational Health and safety Act, 1993 which requires employers, including municipalities amongst other things to develop and adopt an occupational health. Change Control Management Policy This policy is adopted by council on the 30 June 2023, Resolution No: OC148/2023. This policy aims at establishing minimum rules, guidelines and standards for passwords creation and management used to login to the municipality's ICT. Data Centre Policy This policy is adopted by council on the 30 June 2023, Resolution No: OC148/2023. This policy aims at providing guidelines and procedures relating to access, control, environmental control, and operations of the ICT data centre Disaster Recovery Policy This policy is adopted by council on the 30 June 2023, Resolution No: OC148/2023. This policy aims at ensuring that the municipality has backup system in place in the event of disaster of any kind like floods, building damage, power surge, firebreak and so forth ICT Governance Framework Policy This policy is adopted by council on the 30 June 2023, Resolution No: OC148/2023. This policy aims at supporting effective and efficient management of ICT resources to facilitate the achievement of the municipality's strategic objectives.			Municipal manager's office.
Safety Policy safety policy to Occupational Health and safety Act, 1993 which requires employers, including municipalities amongst other things to develop and adopt an occupational health. Change Control Management Policy This policy is adopted by council on the 30 June 2023, Resolution No: OC148/2023. This policy aims at establishing minimum rules, guidelines and standards for passwords creation and management used to login to the municipality's ICT. Data Centre Policy This policy is adopted by council on the 30 June 2023, Resolution No: OC148/2023. This policy aims at providing guidelines and procedures relating to access, control, environmental control, and operations of the ICT data centre Disaster Recovery Policy This policy is adopted by council on the 30 June 2023, Resolution No: OC148/2023. This policy aims at ensuring that the municipality has backup system in place in the event of disaster of any kind like floods, building damage, power surge, firebreak and so forth ICT Governance Framework Policy This policy is adopted by council on the 30 June 2023, Resolution No: OC148/2023. This policy aims at supporting effective and efficient management of ICT resources to facilitate the achievement of the municipality's strategic objectives.	Occupational Health and	Occupational Health and Safaty policy was developed, need for the policy stams from	
including municipalities amongst other things to develop and adopt an occupational health. Change Control Management Policy This policy is adopted by council on the 30 June 2023, Resolution No: OC148/2023. This policy aims at establishing minimum rules, guidelines and standards for passwords creation and management used to login to the municipality's ICT. Data Centre Policy This policy is adopted by council on the 30 June 2023, Resolution No: OC148/2023. This policy aims at providing guidelines and procedures relating to access, control, environmental control, and operations of the ICT data centre Disaster Recovery Policy This policy is adopted by council on the 30 June 2023, Resolution No: OC148/2023. This policy aims at ensuring that the municipality has backup system in place in the event of disaster of any kind like floods, building damage, power surge, firebreak and so forth ICT Governance Framework Policy This policy is adopted by council on the 30 June 2023, Resolution No: OC148/2023. This policy aims at supporting effective and efficient management of ICT resources to facilitate the achievement of the municipality's strategic objectives.	·		
Change Control Management Policy This policy is adopted by council on the 30 June 2023, Resolution No: OC148/2023. This policy aims at establishing minimum rules, guidelines and standards for passwords creation and management used to login to the municipality's ICT. Data Centre Policy This policy is adopted by council on the 30 June 2023, Resolution No: OC148/2023. This policy aims at providing guidelines and procedures relating to access, control, environmental control, and operations of the ICT data centre Disaster Recovery Policy This policy is adopted by council on the 30 June 2023, Resolution No: OC148/2023. This policy aims at ensuring that the municipality has backup system in place in the event of disaster of any kind like floods, building damage, power surge, firebreak and so forth ICT Governance Framework Policy This policy is adopted by council on the 30 June 2023, Resolution No: OC148/2023. This policy aims at supporting effective and efficient management of ICT resources to facilitate the achievement of the municipality's strategic objectives.	Galety Folloy		
Policy This policy aims at establishing minimum rules, guidelines and standards for passwords creation and management used to login to the municipality's ICT. Data Centre Policy This policy is adopted by council on the 30 June 2023, Resolution No: OC148/2023. This policy aims at providing guidelines and procedures relating to access, control, environmental control, and operations of the ICT data centre Disaster Recovery Policy This policy is adopted by council on the 30 June 2023, Resolution No: OC148/2023. This policy aims at ensuring that the municipality has backup system in place in the event of disaster of any kind like floods, building damage, power surge, firebreak and so forth ICT Governance Framework Policy This policy aims at supporting effective and efficient management of ICT resources to facilitate the achievement of the municipality's strategic objectives.			vio develop and daept an ecoapational meant.
This policy aims at establishing minimum rules, guidelines and standards for passwords creation and management used to login to the municipality's ICT. Data Centre Policy This policy is adopted by council on the 30 June 2023, Resolution No: OC148/2023. This policy aims at providing guidelines and procedures relating to access, control, environmental control, and operations of the ICT data centre Disaster Recovery Policy This policy is adopted by council on the 30 June 2023, Resolution No: OC148/2023. This policy aims at ensuring that the municipality has backup system in place in the event of disaster of any kind like floods, building damage, power surge, firebreak and so forth ICT Governance Framework Policy This policy is adopted by council on the 30 June 2023, Resolution No: OC148/2023. This policy aims at supporting effective and efficient management of ICT resources to facilitate the achievement of the municipality's strategic objectives.		This policy is adopted by council on the 30 J	lune 2023, Resolution No: OC148/2023.
Creation and management used to login to the municipality's ICT. Data Centre Policy This policy is adopted by council on the 30 June 2023, Resolution No: OC148/2023. This policy aims at providing guidelines and procedures relating to access, control, environmental control, and operations of the ICT data centre Disaster Recovery Policy This policy is adopted by council on the 30 June 2023, Resolution No: OC148/2023. This policy aims at ensuring that the municipality has backup system in place in the event of disaster of any kind like floods, building damage, power surge, firebreak and so forth ICT Governance Framework Policy This policy is adopted by council on the 30 June 2023, Resolution No: OC148/2023. This policy aims at supporting effective and efficient management of ICT resources to facilitate the achievement of the municipality's strategic objectives.	Policy	This policy aims at establishing minimum ru	lles, guidelines and standards for passwords
Data Centre Policy This policy is adopted by council on the 30 June 2023, Resolution No: OC148/2023. This policy aims at providing guidelines and procedures relating to access, control, environmental control, and operations of the ICT data centre Disaster Recovery Policy This policy is adopted by council on the 30 June 2023, Resolution No: OC148/2023. This policy aims at ensuring that the municipality has backup system in place in the event of disaster of any kind like floods, building damage, power surge, firebreak and so forth ICT Governance Framework Policy This policy is adopted by council on the 30 June 2023, Resolution No: OC148/2023. This policy aims at supporting effective and efficient management of ICT resources to facilitate the achievement of the municipality's strategic objectives.			
This policy aims at providing guidelines and procedures relating to access, control, environmental control, and operations of the ICT data centre Disaster Recovery Policy This policy is adopted by council on the 30 June 2023, Resolution No: OC148/2023. This policy aims at ensuring that the municipality has backup system in place in the event of disaster of any kind like floods, building damage, power surge, firebreak and so forth ICT Governance Framework Policy This policy is adopted by council on the 30 June 2023, Resolution No: OC148/2023. This policy aims at supporting effective and efficient management of ICT resources to facilitate the achievement of the municipality's strategic objectives.		-	
Disaster Recovery Policy This policy is adopted by council on the 30 June 2023, Resolution No: OC148/2023. This policy aims at ensuring that the municipality has backup system in place in the event of disaster of any kind like floods, building damage, power surge, firebreak and so forth ICT Governance Framework Policy This policy is adopted by council on the 30 June 2023, Resolution No: OC148/2023. This policy aims at supporting effective and efficient management of ICT resources to facilitate the achievement of the municipality's strategic objectives.	Data Centre Policy	This policy is adopted by council on the 30 J	lune 2023, Resolution No: OC148/2023.
Disaster Recovery Policy This policy is adopted by council on the 30 June 2023, Resolution No: OC148/2023. This policy aims at ensuring that the municipality has backup system in place in the event of disaster of any kind like floods, building damage, power surge, firebreak and so forth ICT Governance Framework Policy This policy is adopted by council on the 30 June 2023, Resolution No: OC148/2023. This policy aims at supporting effective and efficient management of ICT resources to facilitate the achievement of the municipality's strategic objectives.		This policy aims at providing guidelines a	and procedures relating to access, control,
This policy aims at ensuring that the municipality has backup system in place in the event of disaster of any kind like floods, building damage, power surge, firebreak and so forth ICT Governance Framework Policy This policy is adopted by council on the 30 June 2023, Resolution No: OC148/2023. This policy aims at supporting effective and efficient management of ICT resources to facilitate the achievement of the municipality's strategic objectives.		environmental control, and operations of the	ICT data centre
This policy aims at ensuring that the municipality has backup system in place in the event of disaster of any kind like floods, building damage, power surge, firebreak and so forth ICT Governance Framework Policy This policy is adopted by council on the 30 June 2023, Resolution No: OC148/2023. This policy aims at supporting effective and efficient management of ICT resources to facilitate the achievement of the municipality's strategic objectives.			
of disaster of any kind like floods, building damage, power surge, firebreak and so forth ICT Governance Framework Policy This policy is adopted by council on the 30 June 2023, Resolution No: OC148/2023. This policy aims at supporting effective and efficient management of ICT resources to facilitate the achievement of the municipality's strategic objectives.	Disaster Recovery Policy	This policy is adopted by council on the 30 J	lune 2023, Resolution No: OC148/2023.
ICT Governance Framework Policy This policy aims at supporting effective and efficient management of ICT resources to facilitate the achievement of the municipality's strategic objectives.		This policy aims at ensuring that the municip	pality has backup system in place in the event
Policy This policy aims at supporting effective and efficient management of ICT resources to facilitate the achievement of the municipality's strategic objectives.		of disaster of any kind like floods, building da	amage, power surge, firebreak and so forth
Policy This policy aims at supporting effective and efficient management of ICT resources to facilitate the achievement of the municipality's strategic objectives.	ICT Governance Framework	This policy is adopted by council on the 30 June 2023. Pesalution No. 0C149/2023	
This policy aims at supporting effective and efficient management of ICT resources to facilitate the achievement of the municipality's strategic objectives.			
			-
ICT Backup Policy This policy is adopted by council on the 30 June 2023, Resolution No: OC148/2023		facilitate the achievement of the municipality	's strategic objectives.
	ICT Backup Policy	This policy is adopted by council on the 30 June 2023, Resolution No: OC148/2023	

Sector Plan	A brief description and overview
	This policy is aimed a.t defining controls that will enforce regular backups and support
	activities so that any risks associated to the management of data backup and recovery
	are mitigated.
ICT Cyber Security Procedure	This policy is adopted by council on the 30 June 2023, Resolution No: OC148/2023.
Policy	This policy aims at creating a secure, reliable and trustworthy cyber security environment
	that facilitates the protection of critical information and infrastructure whilst strengthening
	human values and awareness of cyber security in support of the municipality's 2043 City
	Development vision.
ICT Equipment Usage Policy	This policy is adopted by council on the 30 June 2023, Resolution No: OC148/2023.
	This policy aims at providing the municipality with ICT equipment usage to apply an
	effective and consistent standard for the ICT equipment and software in use by the
	municipality.
ICT Firewall Policy	This policy is adopted by council on the 30 June 2023, Resolution No: OC148/2023.
	This policy aims at establishing a control point where access controls may be enforced
	thus controlling network connectivity and network services.
ICT Incident and Problem	This policy is adopted by council on the 30 June 2023, Resolution No: OC148/2023.
Management Policy	This policy aims at ensuring that unexpected disruptive events are managed and
	responded to with the objective of controlling the impact to the municipality's business
	within acceptable levels.
ICT Network Management	This policy is adopted by council on the 30 June 2023, Resolution No: OC148/2023.
Policy	This policy aims at establishing standards and directives for the allocation, administration
	and usage of IP Addresses throughout the municipality's network infrastructure.
ICT Security Policy	This policy is adopted by council on the 30 June 2023, Resolution No: OC148/2023.
	This policy aims at providing the municipality with minimum rules, guidelines and
	standards to apply an effective and consistent level of security to all information and
	communication systems that process the municipality's information.
ICT User Account	This policy is adopted by council on the 30 June 2023, Resolution No: OC148/2023.
Management Policy	This policy aims at establishing minimum rules, guidelines and standards for passwords
	creation and management used to login to the municipality's ICT.

A brief description and overview
This policy is adopted by council on the 30 June 2023, Resolution No: OC148/2023.
This policy aims at promoting public sector risk management framework to create a
favourable risk management culture at all levels within the municipality and to improve risk
transparency.
The Legal Policy and Procedure Council Resolution No. (C42/2014). The purpose of this
Legal Services Policy and Procedure is to define the scope of legal services provided by
the Municipality; define the responsibilities of officers or consultants involved in the
provision of legal services; define the responsibilities of employees within the Municipality
in relation to accessing legal services; and establish procedures for the management of
legal services and matters.
ICT Firewall Policy Council Resolution No. (C43/2014). The purpose of this ICT Firewall
Policy is to allow or block unauthorized network or Internet devices and services sending
traffic or receiving traffic over a network. To define standards for provisioning security
devices owned and/or operated by FTM. The main objective is to prevent exploitation of
insecure services, restrict inbound/outbound traffic from unregistered devices, control
inbound/outbound access to/from specific services or devices and monitor traffic volumes;
to provide guidance on when firewalls are required or recommended.
The FTM developed Information Technology Backup Policy Review and adopted Council
Resolution No: C70/2014.The purpose of this policy) must be copied onto secure storage
media on a regular basis (i.e., backed up), for the purpose of disaster recovery and
business resumption. This policy outlines the minimum requirements for the creation and
retention of backups. Special backup needs which exceed these minimum requirements,
should be accommodated on an individual basis.

BY-LAWS

The following by-laws exist within the Municipality:

Sector Plan	A brief description and overview
Standard Child Care Facilities By-Law	The By-law provides for procedures, methods and practices to regulate child care facilities.
By-Law Relating To Streets	The By-law provides for procedures, methods and practices to regulate the utilisation of streets.
Billboards By-Law	It provides for procedures, methods and practices to regulate billboards.

Sector Plan	A brief description and overview
Building Regulations By Law	It protects public health and safety as it relates to construction and occupancy of buildings and structures. It further promotes good practice in the design and construction of buildings for people in or around the buildings and others affected by the buildings.
Fetakgomo Atok Thusong Service Centre (TSC) Policy (CSC03/09)	This policy seeks to promote cost effective, integrated, efficient and sustainable service provision. It attempts to ensure equitable and effective access to government information and services to the people, thereby building partnership between government, local communities, civil society and private sector.

KPA: 3 BASIC SERVICE DELIVERY AND INFRASTRUCTURE PLANNING: SECTOR PLANS

Sector Plan	A brief description and overview		
Water Services	The plan seek to achieve the following key objectives: Analyze the current level of		
And	services to the communities, determine the desired level of services by the		
maintenance strategy	community, determine future demand and forecasts, lifecycle of assets including		
	background data, routine maintenance plan and information flow requirements.		
Water Sector Plan	The FTM has and reviewed the Water Sector Plan in the 2006/2007 Financial Year.		
	The plan was adopted by the Council in the 2007/2008 financial year. The ultimate		
	goal of the plan is to facilitate and influence the provision of portable water within		
	all areas of Fetakgomo. The objectives include the integration of the water sector		
	plan with the overall water needs outlined in this IDP and to consider various		
	environmental requirements of water for economic development.		
Procedure Manual:	The purpose of the Operations Manual is to regulate the use and operations of the		
Grader, Tipper Truck and	municipal Grader, TLB and Tipper Truck		
TLB			

KPA: 4 LOCAL ECONOMIC DEVELOPMENT: SECTOR PLANS

Sector Plan	A brief description and overview	STATUS
Local Economic	The newly merged municipality is	Draft LED strategy adopted by council
Development Strategy	currently in progress to have the two	March 2024 waiting to serve to council
	LED Strategies rationalized. The	
	framework is need to align to the	
	municipal SDF, LUMS and NDP. The	
	framework should be inclusive of a	
	Marketing Strategy, Tourism Strategy	
	and guide the establishment of the SEZ	
	within FTLM.	
A socioeconomic status	This report presents the socioeconomic	status strategy for the Fetakgomo Tubatse
review strategy	Local Municipality (FTLM). The objective	is to understand and address the prevailing
	socioeconomic challenges and opportu	inities within the municipality, and related
	recommendations. The report is focused	d on key socioeconomic determinants such

Sector Plan	A brief description and overview STATUS	
	as education, health, and poverty/income, to elucidate important components	
	essential for cultivating a sustainable and thriving community. 31st March 2023	
Long term growth and development strategy	This Long term economic growth strategy (LTEGS) for the Fetakgomo Tubatse Local Municipality (FTLM) aims to guide the FTLM for four IDP iterations, -thus for a period of twenty years from the current 2023/24 IDP cycle. Effectively, the Long term economic growth strategy will cover the period between 2024-2044. 31 March 2024	
Investment promotion	The Investment Promotion strategy developed in 31 March 2024, its main objectives	
strategy	is to sets out a new investment framework, under which the Fetakgomo Tubatse Local Municipality (FTLM) an undertake investments against the following broad categories:	
	a. investments in property funds, bond funds, equities and multi asset classes;	
	b. maximising the use of and value of our own assets (land & buildings);	
	c. acquisitions & investments, which derive a service outcome or Council priority, and which generate a commercial return;	
	d. investments for policy, social, community benefits	
Tourism Master Plan Small Micro Medium	The FTM has adopted council resolution no :(DP19/10) the Tourism Plan which seeks to provide tourism guidelines within Fetakgomo. The main purpose of the plan is to promote tourism within the FTM. The merged municipality is underway in merging the two LED from both municipalities and have 1 concise document. The final LED Strategy will be inclusive of a Tourism Plan and Marketing Plan. The draft document under review	
Enterprises By-Law	The draft document under review	
Street Trading By-Laws	The municipality aims at regulating and formalising the informal street trading economic activities more especially through the municipal CBD. The municipality needs to have a framework that enables a step by step procedural process were communities and the enforcement unit would have had active participation in the draft document prior to implementation.	

Sector Plan	A brief description and overview	STATUS
SLP Policy	This framework will assist the municipality to keep track and maintain the Social Labour Plans (SLP) and (CSI) submitted by mines to DMR for their mining licences applications and commitments.	DRAFT adopted by council 31 January 2024 (Resolution: OC90/2024
	The document/framework would guide service delivery projects co-ordinated by the municipality and mining sector. The framework will be incorporating the vision that the municipality has in terms of development through the SDF, LUMS and guide also investment opportunities between the mining houses in anticipation of the establishment of an industrialised economic hub. The industrialised economic hub would be informed by the SEZ Policy to be drafted by council.	
FTLM GRANT FUNDING POLICY	Approved by council in 2023,	
FTLM MARKETING PLAN	To be included in the LED Strategy	
FTLM SMME BY-LAW	Draft in awaiting PPP virtual with Cllrs , s	submission to council for approval
SEZ INSTITUTIONAL FRAMEWORK	establishment of a Special Economic Zopromoting sustainable development. For (FTSEZ) is earmarked for kickstarting the of the FTSEZ is to unlock the industrial development within FTLM and the Limp amongst key public and private sector state of necessary development tools and required.	y (FTLM) has been designated for the one (SEZ), which creates an opportunity for etakgomo Tubatse Special Economic Zone e move towards industrialisation. The vision all ecosystem and promote socio-economic topo province through coordinated planning akeholders as well as guiding the deployment uired infrastructure. Approved in March 2024
Manufacturing industrial masterplan	the manufacturing sector master plan air growth. It will ensure that the benefits of equitably across society, addressing issu. Therefore, this master plan is a crucial rodevelopment. It serves as a comprehens create jobs, attract foreign investment, and manufacturing practices. Approved in Ma	manufacturing development are spread ues of income inequality and poverty. Dadmap for sustainable economic sive guide to diversify the local economy, and promote responsible and green
Agricultural Master Plan	Draft 2024	
Battlefield study	Draft 2024	
Financial inclusion	Draft 2024	
strategy		

Sector Plan	A brief description and overview	STATUS
Township rural	Draft 2024	
economy study		
Good governance study	Draft 2024	
City development	Draft 2024	
strategy Vision 20243		

KPA: 5 FINANCIAL VIABILITIES: SECTOR PLANS

Financial Policies	Council Resolutions
Principles and policy on credit control and debt	COUNCIL ADOPTED THE POLICIES ON THE 30 MAY
collection,	2024, RESOLUTION NO: SC63/2024
Principles and policy on Indigent consumers,	
Assets management policy,	
Tariff policy,	
Borrowing policy,	
Budget policy,	
Virement policy	
Cash management and Investment policy,	
Property rates policy,	
Property Rates By-law	
Supply Chain Management Policy	
Contracts and Compliance Policy	
Funding and Reserves Policy,	
Cost Containment Policy	
Insurance Policy	
Loss Control Policy	
Strategic Asset Management Policy	
Claims and Loss control Policy	

Sector Plan	A brief description and overview
Revenue Enhance Strategy SC63/2024	Revenue Enhancement Plan for the Fetakgomo Tubatse Local Municipality has developed a revenue enhancement plan. Its main objectives are to put in place systems and programs that will assist the municipality in maximizing its revenue collection. The plan is aligned with the PGDS, NSDP FTLM LED strategy and other provincial and national documents that inform growth and development.
	The FTLM has adopted the Revenue Enhancement Strategy on 30 May 2024. The strategy is intended to enhance the revenue base of FTLM.
Fixed Assets Policy	The FTM has adopted the Fixed Assets Policy on the 30 May 2024.
Financial Management Pla	The FTLM has at the moment the three/3 year's Financial Plan adopted 30 May 2024, which addresses the financial challenges highlighted in the Analysis Phase. The financial priority of the municipality is viability and sustainability. The Financial Plan is aligned to the Medium-Term Revenue Expenditure Framework and caters for the income, revenue and expenditure for the year

Sector Plan	A brief description and overview
	under review as well as two outer years. This plan is under the stewardship of the Finance Department. The process of extending the financial plan to cover
	five years throughout will unfold with the development and finalization of the
	Municipal Infrastructure Investment Framework (MIIF).
Finance Procedure Manual	The FTLM has adopted Finance procedure manual on the 30 May 2024. The
	main purpose is to ensure that all purchases of the organisation must be done in accordance with council's Supply Chain Management Policy.
Indigent Policy	FTLM developed the policy in 2024 and the policy seeks to ensure that the
	subsidy scheme for indigent households forms part of the financial
	management system of Municipality and to ensure that the same procedure is followed for each individual case.
	The FTLM has an Indigent Policy (2024). This policy provides indigent support
	insofar as municipal services to indigent households. Indigent household means a household income of not more than R1, 100 (monthly) irrespective of
	the source of income, plus six dependents living together under the same
	house. If there are income earners in the household who are not dependent on
Banking and Investment Policy	the applicant, their income is included. This policy is aimed at gaining optimal return on investments, without incurring
Barnang and investment i sney	undue risks, during those periods when cash revenues are not needed for
	capital or operational purposes, adopted in 30 May 2024.
Investments policy	Investment policy for FTLM was approved in 2024 May 30 and its purpose is
investments policy	to ensure that investment of surplus funds forms part of the financial
	management procedures of the Fetakgomo Tubatse Local Municipality and to
	ensure that prudent investment procedures are applied consistently.
Budget and Virement Policy	It was adopted by council on the 30 May 2024. The policy aims to set budgeting principles which the municipality should follow in preparing annual budget, in
	implementing and controlling the budget during the financial year, in adjusting
	the budget as directed by the MFMA. The annual budget is the financial
	planning document that involves all operating revenue and expenditure
Cash Shortage Management	decisions. The FTLM adopted Cash Shortage Management Policy on the 30 May 2024.
Policy	The main objectives of the policy is to describe the steps to be taken when
,	there is a cash shortage subsequent to a cashing up procedure at any cash
	collection point of the municipality.
Cash Management and	The CIF for the Fetakgomo Tubatse Local Municipality is developed in
Investment Policy	accordance with the local government: Municipal Finance Management Act (MFMA) Act No: 56 of 2003 and the investment and PPP regulations for the
	MFMA published in Government Gazette 27431 of 2005.
	The FTLM adopted Cash Management and Investment Policy on the 30 May
	2024. The purpose of this policy is to ensure that investment of surplus funds
	forms part of the financial management procedures of the Fetakgomo Tubatse Local Municipality and to ensure that prudent investment procedures are
	applied consistently.

Sector Plan	A brief description and overview
Payroll procedure Manual	The FTLM adopted Payroll procedure manual on the 30 May 2024.
Property Rates By-Law (the by- law is been developed, just has to go for public participation)	Section 6 of the Local Government: Municipal Property Rates Act, 2004 requires a municipality to adopt by-laws to give effect to the implementation of its property rates policy; the by-laws may differentiate between the different categories of properties and different categories of owners of properties liable for the payment of rates.

KPA: 6 GOOD GOVERNANCE AND PUBLIC PARTICIPATION: SECTOR PLANS

Sector Plan	A brief description and overview	STATUS
Ward establishment policy and operation (code of conduct)	The policy was adopted by council on the 14 of Januar SC15/2022, the main objective is to enhance participate government.	•
Public Participation Policy	Still on draft stage	
Communication Strategy Language Policy	the policy is at draft stage waiting to serve council fo comments	r approval waiting for
Customer care	the draft stage	
Draft Protocol Manual	Adopted 2020/21 financial	
Stakeholder Engagement Strategy (SES)	The FTM has adopted the Stakeholder Engagement Stakeholder number C12/12 (2012/13), The primary stater delayed, or unsuccessful implementation of developmentation the Service Delivery and Budget Implementation Plan (SDI of mandate. It is common cause that this problem has recent years and regrettably exacerbates the social proble Development Plan) seeks to address from a systemic decaying infrastructure, slow economic growth, power unemployment and so forth. These problems have wide prejudicial ramifications on the municipal population in ge Loss of community confidence in municipal government at co-operation on activities and conflicts are among other inadequate stakeholder engagement. The SES grapples problem from a systemic point of view.	ment of the problem is all projects as flagged in BIP) and other sources reared its ugly head in ms our IDP (Integrated point of view such as verty, inequality, and despread, far reaching neral and governance. Ind governance, lack of detrimental impacts of
Risk Management Policy	Risk management is recognised as an integral part of responsible management and the Municipality therefore adopts a comprehensive approach to the management of risk. The features of this process are outlined in the Municipality's Risk Management Strategy. It is expected that all Directorates, Sub-directorates, units, operations	Adopted September 2023

Sector Plan	A brief description and overview	STATUS
	and processes will be subject to the Risk Management Strategy. It is the intention that these Directorates, Sub-directorates and Units will work together in a consistent and integrated manner, with the overall objective of reducing risk, as far as reasonably practicable.	
	Effective risk management is imperative to the Municipality to fulfil its mandate, the service delivery expectations of the public and the performance expectations within the institution itself. The realisation of the Municipality's strategic plan depends on the institution being able to take calculated risks in a way that does not jeopardize the direct interests of stakeholders. Sound management of risk will enable the Municipality to anticipate and respond to changes in its service delivery environment, as well as make informed decisions under conditions of uncertainty.	
Anti-corruption and fraud Prevention Plan	Fraud represents a significant potential risk to the Municipality's assets and reputation. The Municipality is committed to protecting its funds and other assets. The Municipality will not tolerate corrupt or fraudulent activities whether internal or external to the organizations, and prosecute any parties involved on fraud activities.	Adopted September 2023
	This Anti-Corruption Strategy and Fraud Prevention have been developed as a result of the expressed commitment of Government to fight corruption. It is also an important contribution to the National Anti-Corruption Strategy of the country and supplements both the Public Service Anti-Corruption Strategy and the Local Government Anti-Corruption Strategy.	
Risk Management Strategy	The risk management strategy outlines a high level plan on how the Municipality will go about implementing its risk management policy. The risk management strategy is informed by the risk management policy.	Adopted September 2023
	The risk management strategy and risk management implementation plan are developed together to ensure connectivity and continuity. Both documents should be approved and reviewed in three years or when need arise.	

Sector Plan	A brief description and overview	STATUS
Fraud Risk Management	Fraud represents a significant potential risk to the Municipality's assets and reputation.	Adopted September 2023
Risk Management Committee Charter	The Risk Management Committee Charter has been established to assist the Accounting Officer to fulfil his / her risk management and control responsibilities in accordance with prescribed legislation and corporate governance principles.	Adopted September 2023
	The primary objective of the Committee is to assist the Accounting Officer in discharging his / her accountability for risk management by reviewing the effectiveness of the institution's risk management systems, practices and procedures, and providing recommendations for improvement.	
Business Continuity Management Policy	The FTLM is fragile to disruptions that tend to hamper service delivery, because such disruptions contain high risks that impact the Institutions' survival. This policy endeavours to raise considerations on possible business disruptions and also to mitigate or prevent all foreseeable disruptions that may impact normal business operations.	Adopted September 2023
	The major goal of the BCM policy is to ensure the Municipality is prepared to carry on, recover from, and resume its main commercial operations should it be affected by a business disruption.	
	This policy aims to take a position on how FTLM maintains business continuity operations.	
Security Policy	A security policy is the essential basis on which an effective and comprehensive security program can be developed. The importance of this critical component of the overall security system, however, is often overlooked. A security policy is the primary way in which management's expectations for security are translated into specific and measurable goals and objectives. It is crucial to take a top down approach based on a well stated policy in order to develop an effective security system.	This policy is adopted by council on the 26th October 2017, Resolution No: OC42/2017 and the policy is currently under review.
	On the contrary, if there isn't a security policy defining and communicating those decisions, then they will made by the individuals designing, installing and maintaining	

Sector Plan	A brief description and overview	STATUS
	security systems. This will result in a disparate and less than optimal security system being implemented.	
	A security policy is a formal statement of the rules through which people are given access to an institution's premises, assets, and technology and information assets. The security policy should define what business and security objectives management desires, but not how these solutions are engineered and implemented.	
Disability Framework for Local Government	Developed by SALGA in partnership with the Departmer approved the Disability Framework for Local Government municipalities among others to: (1) mainstream disaperformance Areas of local government's IDPs, Poparticipation of people with disabilities in governance and (3) develop and implement programmes to empower people (4) heighten the implementation of the Integrated National local government.	t which aim at guiding sability into the Key GDS, (2) ensure the democratic processes, ble with disabilities, and al Disability Strategy in
CUSTOMER CARE FRAMEWORK	Section 95 of the Local Government Municipal Systems requires a Municipality to exercise Customer Care and Malevying of rates and other taxes. And Whereas Section 156(1) of the Constitution of the Ref 1999 conferred powers of the Municipality to administ Municipal Council of Fetakgomo Tubatse Local Municipality Care Framework as set out in this document	epublic of South Africa, er. Now therefore the
Fetakgomo Youth Development Policy Framework	The FTM's Youth Development Policy was approved by Resolution No with the overall aim to improve contact be and the youth and specifically to ensure active involvement municipal enterprise, to improve the quality of life of you developing and implementing a coordinated, multi-sectors integrated approach in designing and executing program that impact on major youth issues and ensuring that you aligned to the municipal service delivery priorities. The possibility programme, skills development programme recreational programme, arts, culture and heritage promotogovernance, social responsibility and youth moral regener	etween the municipality of young people in the bung people in FTLM, al, interdisciplinary and ames and interventions buth service delivery is olicy points out the nine of programme, poverty ne, health promotion, otion programme, good
HIV/AIDS Mainstreaming Strategy for Fetakgomo Tubatse Local Municipality	The FTLM has developed and adopted the HIV/AIDS Main strategy is aimed at increasing awareness on the pandemi It also empowers councillors and employees of Fetakgor with HIV/AIDS matters in service delivery.	c in the municipal area.
Fleet management policy	Fleet management policy was adopted in 2022, 30 June. FTLM fleet operations is to provide appropriate vehicles for	•

Sector Plan	A brief description and overview	STATUS
	department's operations within the municipality to assist the their municipal objectives. The overall objective is to select the different departmental requirements based on technical Operation (TCO) criteria. The policy will ensure the effective management and cost within the municipality and departmental budgets.	ct the best vehicles for all and Total Cost of
Second Edition Integrated Waste management Plan(IWMP be incorporated in the IDP adoption phase) Chapter 3 section 11 4a(ii) of the Waste Act states that each municipality must include the approved IWMP in its IDP as contemplated in Chapter 5 of the Municipal System Act for approval by council	Approved by council on the 04/09/2023 Council Resolution No.SC20/2023 and endorsed by MEC for LEDET on the 02/02/2024.to address all areas of waste management-from waste prevention and minimization (waste avoidance), to its collection, storage, transport, treatment, recovery and final disposal. It will not only address the practicalities of waste management but also the issues of public education and changing concept; as these are vital to a successful management system	The IWMP was endorsed by the MEC for Department of Economic, Environmental and Tourism on the 02/02/2024
Waste Management by-law	Approved by council with Council Resolution OC 127/2022 and gazetted with PNG No. 443 of 2023. To ensure compliance and enforcement of legislative prescripts for waste management to improve and encourage healthy living environments	Gazetted
Noise Control Bylaw	Approved by council with Council Resolution SC99/2021 and gazetted with PNG No. 442 of 2023 To manage and minimize noise nuisance within the jurisdiction of the municipality for the benefit of its citizens	Gazetted
Climate Change & Adaptation Strategy	To assess the effects of climate to municipal communities and environment, current and future developments and come-up with adaptive and mitigation measures in a form of awareness campaigns or projects	Draft
Environmental Management Plan	To preserve and maintain natural vegetation and animals, water sources, soils, air quality etc., within the local setting in order minimize and avoid extinction of natural resources and environmental pollution	Draft
Bioregional/Biodiversity Management Plan	To inform land-use planning and decision-making by a range of sectors whose policies and decisions impact on biodiversity and managed recreational parks, nurseries etc. T	Draft

Sector Plan	A brief description and overview	STATUS
Feasibility Report for establishment of Hazardous Landfill Site	To ensure safe handling, storage and disposal of hazardous material within the municipality	Draft
Feasibility Report for Establishment of Recycling Facilities	To minimize the amount of waste that goes into the landfill sites and to reduce adverse effects of waste on human health and environment. Recycling saves the airspace, makes waste a resource and increases the lifespan of waste disposal facilities.	Draft
Air Quality Management Plan	To encourage reduction of atmospheric emissions deriving from mining activities and other related activities	Draft
Air Quality Management Bylaw	Approved by council on the 27/07/2021 Council Resolution No.OC21/2021 To ensure compliance with air quality legislative prescript in order encourage reduction of atmospheric emissions deriving from mining activities and other related activities	Approved by Council
Feasibility Report for Development of Apel Regional Cemetery	The primary purpose of the cemeteries is the dignified disposition of human remains in accordance with municipal by-laws and other applicable legislations e.g National Heritage Resources Act No 25 of 1999 and National Health Act 61 of 2003	Inception Report
Library management policy	Section 8 of the Municipal System Act, 32 of 2000 highlights that the municipality has all the powers and functions conferred by or assigned to it in terms of the Constitution and these include amongst others for the powers to develop and enforce by-laws.	Draft Library management policy is in place, and to be subjected to public consultation before it could be submitted to Council for adoption
Procedure manual for sport facility	The Draft Procedure manual for sport facility present basic and practical steps to be followed by sport facilities users to ensure uniform and convenient access to sport facilities at local level within the specified time frames	Still at draft phase
Cemetery and Crematoria by- law	Approved by council with Council Resolution No.OC127/2022 The by law provides for the establishment and management of cemeteries and crematoria. It regulates for the handling and disposal of human remains while recognising the right of all individuals to a dignified interment and treatment of their remains with dignity and respect,	Approved by Council

Sector Plan	A brief description and overview	STATUS
Draft Animal Pound By-Law	Fetakgomo Tubatse Draft Animal Pound By-Law establishes guidelines for impounding and caring for stray or lost animals, ensuring their welfare and responsible handling. They also address procedures for notifying owners, recovery of expenses, and penalties for non-compliance.	The Draft Animal Pound By-Law is at community consultation stage.
Draft Indigent and Pauper Burial Policy	The municipality is in terms of the provisions of National Health Act. 61 of 2003 responsible for the removal and burial of the body of a destitute person or any dead body which is unclaimed or which no competent person undertakes to bury the deceased shall devolve upon the local authority. This includes the payment of all costs and services entailed thereby.	Draft policy in place, and to be subjected to public consultation before it could be submitted to Council for adoption
Draft Disaster Relief Policy	Disaster relief (or emergency management) outlines process of responding to a catastrophic situation, providing humanitarian aid to persons and communities who have suffered from some form of disaster. It involves dealing with and avoiding risks and preparing, supporting, and rebuilding households and communities when natural or human-made disasters occur.	The draft was noted by Council for public consultation
Draft Community Facilities' Procedure Manual and Policy	The Draft Community Facilities' Procedure Manual and Policy present basic and practical steps to be followed by community facilities users to ensure uniform and convenient access to community facilities at local level within the specified time frames	Work in progress
Disaster Management Plan	The Disaster Management Act 57 of 2002 state that each organ of state must have a Disaster Management Plan and review and update it regularly. Planning for the disaster leads to organizational preparedness and readiness in anticipation of an emergency or disasters. The aim of the disaster management plan is for the municipality to be practical in implementation of the plan. This document is therefore guided amongst others by Disaster Management Act 57 of 2002, National Disaster Management Framework as well as the Constitution of Republic of South Africa Act 108 of 1996. Each section of this Disaster Management Plan seeks to address the multi-disciplinary, multi-sectoral and coordinated approach to disaster management as stipulated in the Act.	Draft Disaster Management Plan is to be submitted to Council for noting.

Sector Plan	A brief description and overview	STATUS
Sports Arts and Culture Plan	The FTM, through Community Services, has developed Culture Plan. This plan outlines the community services we be undertaken in respect of sports, arts and culture. The sheld annually are derivative of this plan.	ork and key activities to
Traffic Management By-Law	Section 8 of the Municipal System Act, 32 of 2000 highlights that the municipality has all the powers and functions conferred by or assigned to it in terms of the Constitution and these include amongst others for the powers to develop and enforce by-laws. It is further stated that the municipality can apply its discretion when deciding whether to enforce its by-laws and these lead to the need for the municipality to develop such a by-law that will help in giving guidance to the municipality in casting any legal duty on its enforcement. Its is against this backdrop that Fetakgomo Tubatse Local Municipality has drafted a Traffic Management by-law to enable enforcement to a number of developed municipal by-laws. The Fetakgomo Tubatse Local Municipality has developed a number of by-laws such as noise pollution, waste management, air quality, street trading and other by-laws which requires an umbrella by-law to enable law enforcement to take its course in case of infringements.	Traffic Management by-law has been gazetted and its now at enforcement stage
Internal Audit Methodology	The objective of this guide is to establish a standard methodology for conducting internal audit reviews as required in terms of section 165 & 166 of the Municipal Finance Management Act (MFMA), and Treasury Regulations. This methodology is applicable to all audit reviews except those conducted by specialised audit functions. This guide must be used in conjunction with all other relevant policy documents, for example, the Internal Audit Charter and Audit Committee Charter. Although the scope and nature of the system being audited may differ substantially from one Audit to the next, this methodology must be applied to the adequate and effective review of all systems of internal control.	Approved by council 02 August 2023, resolution NO: OC03/2023
Internal Audit Charter	The purpose of the charter is to set out the nature, role, responsibility, status and authority of Internal Auditing within the municipality and to outline the scope of the internal audit. The charter determines the ability and responsibility of the Internal Audit function set by the Audit Committee	Approved by council 02 August 2023, resolution NO: OC03/2023

Sector Plan	A brief description and overview	STATUS
	and explains the roles and scope of the Internal Audit	
	within Fetakgomo Tubatse Local Municipality.	
Audit Committee Charter	Outlines the role and purpose of the Audit Committee	
	within the municipality, which is to assist the Municipal	Approved by council
	Council in fulfilling its oversight responsibilities for the	02 August 2023,
	financial reporting process, the system of internal	resolution NO:
	control, the audit process, and the Municipality's	OC03/2023
	process for monitoring compliance with laws and	
	regulations and the code of conduct.	
	The audit committee operates as a committee of the	
	council. The audit committee performs the	
	responsibilities assigned to it by the MFMA (sections	
	166), and the corporate governance responsibilities	
	delegated to it under its charter by the council.	
	The charter outlines the basis for:	
	 Preparing the audit committee's annual work plan; 	
	 Setting the agenda for meetings; 	
	 Requesting skills and expertise; 	
	Making recommendations to the accounting officer	
	and municipal council;	
	Assessing the audit committee's performance by its	
	members, municipal council, management, Auditor-	
	General and internal auditors; and	
	Contributions and participation at meetings.	
Internal Audit 3years strategic and annual plan		Approved by council
		02 August 2023,
		resolution NO:
1		OC03/2023

OTHER DISTRICT (SDM)'S PLANS COVERING FTM'S DEVELOPMENTAL ISSUES

The table below highlights some of the SDM's plans which have substantive bearing on FTM and consequently FTM did not deem develop own, additional plans as they (SDMá) adequately cater and attend to the needs as identified in the Analysis Phase - the FTM makes use of the following SDM's plans:

SDM's Sector Plan	A brief description and overview
Road Master Plan	The SDM has developed the district wide Road Master Plan which provides basis for engagement to address the road backlogs identified in the previous discussion, Analysis Phase.
Integrated Waste Management Plan	The FTM's refuse removal project has its persuasion in the SDM's Integrated Waste management Plan (IWMP). This means that the SDM's IWMP finds application at FTM. The SDM's IWMP is supplemented by the FTM's IEP as previously shown developed and adopted in 2003.

Air Quality Management Plan	As its function (environmental management / air quality), the SDM's AQMP
(AQMP)	of 2008 gives prominence to air quality issues that are commonplace within
	the FTM in line with s15(2) of the NEMA (National Environmental
	Management Act) as well as Air Quality Act (no.39 of 2004). It presents
	qualitative extent of air pollution rather than quantitative description because
	the main causes of air pollution within FTM are insignificant.
Integrated Transport Plan	Adopted by council in 2021